

Challenges and Results in Using Audit Trail data to Monitor Labour Force Survey Data Quality

Justin Francis and Yves Lafortune Statistics Canada 2016 Methodology Symposium

Outline

- Labour Force Survey & Audit Trail
- Objectives

Results

Labour Force Survey (LFS)

- Monthly household survey (n=56 000)
- Employment, unemployment, related labour information
- Panel survey:
 - 6 panels each in for 6 consecutive months
- Multi-mode collection:
 - In person (CAPI), telephone (CATI) and internet
- Usually 1 person answers for household
 - Proxy responses common (~50%)

Audit Trail

- Detailed paradata on survey collection process with computer-assisted interviewing (CAPI & CATI)
 - Order fields were visited
 - Time stamps and time spent in each field
 - Values entered and edits made


- Very large files with many records for LFS
- Semi-structured in raw form
 - Preliminary work done to convert into structured data



Audit Trail - Cleaning

```
"2012/02/28 8:16:00 PM", "Metafile name:\\SHEBLAI\Blaise\Production\social\CCHS\CCHS\CCHS\CCHSComponent.bmi"
"2012/02/28 8:16:00 PM", "Metafile timestamp:27 janvier, 2013 15:15:14"
"2012/02/28 8:16:00 PM", "WinuserName:klbkbjb"
"2012/02/28 8:16:00 PM", "DictionaryVersionInfo:0.0.0.0"
"2012/02/28 8:16:00 PM", "Enter Field:OC.OC_Q01", "Status:Normal", "Value:"
"2012/02/28 8:16:00 PM", "Leave Field:OC.OC_Q01", "Gause:Next Field", "Status:Normal", "Value:Ottawa Region"
"2012/02/28 8:16:10 PM", "Enter Field:C2.GEN.GEN_Q11B", "Status:Normal", "Value:"
"2012/02/28 8:16:10 PM", "Enter Field:C2.GEN.GEN_Q11B", "Status:Normal", "Value:"
"2012/02/28 8:16:10 PM", "Enter Field:C2.GEN.GEN_Q11B", "Cause:Next Field", "Status:Normal", "Value:819-222-2222"
"2012/02/28 8:16:17 PM", "Enter Field:RVC.RVC_NO2", "Status:Normal", "Value:77"
"2012/02/28 8:16:17 PM", "Action:Help", "Field:RVC.RVC_NO2"
"2012/02/28 8:16:17 PM", "Action:Help", "Field:RVC.RVC_NO2"
"2012/02/28 8:16:19 PM", "Enter Field:RVC.RVC_NO2", "Status:Normal", "Value:44"
"2012/02/28 8:16:19 PM", "Enter Field:RVC.RVC_NO2", "Status:Normal", "Value:44"
"2012/02/28 8:16:19 PM", "Enter Field:RVC.RVC_NO2", "Status:Normal", "Value:"
"2012/02/28 8:16:40 PM", "Enter Field:RVC.RVC_NO2", "Cause:Next Field", "Status:Normal visit, no inconsistencies"
"2012/02/28 8:16:41 PM", "Action:Remark Changed", "Field:RVC.RVC_NO2", "Remark:Normal visit, no inconsistencies"
"2012/02/28 8:16:41 PM", "Enter Field:RVC.RVC_NO2", "Cause:Next Field", "Status:Normal", "Value:"
"2012/02/28 8:16:41 PM", "Enter Field:RVC.RVC_NO2", "Cause:Next Field", "Status:Normal", "Value:"
"2012/02/28 8:16:41 PM", "Enter Field:Household.RS.RS_Q04", "Status:Normal", "Value:"
"2012/02/28 8:16:42 PM", "Action:Error Jump", "Field:Household.RS.RS_Q04"
"2012/02/28 8:16:42 PM", "Action:Error Jump", "Field:Household.RS.RS_Q04"
"2012/02/28 8:16:42 PM", "Action:Error Jump", "Field:Household.RS.RS_Q04"
```

"2012/02/28 8:25:28 PM", "Leave Form:1", "Key:D00001 100"



InstrID	VisitSeq	Mode	Month	Field	Duration	VisitType	Entry	Exit
17	1	CATI	201302	N010	1.73	1		2
17	2	CATI	201302	Q100	5.25	1		2
17	3	CATI	201302	Q101	4.88	1		2
17	4	CATI	201302	Q104	1.39	3		
17	5	CATI	201302	Q101	2.5	2	2	1
17	6	CATI	201302	Q102	4.01	1		2
17	7	CATI	201302	Q110	1.84	1		1
17	8	CATI	201302	Q114A	3.94	1		1
17	9	CATI	201302	Q115A	4.05	1		1
17	10	CATI	201302	Q116A	3.44	1		1
17	11	CATI	201302	Q117A	4.71	1	·	1

Outline

Labour Force Survey & Audit Trail

Objectives

Results

Analysis Objectives

- Exploratory analysis
- Gain insights into LFS collection process

- Define quality measures
- Identify possible quality concerns

Defining Quality Measures

- Edit Rates
 - Do some questions require more edits?
 - Does this depend on collection mode?
- Backtracking
 - Where do interviewers reverse directions for a check?
 - Where do they commonly backtrack to fix a specific field?
 - Indicator of unintuitive question flow, confusion or clarification
- Time to complete questions
 - Do some questions often require much longer to answer?
 - Need for interviewer explanation, probing or harder recall

Outline

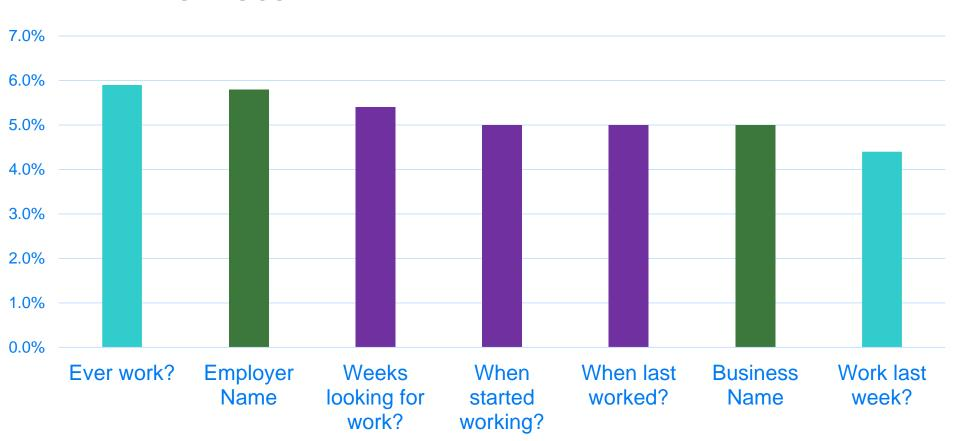
- Labour Force Survey & Audit Trail
- Objectives
- Results
 - Edits
 - Backtracking
 - Blocks with the most backtracking
 - Collection Mode Differences
 - Time Anomalies
 - Where do we lose respondents?





Edits

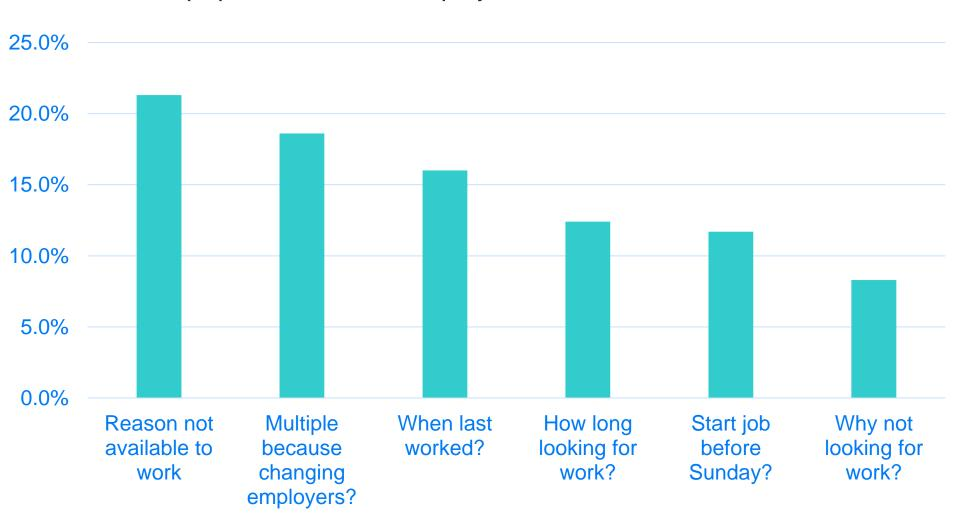
- Text fields (typos)
- Concept of "working"
- Time Recall



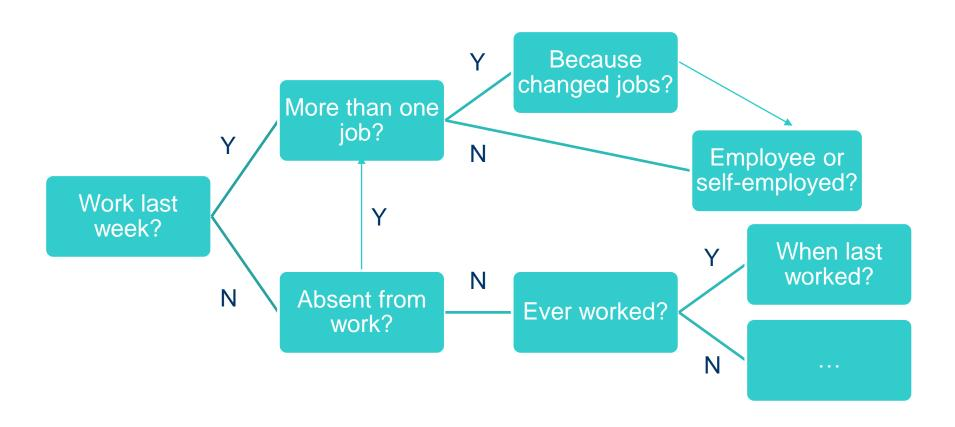


Backtracking

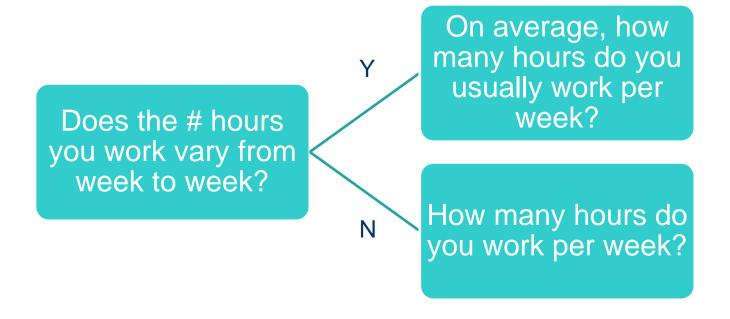
Follow-up questions about employment status



Backtrack changes – Did you work?



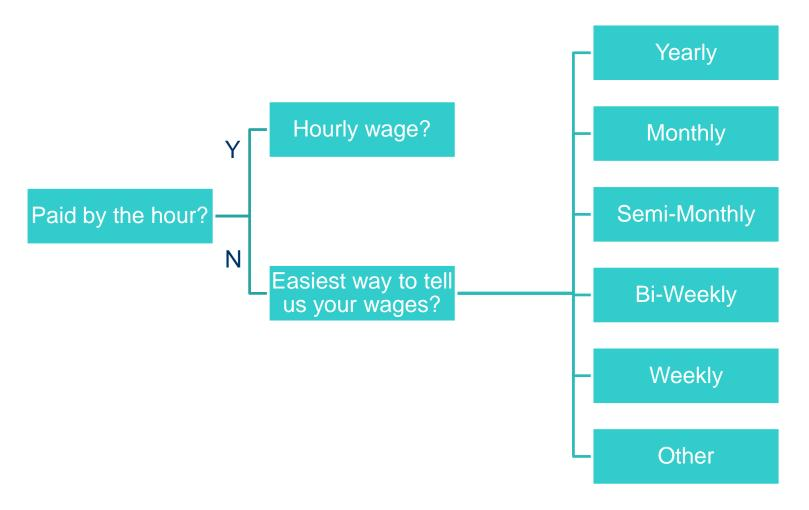
Backtrack changes – Hours Worked







Backtrack changes - Wages



Collection Mode Differences

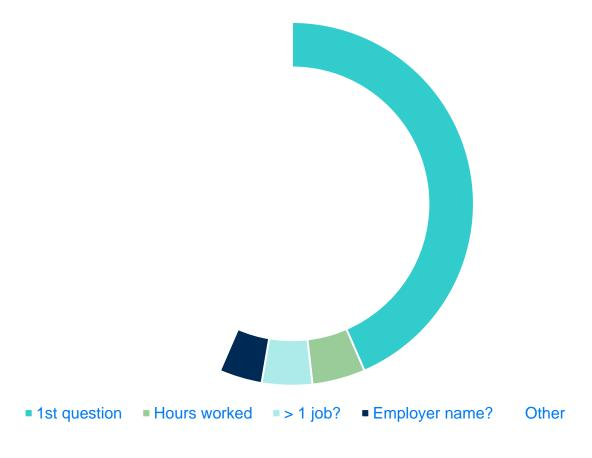
- Chi-square Test for Independence shows more edits and backtracking in CATI than CAPI
 - Proxy
 - Ever worked?
 - Absent from work last week?
 - Text fields (e.g. business/employer name)
- CAPI interviews may be adding value by probing/clarifying

Time Anomalies

- Fields with right-skew and extreme times
- Probing about not working
 - Did you do anything to find work in the last 4 weeks?
 - Could you have worked last week?
- Employment definitions
 - Were you absent from work last week?
 - Are you an employee or self-employed?
- Difficult past recall
 - In what year did you start working?

Where do people drop out?

Last field visited (excluding edits)



Closing Thoughts

- Audit Trail can provide useful insights
- Some probing questions are helping "fix" responses
 - Respondent or interviewer realizes they are on the wrong path and correct it
- Some question flows and wording may be confusing
 - CAPI interviewers may be adding value by clarifying/simplifying
 - Possible quality or burden issues as collection shifts to CATI & CAWI
- More opportunities for LFS analysis
 - Which types of respondents more likely to need edits in CATI than CAPI
 - Anomalous time data as an indicator of skipped questions
- Audit Trail has value for other household surveys

Thank you / Merci!

- Justin Francis, Statistics Canada
 - Justin.Francis@Canada.ca
- Yves Lafortune, Statistics Canada
 - Yves.Lafortune@Canada.ca