June Atlantic Agricultural Survey, 2011

	❸
T and S C C let A S	CONFIDENTIAL when completed this survey is conducted under the authority of the Statistics Act, Revised tatutes of Canada, 1985, c. S-19. Completion of this questionnaire is a regal requirement under the Statistics act. i vous préférez ce questionnaire en rançais veuillez cocher la case
	OFFICE USE ONLY
	005 1
	005 4 005 2
	000 3 004 2
The purpose of this survey is to collect information on livestock and crops. The static	produced from the survey
enable those active in the agricultural sector to observe and assess changes in the in	dustry, measure performance
and keep the agricultural community and general public informed of developments.	The questions in Section C
(Cattle and Calves Supplementary) are sponsored by Agriculture and Agri Food Canad	da, to aid in the analysis of the
cattle sector since BSE.	
Statistics Canada is collecting information concerning the form described on the label.	If the operators of this holding
manage any other farm(s) entirely separate from this parm (i.e., separate accounting to	books are kept), please do not
include any data for the other farm(s) on this questionnairs.	

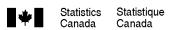
Instructions: When answering the livesuck questions, please include as of June 1, 2011 ...

... all livestock (cc ttle or calves, pigs, and/or sheep or lambs) on your operation regardless of ownership, including livestock pastured, custom fed or fed under contract for others.

... all live tock owned by the operator and held on Crown land, community pastures, and grazing projects.

... Please DO NOT REPORT livestock (cattle or calves, pigs and/or sheep or lambs) which are owned by you but kept on a farm, ranch or feedlot operated by someone else.

5-5100-456.1: 2010-12-13 STC/AGR-460-75124





SECTION A. CROPS SEEDED

1. Did you or do you plan to seed any crops in 2011?

Yes 969	No	969	(Go to Question 3)

2. In the table below, indicate what is or will be your seeded area?

				UC	M
	Crop	Code	Seeded area	ac	þ
a)	Barley	209		1	3
b)	Corn for Grain (include seed corn and exclude sweet corn)	216	_ (1	2
c)	Fodder Corn	217	405	1	2
d)	Mixed Grains (two or more grains sown together)	213		1	2
e)	Oats	208		1	2
f)	Potatoes	218		1	2
g)	Soybeans	228		1	2
h)	Spring Wheat	203		1	2
i)	Other Crops (list in con. nents)	225		1	2

(Go to Question 3)

SECTION A. CROPS SEEDED - continued

3. Did you seed any Winter Wheat in the fall of 2010?



4. What area of Winter Wheat did you seed in the fall of 2010?

0	Crop Code Seeded area		UOM	
Crop		Seeded area	ac	ha
Winter Wheat	106		1	2

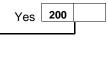
(Co to Question 5)

5. What area is remaining to be harvested?

Сгор	Code	Seeded area UC 1 ha	
Winter Wheat	206	1 2	

(Go to Question 6)

6. Will you have Tame Hay in 2011?



No 200 (Go to Question 8

7. What will be your total area of Take Hay?

Crop Code Total area		Total area	UC	DM
Clop	Code	Total alea	ac	ha
Tame Hay	291		1	2

(Go to Question 8)

SECTION A. CROPS SEEDED - concluded

8. What is your total area of Land for pasture or grazing and Other land in 2011?

	Land Use	Code	Total area	UC	OM
				ac	ha
a)	Land for pasture or grazing (Note: If a field is used the same year for harvesting hay as pasture, count it only once as a hay field.)	223		1	2
b)	Other land	241		1	2
c)	Total farm area operated	201	(O)	1	2

(Go to Section B)

SE	CTION B. CATTLE AND/OR CALVES		
1.	On June 1, 2011 do you expect to have any cattle or calves on this operation? Include grazing projects, community pastures or Crown land.		
	Yes 400 No 400 (Go to Section D)		
		4	(
2.	Are cattle or calves kept on this operation for someone else? (If yes include them as part of in	vento:	
	Yes 430 No 430		Y
		7	Total Number
3.	How many of the following do you expect to have on this operation on June 1, 2011 ?		
	i) Bulls, 1 year and over	403	
	ii) Dairy cows	404	
	iii) Poof cours	405	
	iii) Beef cows		
	iv) Calves, under 1 year	409	
	a) for Dairy rc_lacement heifers (1 year and ever)	406	
	v) Heifers, 1 year and over \ b) for Bee, replacement heifers (1 yea and over)	407	
	c) for Slaughter or Feeder heifers (1 year and over)	402	
	vi) Steers, 1 year and over	408	
4.	What will be the total cattural dor calves inventory on June 1, 2011 on this operation?	410	
			QUESTIONS ON PRODUCTION
5.	On this operation, how many calves do you expect to be born alive between January 1 and June 30, 2011?	421	
6.	On this operation, how many cows and heifers do you expect to calve between July 1 and December 31, 2011?	424	

At June 1, 2011

CATTLE AND CALVES SUPPLEMENTARY

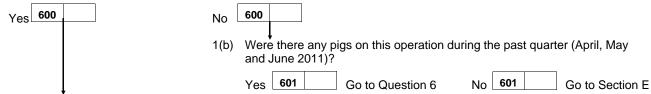
1.	Of the dairy cows reported (box 404, page 5), how many are more than 12 years of age? (i.e. cows born before 1999)	465	
2.	Of the beef cows reported (box 405, page 5), how many are more than 12 years of age? (i.e. cows born before 1999)	475	
			1
3.	Of the feeder heifers reported (box 402, page 5), how many are in the following three weight categories;		>
	a) More than (or equal to) 1100 lbs (500 kg)	7	
	b) Between 900 lbs and 1100 lbs (409-500 kg)	479	
	c) Between 700 lbs and 900 lbs (318-409 kg)	481	
4.	Of the steers (1 year and over) reported (box 408, page 5), how rear v are profite following three weight categories;		
	a) More than (or equal to) 1250 lbs (568 kg)	483	
	b) Between 1000 lbs and 1250 lbs (455-568 kg)	485	
	c) Between 800 lbs and 1000 lbs (363-455 kg)	487	
_			
5.	Of those feeder heifers (box 402, page 5) and/or steers (1 year and over) (box 408, page 5) reported as of June 1, how many are being fed a finishing ration (mostly grain)?	489	
6.	Of those feeder heifers (L vx -'02, page 5) and/or steers (1 year and over)	404	

SECTION C.

SECTION D. **PIGS**

INVENTORY

1(a) On June 1, 2011 do you expect to have any pigs on this operation?



2.	How many of the following do you expect to have on this operation on June 1, 2011 ?	Total Number
۷.	now many or the following do you expect to have on this operation on June 1, 2011 ?	
	i) Sows and gilts kept for breeding	506
	,	
	ii) Boars kept for breeding	€05
	.,	
	iii) Suckling pigs	621
	m, cooming pigo	
	iv) Weanling, nursery, or starter pigs	622
	Trocking, rateory, or earler pige minimum.	
	v) Market pigs, 50 pounds and over (23 kg and over)	653
	Ty marrier pige, do pour de arre et a reg arre et et a	
3	What will be the total pig inventory on June 1, 2011 on this operation.	610
J.	What will be the total pig inventory on June 1, 2011 on this operation	

4	Of the sows and gilts for breeding reported in question 2 box 406, what percent would have farrowed			
4.	Of the sows and gifts for breeding reported in question. But the sows and gifts for breeding reported in question.			٠,
	at least once?	654		%

Of the market pigs reported in question 2, bc x 653, what number or percent are in the following three categories? Please report as a number or 1/6

rumbe. or %		Number	%	l
	626			
4 to 81 kg)	625			
, c + 1.g)	624			

between 120 to 179 pound's (54 to 81 kg)

over 179 pounds (81 kg)

under 120 pounds (5.1 kg)? (Exclude weanling, in usery, or starter pigs)

SE	ECTION D. PIGS	- continued							
FAI	RROWINGS								
6.		April, May and June 2011) h			634	Quarterly	Г	Monthly	
	30w3 and bred gitts faire	s and bred gills ranowed?		Bi-Weekly		Weekly			
7.	Compared with the last of	quarter, what is the expecte	ed percent	t change to	o farrowings i	n:			
		d September 2011?	·	%	☐ Increas		se [☐ No change	
	ii) October, Noven	nber and December 2011?	639	%	☐ Increas	e Decreas	se [☐ No change	
8.		pigs were born per litter dur 11)?						635	
9.	Of the pigs born last gua	arter, what percentage died	or were d	lestroved h	nefore weamin	nd3		636	%
0.	Of the pige bern last que	intor, what percentage aloa	or word a	looti oyou i	SOIOIO WOO III	· · · · · · · · · · · · · · · · · · ·	•		+
SH	IPMENTS								
10.		2011, how many market pig acility?			have			655	
	ompped to a sladginer.	20m, j				If	none, g	 jo to questi	on 12
11.	Of those market pigs sh	nipped to slaughter, what nu	ımkar or i	pe cent wi	II be shipped	to a facility in:			
	Please report as a nur					·		Number	%
	i) the United State	es					656		
	ii) another provinc	e					657		
	iii) within province						658		
		2							
12.		20 1, now many weanling, feeding purposes?	-	-	-			659	,
	to another operation.	resumg purposes:						e, go to Se	ction E
13.		ery, or starter pigs shipped ed to another operation in:	for feedir	ng purpose	es, what numl	oer			
	Please report as a nur	•					670	Number	%
	i) the United State	es					671		
	ii) another provinc	e					672		
	iii) within province						UIZ		

SE	CTION E. SHEEP AND/OR LAMBS		
1(a	On June 1, 2011 do you expect to have any sheep or lambs on this operation? Include grazing projects, community pastures or Crown land. Yes 800 No 800 1(b) Were there any sheep or lambs kept on this and May 31, 2011?	is operation	between January 1
	Yes 820 (Answer Questions 5, 6 and 7) No 8	820	(Go to Section F)
2.	Are sheep or lambs kept on this operation for someone else? (If yes include them as part of in Yes 830 No 830		Total Number
3.	How many of the following do you expect to have on this operation on June 1, 2011 ? i) Rams, 1 year and over	801	
	ii) Ewes	802	
	iii) Replacement lambs iv) Market lambs	804	
4.	What will be the total sheep and lambs inventory on June 1, 2011 on this operation?		UESTIONS ON PRODUCTION
5.	On this operation, he v many lambs do you expect to be born between January 1 and June 30, 2011?	808	
6.	How many sheep and lambs died or will die, including those killed by disease or predators, between January 1 and June 30, 2011?	807	
7.	On this operation, how many lambs do you expect to be born between July 1 and December 31, 2011?	809	

SECTION F. GENERAL INFORMATION

Confidentiality

Your answers are confidential.

Statistics Canada is prohibited by law from releasing any information it collects which could identify any person, business, or organization, unless consent has been given by the respondent or as permitted by the *Statistics Act*. The confidentiality provisions of the *Statistics Act* are not affected by either the *Access to Information Act* or any other legislation. Therefore, for example, the Canada Revenue Agency cannot access identifiable survey records from Statistics Canada.

Information from this survey will be used for statistical purposes only and will be published in aggregate form only.

Record linkages

To enhance the data from this survey, Statistics Canada may combine it with information from other surveys or from administrative sources.

Data-sharing agreements

To avoid duplication of enquiry, Statistics Canada has entered into data-sharing agreements with provincial statistical agencies, which must keep the data confidential and use them only for statistical purposes. Statistics Canada will only share data from this survey with those organizations that have demonstrated a requirement to use the data.

Section 11 of the *Statistics Act* provides for the sharing of information with provincial statistical agencies that meet certain conditions. These agencies must have the legislative authority to collect the same information, on a mandatory basis, and the legislation must provide substantially the same provisions for confidentiality and penalties for disclosure of confidential information as the *Statistics Act*. Because these agencies have the legal authority to compel businesses to provide the same information, consent is not requested and arm operations may not object to the sharing of their data.

For this survey, there are **Section 11** agreements with the provincial statistical agencies of Newfoundland and Labrador, Nova Scotia and New Brunswick.

The shared data will be limited to information partaining to farm operations located within the jurisdiction of the respective province.

Section 12 of the *Statistics Act* provides for the sharing of information with federal and provincial government organizations. Under Section 12, you may refuse to share your information with any of these organizations by writing a letter of objection to the Chief Statisticial at the address below. Please specify the name of the survey and the organizations with which you do not want to share your data.

Statistics Canada
Chief Statistician
R. H. Coats Building, Zour Floor, Section A
100 Tunney's Pasture Driveway
Ottawa, Ontarix K1A 0T6

For this survey, there are **Section 12** agreements with the Prince Edward Island statistical agency and the New Brunswick Agriculture and Aquaculture department.

For agreements with provincial government organizations, the shared data will be limited to information pertaining to farm operations located within the jurisdiction of the respective province.

COMMENTS:			