Longitudinal and International Study of Adults, 2014 Way, 2016



Statistics Statistique Canada Canada

Canada

MERMATION

Table of Contents

Current Education (EDCE) 5 School Attendance During the Reference Period (EDSA) 8 Degree Completed During the Reference Period (EDDC) 11 Information on Degree Completed (EDDI) 12 Expectations about education (EDEX) 17 Sources of Funding for Poisecondry Education (EDFS) 18 Labour Marker Activities Minimal (LMAW) 21 Labour Marker Activities Minimal (LMAW) 22 Labour Marker Activities Minimal (LMAW) 22 Job Search - Not working (LSUS) 26 Unemployed and Discourged Workers (LSUP) 28 Labour Force Status Vector (LDV1) 29 Labour Force Status Vector Sub-Block (LDV2) 33 Labour Force Status Vector Sub-Block (LDV2) 33 Labour Force Status Vector Sub-Block (LDV2) 34 Labour Force Status Vector Sub-Block (LDV2) 35 Labour Force Status Vector Sub-Block (LDV2) 34 Do Introduction (LMMI) 42 Act Inder Introduction (LMCW) 44 Overtime and hours without pay per week (LMCD) 47 Job Characteristics - Self-Employed (LMCC) 58 Jo	Questionnaire excluding question flow	
Degree Completed Uning the Reference Period (EDDC) 11 Information on Degree Completed (EDD) 12 Expectations about education (EDEX) 17 Sources of Funding for Postsecondary Education (EDFS) 18 Labour Market Activities minimal (LMAM) 21 Labour Force Status (LMA2) 22 Labour Force (LMNL) 24 Job Search - Not working (LSUS) 26 Labour Force Status Vector (LDV1) 28 Labour Force Status Vector (LDV1) 28 Labour Force Status Vector (LDV1) 28 Labour Force Status Vector (LDV1) 32 Labour Force Status Vector (LMU) 39 Main Job Introduction (LMUI) 43 Characteristics of Work - General (LMCW) 44 Overtime and hours without pay per week (LMCI) 44 Job Characteristics - Self-Employed (LMEC) 48 Job Characteristics - Self-Employed (LMCC) 48 Job Characteristics - Self-Employed (LMCI) 55 Amount of Job Rexibility (LMF) 56 Job Educational Requirements (LMEE) 58 Self-Employeer Ary (LMSP) 77 <t< td=""><td></td><td></td></t<>		
Information on Degree Completed (EDD) 12 Spectations obout education (EDEX) 17 Sources of Funding for Postsecondary Education (EDFS) 18 Labour Market Activities Minimal (IMAM) 21 Job Search - Not working (LSUS) 22 Not in Labour Force (IMARL) 24 Job Search - Not working (LSUS) 26 Labour Force Status Vector Sub-Block (LDV2) 33 Labour Force Status Vector Sub-Block (LDV2) 34 Labour Force Status Vector Sub-Block (LDV2) 34 Labour Force Status Vector Sub-Block (LDV2) 34 Labour Force Status Vector Sub-Block (LMV1) 44 Overtime and hours without pay per week (LMO1) 47 Job Characteristics - Employeed (LMSC) 38 Last Job - Not Currentily Working (LML1) 55 Amount of Job Fixibility (LWF) 58 Self-caseesiment of skills increase (LMSI) 60 Sincurved Job-Related Training (LWRR) 76 Employeed Pay (LMSP) 76		
Expectations about education (EDEX). 17 Sources of Funding for Postecondary Education (EDFS). 18 Labour Market Activities Minimal (LMAM) 21 Labour Force Status (LMA2) 22 Voit in Labour Force (LMNL) 24 Job Search - Not working (LSUS) 26 Unemployed and Discouraged Workers (LSUP) 28 Labour Force Status Vector (LDV1) 32 Labour Force Status Vector Sub-Block (LDV2) 33 Labour Force Status Vector Sub-Block (LDV2) 33 Labour Force Status Vector Sub-Block (LDV2) 33 Labour Force Status Vector Sub-Block (LMCV) 42 Acti Job - Introduction (LMUI) 43 Characteristics of Work - General (LMCW) 44 Overtime and hours without pay per week (LMOT) 47 Job Characteristics - Self-Employed (LMSC) 53 Last Job - Not Currently Working (LMLJ) 55 Armount of Job Rekability (LMJP) 56 Job Educational Requirements (LMEE) 60 Structured Job-Rekability (LMSP) 74 Extra Pay in the Last 12 Months (LMEE) 76 Entipoloyee Pay (LMEP)		
Sources of Funding for Postsecondary Education (EDFS). 18 Labour Market Activities Minimal (LMAM) 21 Labour Force Status (IMA2) 22 Not in Labour Force (LMNL) 24 Job Search - Not working (LSUS) 26 Unemployed and Discouraged Workers (LSUP) 28 Labour Force Status Vector Sub-Block (LDV2) 33 Labour Force Status Vector Sub-Block (LDV2) 33 Last Interview's Job - Update (LMLU) 42 Main Job Introduction (LMMI) 42 Last Job - Introduction (LMMI) 42 Job Characteristics of Wark - General (LMCW) 44 Overtime and hours without pay per week (LMOT) 47 Job Characteristics - Self-Employed (LMSC) 53 Last Job - Not Currently Working (LMLJ) 55 Amount of Job Flexibility (LMJF) 56 Job Educational Requirements (KMS) 60 Stif-Lassesment of skills increase (LMSI) 60 Still Sued at Work (KSSW) 79 Gelf-Cassestreament of skills increase (LMSI) 68 Still Sued at Work (KSSW) 79 General Skills used at Work (KSSW) 79 </td <td></td> <td></td>		
Labour Market Activities Minimal (LMAM)		
Labour Force Status (LMA2) 22 Not in Labour Force (LMNL) 24 Job Search - Not working (LSUS) 26 Labour Force Status Vector Sub-Block (LDV2) 28 Labour Force Status Vector Sub-Block (LDV2) 33 Last Interview's Job - Update (LMLU) 39 Main Job Introduction (LMMI) 42 Last Job - Introduction (LMMI) 43 Characteristics of Work - General (LMCW) 44 Overtime and hours without pay per week (LMOT) 47 Job Characteristics - Self-Employee (LMCC) 48 Jab Characteristics - Self-Employee (LMCC) 48 Jab Characteristics - Self-Employee (LMSC) 53 Last Job - Not Currently Working (LMJ) 55 Amount of Job Revisiting (LMJF) 56 Self-assesment of skills increase (LMSI) 60 Structured Job-Related Training (LMEF) 58 Self Employeed Pay (LMSP) 77 General Skills used at Work (SKSW) 79 Job Search - Employeed (LSES) 86 Job Search - Employeed (LSES) 86 Job Search - Employeed (LSES) 76 J		
Not in Labour Force (LMNL) 24 Job Search - Not working (LSUS) 26 Unemployed and Discouraged Workers (LSUP) 28 Labour Force Status Vector Sub-Block (LDV2) 33 Labour Force Status Vector Sub-Block (LDV2) 33 Last Interview's Job - Update (LMLU) 39 Main Job Introduction (LMU) 42 Lost Job - Introduction (LMUL) 43 Characteristics of Work - General (LMCW) 44 Overtime and hours without pay per week (LMOT) 47 Job Characteristics - Employee (LMSC) 48 Job Characteristics - Self-Employee (LMSC) 53 Last Job - Not Currently Working (LMLI) 55 Amount of Job Rekited Training (LME) 58 Self-assessment of skills increase (LMS) 60 Structured Job-Rekited Training (LMTE) 64 Self Employed Pay (LMEP) 76 Employee Pay (LMEP) 76 Characteristics - Employee (LSS) 64 Job Search - Employeed (LSES) 64 Job Prospects - Employeed (LSES) 79 Job Search - Employeed (LSES) 79 Job Searc		
Job Search - Not working (LSUS) 26 Unemployed and Discouraged Workers (LSUP) 28 Labour Force Status Vector (LDV1) 32 Labour Force Status Vector Sub-Block (LDV2) 33 Last Interview's Job - Undate (LMU) 39 Main Job Introduction (LMU) 42 Last Job - Infroduction (LMU) 43 Oracreteristics of Work - General (LMCW) 44 Overtime and hours without pay per week (LMOT) 47 Job Characteristics - Self-Employed (LMSC) 48 Job Characteristics - Self-Employed (LMSC) 53 Last Job - Not Currently Working (LML) 55 Job Educational Requirements (LME) 58 Self-assessment of skills increase (LMSI) 60 Structured Job-Related Training (LMTR) 63 Employee Pay (LMSP) 74 Extra Pay in the Last 12 Months (LME) 64 Self Employeed (LSE) 76 Job Payoed Clust) 77 Job Payoed Pay (LMSP) 77 Search - Employeed (LSE) 79 Job Search - Employeed (LMEP) 76 General Skills used at Work (SKSW)	Labour Force Status (LMA2)	
Unemployed and Discouraged Workers (LSUP) 28 Labour Force Status Vector (LDV1) 32 Lats Interview's Job - Update (LMLU) 33 Lats Interview's Job - Update (LMCW) 42 Last Job - Introduction (LMLI) 43 Characteristics of Work - General (LMCW) 44 Overline and hours without pay per week (LMCT) 47 Job Characteristics - Employee (LMEC) 48 Job Characteristics - Employee (LMCC) 48 Job Characteristics - Self-Employee (LMSC) 53 Last Job - Not Currently Working (LMLJ) 55 Job Educational Requirements (LMJE) 58 Self-assessment of skills increase (LMSI) 58 Structured Job-Related Training (LMLF) 53 Self Employeed Pay (LMSP) 76 Employee Pay (LMSP) 76 Employeed Pay (LMSP) 77 Self Employeed IVAK (SSW) 79 Job Prospect - Employeed (LSE) 86 Job Prospect - Employeed (LSE) 86 Job Prospect - Employeed (LSE) 80 Job Search - Employeed (LSE) 80 Job Prospect - Employeed (LSE) 80 Job Prospect - Employeed (LS		
Labour Force Status Vector (LDV1) 32 Labour Force Status Vector Sub-Block (LDV2) 33 Lats Interview's Job - Update (LMLU) 39 Main Job Introduction (LMMI) 42 Last Job - Introduction (LMUI) 43 Characteristics of Work - General (LMCW) 43 Deterristics - Employee (LMCC) 44 Job Characteristics - Self-Employed (LMSC) 43 Jab Characteristics - Self-Employed (LMSC) 53 Last Job - Into Currently Working (LMLJ) 55 Job Characteristics - Self-Employed (LMSC) 53 Jab Educational Requirements (LMJE) 56 Jab Educational Requirements (LMJE) 56 Jab Educational Requirements (LMJE) 60 Structured Job-Related Training (LMIR) 63 Employee Pay (LMSP) 74 Extra Pay in the Last 12 Months (LMEE) 74 Extra Pay in the Last 12 Months (LMEE) 76 Jab Prospects - Employee (LSES) 79 Jab Search	JOD Search - Not Working (LSUS)	
Labour Force Status Vector Sub-Block (LDV2)		
Last Interview's Job - Update (LMLU) 39 Main Job Introduction (LMI) 42 Last Job - Introduction (LMU) 43 Characteristics of Work - General (LMCW) 44 Overtime and hours without pay per week (LMOT) 47 Job Characteristics - Self-Employed (LMSC) 53 Last Job - Not Currently Working (LMLJ) 55 Amount of Job Flexibility (LMJF) 56 Job Educational Requirements (LMJE) 58 Self-assessment of skills increase (LMSI) 60 Structured Job-Related Training (LMTR) 63 Enterployed Pay (LMSP) 74 Extra Pay in the Last 12 Months (LMEE) 74 Extra Pay in the Last 12 Months (LMEE) 76 Employed Pay (LMSP) 77 Job Search - Employed (LSES) 86 Job Prospects - Employed (LSEP) 70 Job Prospects - Employed (LSEP) 90 Planned Retirement Age (REFA) 92 Planned Retirement Age (REFA) 98 Valuation of Retirement (REFEW) 98 Evaluation of Retirement (REFEW) 98 Evaluation of Retirement (REFEW) 98 Secona Componating (FIDP)	Labour Force Status Vector (LDVI)	32
Last Job - Introduction (LMLI) 43 Characteristics of Work - General (LMCW) 44 Overline and hours without pay per week (LMOT) 47 Job Characteristics - Employee (LMEC) 48 Job Characteristics - Self-Employed (LMSC) 53 Last Job - Not Currently Working (LMLJ) 55 Amount of Job Flexibility (LMJF) 56 Job Educational Requirements (LMJE) 58 Self-assessment of skills increase (LMSI) 60 Structured Job-Related Training (LMIR) 63 Employee Pay (LMEP) 68 Self Employed Pay (LMSP) 68 Self Employed Pay (LMSP) 74 Extra Pay in the Last 12 Months (LMEE) 76 Employee or Union Sponsored Pension Plan (MPP) 77 General Skills used at Work (SKSW) 79 Job Search - Employed (LSEF) 86 Factors Affecting the Timp of Referement (REFT) 86 Factors Affecting Work Affer Referement (REFT) 94 Factors Affecting Work Affer Referement (REFT) 98 Factors Affecting Work Affer Referement (REFT) 96 Factors Affecting Work Affer Referement (REFT) 96 Factors Affecting Work Af	Labour Force Status Vector Sub-Block (LDV2)	33
Last Job - Introduction (LMLI) 43 Characteristics of Work - General (LMCW) 44 Overline and hours without pay per week (LMOT) 47 Job Characteristics - Employee (LMEC) 48 Job Characteristics - Self-Employed (LMSC) 53 Last Job - Not Currently Working (LMLJ) 55 Amount of Job Flexibility (LMJF) 56 Job Educational Requirements (LMJE) 58 Self-assessment of skills increase (LMSI) 60 Structured Job-Related Training (LMIR) 63 Employee Pay (LMEP) 68 Self Employed Pay (LMSP) 68 Self Employed Pay (LMSP) 74 Extra Pay in the Last 12 Months (LMEE) 76 Employee or Union Sponsored Pension Plan (MPP) 77 General Skills used at Work (SKSW) 79 Job Search - Employed (LSEF) 86 Factors Affecting the Timp of Referement (REFT) 86 Factors Affecting Work Affer Referement (REFT) 94 Factors Affecting Work Affer Referement (REFT) 98 Factors Affecting Work Affer Referement (REFT) 96 Factors Affecting Work Affer Referement (REFT) 96 Factors Affecting Work Af	Last Interview's Job - Update (LMLU)	39
Characteristics of Work - General (LMCW) 44 Overtime and hours without pay per week (LMOT) 47 Job Characteristics - Employee (LMEC) 48 Job Characteristics - Self-Employed (LMSC) 53 Last Job - Not Currently Working (LMLJ) 55 Amount of Job Flexibility (LMJF) 56 Job Educational Requirements (LMJE) 58 Self-assessment of skills increase (LMSI) 60 Structured Job-Related Training (LMTR) 63 Self Employee Pay (LMEP) 74 Extra Pay in the Last 12 Months (LMEE) 76 Employee roy (LMSP) 77 General Skills used at Work (SSW) 79 Job Search - Employed (LSEP) 86 Job Prospects - Employed (LSEP) 90 Classification of Retirement (RECH) 92 Planned Retirement (RECH) 92 Planned Retirement (RECH) 94 Factors Affecting the Timing of Retirement (REFT) 96 Current manage (FHM2) 101 Defamility (REL) 103 Family of Retirement (REFT) 96 Scott Stretiment (REFW) 98 Evaluotion of Retirement Standard of Living (RESL)	Main Job Introduction (LMMI)	42
Overtime and hours without pay per week (LMOT) 47 Job Characteristics - Employee (LMEC) 48 Job Characteristics - Self-Employed (LMSC) 53 Lost Job - Not Currently Working (LMLJ) 55 Amount of Job Flexibility (LMJF) 56 Job Characteristics - Self-Employed (LMSC) 58 Self-assessment of skills increase (LMSI) 60 Structured Job-Related Training (LMTR) 63 Employee Pay (LMEP) 68 Self-assessment of skills increase (LMSI) 64 Self Employed Pay (LMSP) 74 Extra Pay in the Last 12 Months (LMEE) 74 Employee or Union Sponsored Pension Plan (LMPP) 77 General Skills used at Work (SKSW) 79 Job Search - Employed (LSES) 86 Job Prospects - Employed (LSEP) 90 Classification of Retirement Age (REPA) 94 Factors Affecting Work After Retirement (REFW) 94 Factors Affecting Work After Retirement (REFW) 96 Foctors Affecting Work After Retirement (REFW) 101 Deferred Pension Plan (FINP) 103 Family Origins (FIDP) 1	Last Job - Infroduction (LMLI)	43
Job Characteristics - Self-Employed (LMEC) 48 Job Characteristics - Self-Employed (LMSC) 53 Last Job - Not Currently Working (LMLJ) 55 Amount of Job Flexibility (LMJF) 56 Job Educational Requirements (LMJE) 58 Self-assessment of skills increase (LMSI) 60 Structured Job-Related Training (LMTR) 63 Self Employed Pay (LMEP) 74 Extra Pay in the Last 12 Months (LMEE) 76 Employer of union Sponsored Pension Plan (LMPP) 77 General Skills used at Work (SKSW) 79 Job Search - Employed (LSEP) 90 Classification of Retirement (REFH) 92 Planned Retirement Age (REPA) 92 Planned Retirement Age (REPA) 98 Evaluation of Retirement (REFH) 98 Evaluation of Retirement Retirement (REFU) 98 Evaluation of Retirement Standard of Living (RESL) 100 Peranon-In-Pay (FIRP) 101 Deferred Pension Plans (FINDP) 103 Factors Affecting Work After Retirement (REFU) 98 Evaluation of Retirement Retirement (REFU) 103 Factors Affecting Work After Retirement (REFU) <td>Characteristics of Work - General (LMCW)</td> <td> 44</td>	Characteristics of Work - General (LMCW)	44
Last Job - Not Currently Working (LMLJ) 55 Amount of Job Flexibility (LMJF) 56 Job Educational Requirements (LMJE) 58 Self-assessment of skills increase (LMSI) 60 Structured Job-Related Training (LMTR) 63 Employee Pay (LMEP) 63 Self Employed Pay (LMSP) 74 Extra Pay in the Last 12 Months (LMEE) 76 Employeer or Union Sponsored Pension Plan (LMPP) 77 General Skills used at Work (SKSW) 79 Job Search - Employed (LSEP) 86 Job Prospects - Employed (LSEP) 90 Classification of Retirement (RECR) 92 Planned Retirement Age (REPA) 94 Factors Affecting Work Affer Retirement (REFT) 94 Factors Affecting Work Affer Retirement (REFT) 98 Evaluation of Retirement Standard of Living (RESL) 100 Pension-In-Pay (FIRP) 103 First marriage (FHM2) 121 Third marriage (FHM3) 121 Third marriage (FHM3) 121 Third marriage (FHM3) 133 Second marriage (FHM3) 143 Update on Parental History (FCUH)	Overfilme and hours without pay per week (LMOI)	4/
Last Job - Not Currently Working (LMLJ) 55 Amount of Job Flexibility (LMJF) 56 Job Educational Requirements (LMJE) 58 Self-assessment of skills increase (LMSI) 60 Structured Job-Related Training (LMTR) 63 Employee Pay (LMEP) 63 Self Employed Pay (LMSP) 74 Extra Pay in the Last 12 Months (LMEE) 74 Employeer or Union Sponsored Pension Plan (LMPP) 77 General Skills used at Work (SKSW) 79 Job Search - Employed (LSEP) 86 Job Prospects - Employed (LSEP) 90 Classification of Retirement (RECR) 92 Planned Retirement Age (REPA) 94 Factors Affecting Work Affer Retirement (REFT) 96 Factors Affecting Work Affer Retirement (REFT) 96 Perior Dension Plans (FIDP) 101 Deferred Pension Plans (FIDP) 103 Family Origins (FOLA) 105 Current marriage (FHM3) 115 Second common-law union (FHC0) 134 Prior Marriage (FHM3) 135 Second common-law union (FHC1) 134 Second common-law union (FHC2) <td< td=""><td>Job Characteristics - Employee (LMEC)</td><td> 48</td></td<>	Job Characteristics - Employee (LMEC)	48
Job Educational Requirements [LMJE]	Job Characteristics - Self-Employea (LMSC)	53
Job Educational Requirements [LMJE]	Last Job - Not Currently Working (LMLJ)	55
Self-assessment of skills increase (LMSI) 60 Structured Job-Related Training (LMTR) 63 Employee Pay (LMSP) 68 Self Employed Pay (LMSP) 74 Extra Pay in the Last 12 Months (LMEE) 76 Employee or Union Sponsored Pension Plan (LMPP) 77 General Skills used at Work (SKSW) 79 Job Search - Employed (LSES) 86 Job Prospects - Employed (LSEP) 90 Classification of Retirement (RECR) 92 Planned Retirement Age (REFA) 94 Factors Affecting Work Affec Retirement (REFT) 96 Factors Affecting Work Affec Retirement (REFV) 98 Evaluation of Retirement Standard of Living (RESL) 100 Pension Plans (FIDP) 101 Deferred Pension Plans (FIDP) 103 Family Origins (FOLA) 105 Current martiage (FHM0) 105 First common-law union (FHC0) 134 First common-law union (FHC2) 140 Third martiage (FHM3) 121 Mird common-law union (FHC2) 144 Parental Trajectory (FCPT) 144	Amount of Job Flexibility (LMJF)	56
Structured Job-Related Training (LMTR) 63 Employee Pay (LMSP) 68 Self Employed Pay (LMSP) 74 Extra Pay in the Last 12 Months (LMEE) 76 Employer or Union Sponsored Pension Plan (LMPP) 77 General Skills used at Work (SKSW) 79 Job Search - Employed (LSES) 86 Job Prospects - Employed (LSEP) 90 Classification of Retirement (RECR) 92 Planned Retirement Age (REPA) 94 Factors Affecting the Timing of Retirement (REFT) 96 Factors Affecting Work After Retirement (REFW) 98 Evaluation of Retirement Standard of Living (RESL) 100 Pension-In-Pay (FIRP) 101 Deferred Pension Plans (FIDP) 103 Family Origins (FOLA) 105 Current marriage (FHM0) 105 Gurrent common-law union (FHC0) 134 First common-law union (FHC1) 137 Second common-law union (FHC2) 140 Update on Parental History (FCVH) 149 Children not living at home (CHNH) 157 Children not living at home (CHNH) 157 Children not living at home (CHN	Job Educational Requirements (LMJE)	58
Employee Pay (LMEP) 68 Self Employed Pay (LMSP) 74 Extra Pay in the Last 12 Months (LMEE) 76 Employer or Union Sponsored Pension Plan (LMPP) 77 General Skills used at Work (SKSW) 79 Job Search - Employed (LSES) 86 Job Prospects - Employed (LSEP) 90 Classification of Retirement (RECR) 92 Planned Retirement Age (REPA) 94 Factors Affecting the Timing of Retirement (REFT) 96 Factors Affecting Work Affer Retirement (REFT) 98 Evaluation of Retirement Standard of Living (RESL) 100 Pension-In-Pay (FIRP) 101 Deferred Pension Plans (FIDP) 103 Family Origins (FOLA) 105 Current matriage (FHMQ) 105 Second matriage (FHM2) 128 Current common-law union (FHC0) 134 First common-law union (FHC1) 137 Second common-law union (FHC2) 140 Planet and union (FHC3) 143 Update on Parental History (FCUH) 144 Parental Trajectory (FCPT) 149 Children not living at home (CHNH) 157 <td>Self-dssessment of skills increase (LMSI)</td> <td> 60</td>	Self-dssessment of skills increase (LMSI)	60
Self Employed Pay (LMSP)74Extra Pay in the Last 12 Months (LMEE)76Employer or Union Sponsored Pension Plan (LMPP)77General Skills used at Work (SKSW)79Job Search - Employed (LSES)86Job Prospects - Employed (LSEP)90Classification of Retirement (RECR)92Planned Retirement Age (REFA)94Factors Affecting the Timing of Retirement (REFT)96Factors Affecting Work Affer Retirement (REFW)98Evaluation of Retirement Standard of Living (RESL)100Pension-In-Pay (FIRP)101Deferred Pension Plans (FIDP)103Farming (FHM0)115Second marriage (FHM0)115Second marriage (FHM1)115Second common-law union (FHC0)134First common-law union (FHC1)137Second common-law union (FHC2)140Chirde on Parental History (FCUH)149Chirder on children not home (CHNH)157ChildCustody 2 - sub-block (CHCU)160	Structured Job-Related Irdining (LMTR)	63
Extra Pay in the Last 12 Months (LMEE)76Employer or Union Sponsored Pension Plan (LMPP)77General Skills used at Work (SKSW)79Job Search - Employed (LSES)86Job Prospects - Employed (LSEP)90Classification of Retirement (RECR)92Planned Retirement Age (REPA)94Factors Affecting the Timing of Retirement (REFT)96Factors Affecting Work Affer Retirement (REFW)98Evaluation of Retirement Standard of Living (RESL)100Pension-In-Pay (FIBP)101Deferred Pension Plans (FIDP)103Farting Ge (FHM0)105Current maringe (FHM0)115Second marinage (FHM2)121Third marinage (FHM3)128Current common-law union (FHC1)137Second common-law union (FHC2)140Third common-law union (FHC3)143Update on Parental History (FCUH)146Parental Trajectory (FCUH)147Children not living at home (CHIH)156Information on children not home (CHIH)157Child Custody 2 - sub-block (CHCU)160	Employee Pay (LMEP)	68
Employer or Union Sponsored Pension Plan (EMPP)77General Skills used at Work (SKSW)79Job Search - Employed (LSES)86Job Prospects - Employed (LSEP)90Classification of Retirement (RECR)92Planned Retirement Age (REPA)94Factors Affecting Work After Retirement (REFT)96Factors Affecting Work After Retirement (REFW)98Evaluation of Retirement Standard of Living (RESL)100Pension-In-Pay (FIPP)101Deferred Pension Plans (FIDP)103Fartinge (FHM0)105Current marinage (FHM0)115Second marriage (FHM1)115Second common-law union (FHC0)134First marinage (FHM3)128Current or Jaw union (FHC1)137Second common-law union (FHC2)140Third common-law union (FHC1)145Parental Trajectory (FCUH)140Child common-law union (FHC1)156Information on children not home (CHIH)156Information on children not home (CHIH)157Child Custody 2 - sub-block (CHCU)160	Sell Employed Pdy (LMSP)	/ 4
General Skills used at Work (SKSW)79Job Search - Employed (LSES)86Job Prospects - Employed (LSEP)90Classification of Retirement (RECR)92Planned Retirement Age (RECR)94Factors Affecting the Timing of Retirement (REFT)96Factors Affecting Work Affer Retirement (REFW)98Evaluation of Retirement Standard of Living (RESL)100Pension-In-Pay (FIPP)101Deferred Pension Plans (FIDP)103Family Origins (FOLA)105Current marriage (FHM0)109First marriage (FHM1)115Second marriage (FHM2)121Third marriage (FHM3)128First common-law union (FHC0)134First common-law union (FHC1)137Second common-law union (FHC2)140Third common-law union (FHC2)140Child common-law union (FHC2)140Child custody 2 - sub-block (CHCU)160		
Job Prospects - Employed (LSEP)90Classification of Retirement (RECR)92Planned Retirement Age (REPA)94Factors Affecting the Timing of Retirement (REFT)96Factors Affecting Work After Retirement (REFW)98Evaluation of Retirement Standard of Living (RESL)100Pension-In-Pay (FIRP)101Deferred Pension Plans (FIDP)103Family Origins (FOLA)105Current manage (FHM0)109First marriage (FHM1)115Second marriage (FHM2)121Third marriage (FHM3)128Current common-law union (FHC1)137Second common-law union (FHC2)140Third common-law union (FHC2)140Child common-law union (FHC2)140Children not living at home (CHNH)157Child Custody 2 - sub-block (CHCU)160	Conord Skills used at Work (SKSW)	/ / 70
Job Prospects - Employed (LSEP)90Classification of Retirement (RECR)92Planned Retirement Age (REPA)94Factors Affecting the Timing of Retirement (REFT)96Factors Affecting Work After Retirement (REFW)98Evaluation of Retirement Standard of Living (RESL)100Pension-In-Pay (FIRP)101Deferred Pension Plans (FIDP)103Family Origins (FOLA)105Current manage (FHM0)109First marriage (FHM1)115Second marriage (FHM2)121Third marriage (FHM3)128Current common-law union (FHC1)137Second common-law union (FHC2)140Third common-law union (FHC2)140Child common-law union (FHC2)140Children not living at home (CHNH)157Child Custody 2 - sub-block (CHCU)160	Joh Sograh Employed (ISES)	/ 7
Classification of Retirement (RECR)92Planned Retirement Age (REPA)94Factors Affecting the Timing of Retirement (REFT)96Factors Affecting Work After Retirement (REFW)98Evaluation of Retirement Standard of Living (RESL)100Pension-In-Pay (FIRP)101Deferred Pension Plans (FIDP)103Family Origins (FOLA)105Current martiage (FHM0)109First martiage (FHM1)115Second martiage (FHM2)121Third martiage (FHM3)128Current common-law union (FHC0)134First common-law union (FHC2)140Third common-law union (FHC2)140Childe on Parental History (FCUH)149Childen not living at home (CHIH)155Childen not living at home (CHIH)157Child Custody 2 - sub-block (CHCU)160	Job Sedicit - Employed (LSES)	00
Planned Retirement Age (REPA)94Factors Affecting the Timing of Retirement (REFT)96Factors Affecting Work After Retirement (REFW)98Evaluation of Retirement Standard of Living (RESL)100Pension-In-Pay (FIPP)101Deferred Pension Plans (FIDP)103Family Origins (FOLA)105Current marriage (FHM0)109First marriage (FHM1)115Second marriage (FHM2)121Third marriage (FHM3)128Current common-law union (FHC0)134First common-law union (FHC2)140Third common-law union (FHC2)140Child common-law union (FHC2)140Child common-law union (FHC2)140Third common-law union (FHC3)145Children not living at home (CHINH)155Children not living at home (CHIH)157Child Custody 2 - sub-block (CHCU)160	JOD Flospecis - Employed (LSEF)	70
Factors Affecting the Timing of Retirement (REFT)96Factors Affecting Work Affer Retirement (REFW)98Evaluation of Retirement Standard of Living (RESL)100Pension-In-Pay (FIRP)103Family Origins (FOLA)105Current marriage (FHM0)109First marriage (FHM1)115Second marriage (FHM2)121Third marriage (FHM3)128Current common-law union (FHC0)134First common-law union (FHC2)140Third common-law union (FHC3)143Update on Parental History (FCUH)144Parental Trajectory (FCPT)149Children not living at home (CHINH)157Child Custody 2 - sub-block (CHCU)160		
Factors Affecting Work Affer Retirement (REFW)98Evaluation of Retirement Standard of Living (RESL)100Pension-In-Pay (FIBP)101Deferred Pension Plans (FIDP)103Family Origins (FOLA)105Current marriage (FHM0)109First marriage (FHM1)115Second marriage (FHM2)121Third marriage (FHM3)128Current common-law union (FHC0)134First common-law union (FHC1)137Second common-law union (FHC2)143Update on Parental History (FCUH)146Parental Trajectory (FCPT)149Children not living at home (CHINH)157Child Custody 2 - sub-block (CHCU)160	Fighted Relifering the Timing of Poticoment (PEET)	74
Evaluation of Retirement Standard of Living (RESL)100Pension-In-Pay (FIPP)101Deferred Pension Plans (FIDP)103Family Origins (FOLA)105Current marriage (FHM0)109First marriage (FHM1)115Second marriage (FHM2)121Third marriage (FHM3)128Current common-law union (FHC0)134First common-law union (FHC1)137Second common-law union (FHC2)140Third common-law union (FHC3)143Update on Parental History (FCUH)146Parental Trajectory (FCPT)149Children not living at home (CHIH)156Information on children not home (CHIH)157Child Custody 2 - sub-block (CHCU)160		
Pension-In-Pay (FIRP)101Deferred Pension Plans (FIDP)103Family Origins (FOLA)105Current manage (FHM0)109First manage (FHM1)115Second marriage (FHM2)121Third marriage (FHM3)128Current common-law union (FHC0)134First common-law union (FHC1)137Second common-law union (FHC2)140Third common-law union (FHC3)143Update on Parental History (FCUH)146Parental Trajectory (FCPT)149Children not living at home (CHIH)156Information on children not home (CHIH)157Child Custody 2 - sub-block (CHCU)160		
Deferred Pension Plans (FIDP)103Family Origins (FOLA)105Current martiage (FHM0)109First marriage (FHM1)115Second marriage (FHM2)121Third marriage (FHM3)128Current common-law union (FHC0)134First common-law union (FHC1)137Second common-law union (FHC2)140Third common-law union (FHC3)143Update on Parental History (FCUH)146Parental Trajectory (FCPT)149Children not living at home (CHIH)157Child Custody 2 - sub-block (CHCU)160		
Family Origins (FOLA)105Current marriage (FHM0)109First marriage (FHM1)115Second marriage (FHM2)121Third marriage (FHM3)128Current common-law union (FHC0)134First common-law union (FHC1)137Second common-law union (FHC2)140Third common-law union (FHC3)143Update on Parental History (FCUH)146Parental Trajectory (FCPT)149Children not living at home (CHNH)156Information on children not home (CHIH)157Child Custody 2 - sub-block (CHCU)160		
Current martiage (FHM0)109First martage (FHM1)115Second marriage (FHM2)121Third marriage (FHM3)128Current common-law union (FHC0)134First common-law union (FHC1)137Second common-law union (FHC2)140Third common-law union (FHC3)143Update on Parental History (FCUH)146Parental Trajectory (FCPT)149Children not living at home (CHNH)156Information on children not home (CHIH)157Child Custody 2 - sub-block (CHCU)160		
First marriage (FHM1)115Second marriage (FHM2)121Third marriage (FHM3)128Current common-law union (FHC0)134First common-law union (FHC1)137Second common-law union (FHC2)140Third common-law union (FHC3)143Update on Parental History (FCUH)146Parental Trajectory (FCPT)149Children not living at home (CHNH)156Information on children not home (CHIH)157Child Custody 2 - sub-block (CHCU)160		
Second marriage (FHM2)121Third marriage (FHM3)128Current common-law union (FHC0)134First common-law union (FHC1)137Second common-law union (FHC2)140Third common-law union (FHC3)143Update on Parental History (FCUH)146Parental Trajectory (FCPT)149Children not living at home (CHNH)156Information on children not home (CHIH)157Child Custody 2 - sub-block (CHCU)160		
Third marriage (FHM3)128Current common-law union (FHC0)134First common-law union (FHC1)137Second common-law union (FHC2)140Third common-law union (FHC3)143Update on Parental History (FCUH)146Parental Trajectory (FCPT)149Children not living at home (CHNH)156Information on children not home (CHIH)157Child Custody 2 - sub-block (CHCU)160		
Current common-law union (FHC0)134First common-law union (FHC1)137Second common-law union (FHC2)140Third common-law union (FHC3)143Update on Parental History (FCUH)146Parental Trajectory (FCPT)149Children not living at home (CHNH)156Information on children not home (CHIH)157Child Custody 2 - sub-block (CHCU)160		
First common-law union (FHC1)137Second common-law union (FHC2)140Third common-law union (FHC3)143Update on Parental History (FCUH)146Parental Trajectory (FCPT)149Children not living at home (CHNH)156Information on children not home (CHIH)157Child Custody 2 - sub-block (CHCU)160		
Second common-law union (FHC2)140Third common-law union (FHC3)143Update on Parental History (FCUH)146Parental Trajectory (FCPT)149Children not living at home (CHNH)156Information on children not home (CHIH)157Child Custody 2 - sub-block (CHCU)160		
Third common-law union (FHC3) 143 Update on Parental History (FCUH) 146 Parental Trajectory (FCPT) 149 Children not living at home (CHNH) 156 Information on children not home (CHIH) 157 Child Custody 2 - sub-block (CHCU) 160		
Update on Parental History (FCUH) 146 Parental Trajectory (FCPT) 149 Children not living at home (CHNH) 156 Information on children not home (CHIH) 157 Child Custody 2 - sub-block (CHCU) 160		
Parental Trajectory (FCPT) 149 Children not living at home (CHNH) 156 Information on children not home (CHIH) 157 Child Custody 2 - sub-block (CHCU) 160		
Children not living at home (CHNH)		
Information on children not home (CHIH)		
Child Custody 2 - sub-block (CHCU)		

Child Care Paid (FICP) 16 Support Payments (FISP) 16 Caregiving (CGSC) 16 Months in which care was given (CGMP) 16 Number of hours of help provided by respondent (CGHP) 17 Number of people helped by the respondent (CGPP) 17 Relationship to the Primary Care Receiver (CGPR) 17 Distance to Care Receiver (CGDI) 17	6 8
Caregiving (CGSC) 16 Months in which care was given (CGMP) 16 Number of hours of help provided by respondent (CGHP) 17 Number of people helped by the respondent (CGPP) 17 Relationship to the Primary Care Receiver (CGPR) 17 Distance to Care Receiver (CGDI) 17	8
Months in which care was given (CGMP) 16 Number of hours of help provided by respondent (CGHP) 17 Number of people helped by the respondent (CGPP) 17 Relationship to the Primary Care Receiver (CGPR) 17 Distance to Care Receiver (CGDI) 17	
Number of hours of help provided by respondent (CGHP) 17 Number of people helped by the respondent (CGPP) 17 Relationship to the Primary Care Receiver (CGPR) 17 Distance to Care Receiver (CGDI) 17	
Number of people helped by the respondent (CGPP) 17 Relationship to the Primary Care Receiver (CGPR) 17 Distance to Care Receiver (CGDI) 17	
Relationship to the Primary Care Receiver (CGPR)	
Distance to Care Receiver (CGDI)	
Care Giving Impact on Finances and Work (CGIW)	5
Disability (DSDS)	
Main Cause (DSMC)	0
Health Module Introduction (HEIN)	2
Self-Reported Health (HERH)	3
Mental Health (HEMH)	
Intentions to Have Children (HEIC)	8
Height and Weight (HEHW)	0
Big Five Inventory - 15-Item Assessment (BFII))5
Satisfaction with Life (SASA)	1
Life Events (MELF)	
Life Events Dates (MEED)	
Biography Introduction (DGBI)	5
Born in Canada (DGBC)	6
Mother tongue (DGMT)	7
High School Completed (EHHS)	9
Highest Level of Education Attained (EHHL)	1
Highest Level Attained Outside Canada (EHLC)	.5
Years of Education Completed (EHYE)	./
Years of Work Experience (LHWX)	8
Aboriginal Status (DGAB)	.9
Population group (DGPG)	0
Immigrant: Details (DGII)	
Background Information on the Father (FOFB)	5
Background Information on Children (FHBI).	0 27
Record Linkage (ADRL)	20
Permission to Trace (PT)	$\hat{\mathbf{O}}$
Topical Index	
MFORMATIC	
RNI	
171	
•	

Questionnaire excluding question flow

Current Education (EDCE)

EDCE_BEG

- EDCE_R05 I would now like to ask you some questions about your education.
- Universe: All respondents.
- Source: LISA (2012), EDCE_R05
- Are you currently enrolled in a program of study? By program of study we mean a series of EDCE Q05 courses taken towards a diploma, certificate, degree or license, which normally takes more than 3 months to complete.
 - Yes 1 2 No DK, RF

Help text: 1. If the respondent is unsure what is meant by "program of study", have him/her refer to the card #01, asking "Are you currently pursuing any of the degrees or certificates listed on this page?". 2. If the respondent replies by mentioning one of the degrees or certificates on the list, mark the answer "Yes", and then mark the appropriate program on the next screen. 3. If the respondent is enrolled in a program that lasts 3 months and ends with a recognized diploma, certificate MFORMATION or degree, select "Yes".

Source:

Universe: All respondents.

EDCE_Q10 What level of education are you currently studying for?

INTERVIEWER: Show card #01 to respondent. In the case of a foreign qualification, ask the respondent to indicate the level using the Canadian equivalent. If the respondent is enrolled in more than one program, refer to the most recent program. If the programs are taken at the same time, refer to the highest level. 01 Grade 6 02 Less than high school diploma 03 High school diploma or equivalent Trade/vocational certificate (includes an attestation of vocational training, diploma 04 of vocational studies, or attestation of vocational specialization offered in Quebec) Apprenticeship certificate 05 06 CEGEP diploma or certificate Non-university certificate or diploma from a college, school of nursing, technical 07 institute University transfer program 80 09 University certificate or diploma below bachelors degree 10 Bachelor's degree University certificate above the bachelor's 11 12 First professional degree (degree in law (LL.B.), medicine (M.D.), dentistry (D.D.S., D.M.D), veterinary medicine (D.V.M.), optometry (O.D.), divinity) 13 Master's 14 Ph.D. DK, RF Respondents who are currently enrolled in a program of study. Universe: Source: LISA (2012), EDCE_Q10 EDCE Q16 What type of CEGEP diploma or certificate are you currently studying for? Is it...? INTERVIEWER: Please read categories to respondent. A pre-university college diploma usually takes 2 years to complete, if done full-time. A technical or career college diploma usually takes 3 years to complete, if done full-time. A pre-university college diploma A technical or career college diploma An Attestation of Collegial Studies (A.C.S.) Other JK, RF Respondents who are currently enrolled in a CEGEP program. Universe Source New content

What is the normal length of time required to complete this certificate or EDCE_Q20 diploma when taken full-time?

INTERVIEWER: Please read categories to respondent.

- 1 Less than 3 months
- 2 3 months to less than 12 months
- 3 One year
- 4 Greater than one year but less than two years
- 5 Two years
- 6 Greater than two years but less than three years 7
 - Three years or more

DK, RF

- Universe: Respondents who are currently enrolled in a trade/vocational certificate program or CEGEP diploma or non-university certificate/diploma program.
- Source: LISA (2012), EDCE_Q20
- What is the field of study or specialization of this program of study? If there is more than one, please EDCE Q25 choose the one you consider most important.

INTERVIEWER: Show card #02 to the respondent

If there was more than one field of study associated with the one qualification, this refers to the most important.

If there was more than one qualification at this level, this refers to the most recent.

- 01 General programs
- Teacher training and education science 02
- 03 Humanities, languages and arts
- 04 Social sciences, business and law
- Science, mathematics and computing 05
- Engineering, manufacturing and construction 06
- Agriculture and veterinary 07
- Health and welfare 80
- 09 Services

(2012), EDCE_Q25

DK, RF

Universe:

EDCE END

Respondents who are currently enrolled in a program of study.

Source:

School Attendance During the Reference Period (EDSA)

EDSA BEG

EDSA_Q05 Did you attend a school, college or university since January [2012]? Only include attendance in programs taken to obtain a certificate, diploma or degree from a recognized institution and which normally takes more than 3 months to complete.

> INTERVIEWER: Only include attendance as an enrolled student, for course TORER credit. Do not include instances where the respondent was not enrolled in the course for credit, such as being an observer or teacher, or singular courses taken to upgrade or update work skills.

1	Yes
2	No
DK, RF	

Respondents who are not currently enrolled in a program of study. Universe:

.c "2005-m Survey of Income and Labour Dynamics (2010), ED_Q005 - modified Source:

EDSA_Q10 Since January [2012], during which months did you attend a school, college or university? Please include the current month.

INTERVIEWER: Show card #20 to respondent. Mark all months and years that respondent attended school.

01 02 03 04 05 06 07 08 09 10 11 12 13 14 15 16 17 18 19 20 21 22 23 24 25 26 27 28 29 30 31 32 33 34 35 KF	January 2012 February 2012 March 2012 April 2012 June 2012 June 2012 July 2012 August 2012 September 2012 October 2012 December 2012 January 2013 February 2013 March 2013 June 2013 June 2013 July 2013 August 2013 September 2013 October 2013 November 2013 December 2013 December 2013 December 2013 January 2014 February 2014 February 2014 Angust 2014 June 2014 June 2014 June 2014 June 2014 August 2014	RDO	SE COR	EPORT



Respondents who attended school during the reference period or who are currently enrolled in a program of study.

Source:

Survey of Labour and Income Dynamics (2010), ED_Q021 - modified

EDSA_Q15	Were you considered a full-time or a part-time student?
	1A full-time student2A part-time student3Both full-time and part-time studentDK, RF
Universe:	Respondents who attended school during the reference period.
Source:	Survey of Labour and Income Dynamics (2010), ED_Q022 - modified
EDSA_Q20	What level of education were you studying for? Please refer to the following card and report <u>all</u> levels of education you were studying for since January [2012].
	INTERVIEWER: Show card #01 to respondent. Mark all that apply. Please pay attention to students who started a program of study part-way through the reference period that would have required a lower level to enterinto (i.e. needing to graduate from high school in order to begin college or university). Ensure they are reporting all levels they studied for.
	 Grade 6 Less than high school diploma High school diploma or equivalent Trade/vocational certificate (includes an attestation of vocational training, diploma of vocational studies, or attestation of vocational specialization offered in Quebec) Apprenticeship certificate CEGEP diploma or certificate Non-university certificate or diploma from a college, school of nursing, technical institute University transfer program University certificate or diploma below bachelor's degree Bachelor's degree
	 University certificate above the bachelor's First professional degree (degree in law (LL.B.), medicine (M.D.), dentistry (D.D.S., D.M.D), veterinary medicine (D.V.M.), optometry (O.D.), divinity) Master's Ph.D. DK, RF
Universe:	Respondents who attended school during the reference period but who are not currently enrolled in a program of study.
Source:	PIAAC, B_Q02bca1 - modified
EDSA_END	

Degree Completed During the Reference Period (EDDC)

EDDC_BEG

EDDC_Q05 Since January [2012], did you complete any of the degrees, diplomas or certificates listed on this card?

INTERVIEWER: Show card #03 to the respondent. Mark all that apply.

- High school diploma or equivalent 01
- 02 Trade/vocational certificate (includes an attestation of vocational training, diploma of vocational studies, or attestation of vocational specialization offered in Quebec)
- 03 Apprenticeship certificate
- 04 CEGEP diploma or certificate
- Non-university certificate or diploma from a college, school of 05 nursing, technical institute
- 06 University transfer program
- 07 University certificate or diploma below bachelor's degree
- 80 Bachelor's degree
- University certificate above the bachelor's 09
- First professional degree (degree in law LL.B.), medicine 10 (M.D.), dentistry (D.D.S., D.M.D), veterinary medicine (D.V.M.), optometry (O.D.), divinity)
- 11 Master's
- 12 Ph.D.
- 13 No degree, diploma or certificate obtained
- DK, RF

Universe: Respondents who attended school during the reference period or who are currently enrolled in a program of study.

Source:

AFORMATION C

EDDC_END

Information on Degree Completed (EDDI)

EDDI_BEG

- EDDI_R01 I would now like to ask you some questions about the [high school diploma or equivalent/trade or vocational certificate/apprenticeship certificate/CEGEP diploma or certificate/non-university certificate or diploma/university transfer program/university certificate or diploma below a bachelor's degree/bachelor's degree/university certificate above a bachelor's degree/first professional degree/master's degree/doctorate degree] that you completed since January [2012].
- Universe: Respondents who completed a certificate, diploma, or degree during the reference period

Source: New content

- EDDI_Q05 Was the high school or secondary school diploma you received a vocational diploma such as: an attestation of vocational training, diploma of vocational studies, or an attestation of vocational specialisation?
 - 1 Yes 2 No DK, RF
- Universe: Respondents who completed a high school diploma of equivalent in Quebec during the reference period.
- Source: LISA (2012), EHHS_Q20
- EDDI_Q10 When did you graduate from high school?

INTERVIEWER: Enter year. If necessary, ask: **(In what year?)** This also includes the high school equivalency diploma. Dates are essential. You must probe using seasons, special events, etc. to determine a year and a month. Respondent's best estimate is acceptable.

|_|_|_| Year (MIN: 2,012) (MAX: 2,014)



Respondents who completed a high school diploma or equivalent during the reference period.

Source:

New content

DK, R

EDDI_N11 INTERVIEWER: (When did you graduate from high school?)

Select month. If necessary, ask: **(In what month?)** Dates are essential. You must probe using seasons, special events, etc. to determine a year and a month. Respondent's best estimate is acceptable.

TOREPOR

01 January

- 02 February
- 03 March
- 04 April
- 05 May
- 06 June
- 07 July
- 08 August
- 09 September
- 10 October
- 11 November
- 12 December
- DK, RF

Universe: Respondents who completed a high school diploma or equivalent during the reference period.

Source: New content

EDDI_Q15 What type of CEGEP diploma or certificate did you obtain? Was it...?

<u>INTERVIEWER</u>: Please read categories to respondent. If the respondent completed more than one qualification at this level, refer to the most recent. If the diplomas were obtained at the same time, refer to the highest level. A pre-university college diploma usually takes 2 years to complete, if done full-time. A technical or career college diploma usually takes 3 years to complete, if done full-time.

- A pre-university college diploma
- 2 A technical or career college diploma
- 3 An Attestation of Collegial Studies (A.C.S.)
- 4 Other

New content

DK, RF

Universe:

Respondents who completed a CEGEP diploma or certificate during the reference period.

Source:

EDDI_Q20	What is the normal length of time required to complete this certificate or diploma when taken full-time?			
	INTERVIEWER: Please read categories to respondent. If the respondent completed more than one qualification at this level, refer to the most recent. If the diplomas were obtained at the same time, refer to the highest level.			
	 Less than 3 months 3 months to less than 12 months One year Greater than one year but less than two years Two years Greater than two years but less than three years Three years or more DK, RF 			
Universe:	Respondents who completed a trade/vocational certificate program or CEGEP diploma or non- university certificate/diploma program during the reference period.			
Source:	LISA (2012), EHHL_Q15			
EDDI_Q25	When did you complete your [trade or vocational certificate/apprenticeship certificate/CEGEP diploma or certificate/non-university certificate or diploma/university transfer program/university certificate or diploma below a bachelor's degree/bachelor's degree/university certificate above a bachelor's degree/first professional degree/master's degree/doctorate degree]? <u>INTERVIEWER</u> : Enter year. If necessary, ask: (In what year?) If the respondent completed more than one qualification at this level, refer to the most			
	recent. If the diplomas were obtained at the same time, refer to the highest level. Dates are essential. You must probe using seasons, special events, etc. to determine a year and a month Respondent's best estimate is acceptable. _ _ _ _ Year (MIN: 2,012) (MAX: 2,014) DK RF			
Universe:	Respondents who completed a postsecondary certificate, diploma, or degree during the reference period.			
Source:	New content			

EDDI_N26 INTERVIEWER: (When did you complete your [trade or vocational certificate/apprenticeship certificate/CEGEP diploma or certificate/non-university certificate or diploma/university transfer program/university certificate or diploma below a bachelor's degree/bachelor's degree/university certificate above a bachelor's degree/first professional degree/master's degree/doctorate degree]?) Select month. If necessary, ask: (In what month?) If the respondent completed more than one qualification at this level, refer to the most recent. If the diplomas were obtained at the same time, refer to the highest level. Dates are essential. You must probe using seasons, special events, etc. to determine a ot USEr OPER year and a month. Respondent's best estimate is acceptable. 01 January 02 February 03 March 04 April 05 May 06 June 07 July 08 August

- 09 September
- 10 October
- 11 November
- 12 December
- DK, RF

Universe: Respondents who completed a postsecondary certificate, diploma, or degree during the reference period.

Source: New content

What is the name of the institution where you completed this program? EDDI_Q30 Include the campus name if there is one.

(250 spaces DK, RF Universe: Respondents who completed a university certificate, diploma, or degree during the reference period.

Source:

Canadian Household Panel Survey (2008), UP_Q08 - modified

EDDI_Q35 Which of the following categories would best represent the field of study of your [trade or vocational certificate/apprenticeship certificate/CEGEP diploma or certificate/non-university certificate or diploma/university transfer program/university certificate or diploma below a bachelor's degree/bachelor's degree/university certificate above a bachelor's degree/first professional degree/master's degree/doctorate degree]? If there was more than one, please choose the one you consider most important. INTERVIEWER: Show card #02 to the respondent. If there was more than one field of study at this level, ask the respondent to select the most important one. If the respondent completed more than one qualification at this level, refer to the post recent. If the diplomas were obtained at the same time, refer to the highest level. 3ETOREP 01 General programs 02 Teacher training and education science 03 Humanities, languages and arts 04 Social sciences, business and law 05 Science, mathematics and computing 06 Engineering, manufacturing and construction 07 Agriculture and veterinary 08 Health and welfare 09 Services DK, RF Respondents who completed a postsecondary certificate diploma, or degree during the reference period. Universe: Source: LISA (2012), EHHL_Q35 - modified EDDI Q40 More specifically, what was the main field of study or specialization? (250 spaces) DK, RF Universe: Respondents who completed a postsecondary certificate, diploma, or degree during the reference period. LISA (2012), EHHL_Q40 - modified Source: SFORMA EDDI_END

Expectations about education (EDEX)

EDEX_BEG

EDEX_Q05 What is the highest level of education that you expect to complete? 01 Not expecting to graduate from high school 02 Graduate from high school Learn a trade (apprenticeship, technical institute, trade or vocational school) 03 04 Private business school or private training institute Postsecondary - level unknown 05 06 CEGEP, College, community college 07 University - level unknown 08 University certificate or diploma below bachelor's degree 09 Bachelor's degree (e.g., B.A., B.Sc., B.Ed., B.A.Sc., B.Eng.) 10 First professional degree (degree in law (LL.B.), medicine (M.D.), dentistry (D.D.S., D.M.D), veterinary medicine (D.V.M.), optometry (O.D., divinity) 11 Above bachelor's degree diploma or certificate Master's degree (e.g., M.A., M.Sc., M.Ed, M.B.A., M.K.Sc., M.Eng.) 12 Doctorate's degree (e.g., Ph.D., D.Sc., D.Ed.) 13 Ju Miconnon 14 Not expecting to go further Universe: Source: EDEX_END

Sources of Funding for Postsecondary Education (EDFS)

EDFS BEG EDFS_R01 The following questions are about sources of funding used to pay for your postsecondary education. Universe: Respondents who were attending postsecondary education during the reference period. Source: Access and Support to Education and Training Survey (2008), ER_R01 - modified Since January [2012], what sources of funding have you used to pay for your education? EDFS_Q01 INTERVIEWER: Show card # 04 to respondent. Mark all that apply. This includes education-related expenses such as tuition, books residence fees, rent, etc. This includes sources of money the respondent has to pay back as well as those he/she doesn't have to pay back. 01 Government student loans, including both provincial and federal student loans 02 Private bank loans or lines of credit (LOC) 03 Federal and/or provincial governments, in grants, bursaries, or scholarships. Include funds received from Canada student grants. 04 Grants, bursaries or scholarships from sources other than governments 05 Registered Education Savings Plan (RESP) 06 Loans from your parents, spouse, partner or family Gifts or inheritances from parents or other relatives that do not have to be 07 repaid 08 Employment earning 09 Other sources DK, RF Respondents who were attending postsecondary education during the reference period. Universe: Source: New content AFORMATI

EDFS_Q05 And which of these was the most important? By most important, we mean the source that represents the highest amount used to pay for your education.

<u>INTERVIEWER</u>: Show card #04 to respondent.

By "most important" we mean the source which represented the highest amount of money used since January of the reference year.

- 01 Government student loans, including both provincial and federal student loans
- 02 Private bank loans or lines of credit (LOC)

63 Federal and/or provincial governments, in grants, bursaries, or scholarships. Include funds received from Canada student grants.

- 04 Grants, bursaries or scholarships from sources other than governments
 - 05 Registered Education Savings Plan (RESP)
- 06 Loans from your parents, spouse, partner or family
- 07 Gifts or inheritances from parents or other relatives that do not have to be repaid
- 08 Employment earnings
- 09 Other sources

DK, RF

- Universe: Respondents who were attending postsecondary education during the reference period and who reported more than one source of funding in question EDFS_Q0
- Source: New content

EDFS_Q10 Since January [2012], how much debt have you accrued to pay for your postsecondary education? Exclude amounts already paid back and amounts that do not need to be repaid.

INTERVIEWER: Best estimate is acceptable. Round to nearest dollar amount. This question refers to the total amount accrued since January of the reference year, all programmes of study, excluding amounts already paid back. Do not include amounts that go not need to be repaid (i.e. scholarships, bursaries).

|_|_|_|_|_| Dollar (MIN: 0) (MAX: 250,000) DK, RF

Universe:

Respondents who were attending postsecondary education during the reference period.

Source:

EDFS_Q15 In total, how much debt have you accrued so far to pay for your postsecondary education? Exclude amounts already paid back and amounts that do not need to be repaid.

INTERVIEWER: Best estimate is acceptable. Round to nearest dollar amount. This question refers to the total amount accrued since the beginning of postsecondary education, all programmes of study, excluding amounts already paid back. Do not include amounts that do not need to be repaid (i.e. scholarships, bursaries).

|_|_|_| Dollars

Respondents who were attending postsecondary education in the reference period. New content reference pr Universe:

Source:

EDFS_END

Labour Market Activities Minimal (LMAM)

LMAM_BEG

LMAM_Q01 Many of the following questions concern your activities last week. By last week, I mean the week beginning on Sunday, and ending Saturday. OREPOR Last week, did you work at a job or business? (regardless of the number of hours) 1 Yes 2 No DK, RF Universe: All respondents. Source: Harmonized content Last week, did you have a job or business from which you were LMAM_Q02 absent? 1 Yes 2 No DK, RF Universe: All respondents who did not work at a job or business in the reference week. Source: Harmonized content LMAM_Q03 What was the main reason you were absent from work last week? 01 Own illness or disability 02 Carina for own children 03 Caring for elder relative (60 years of age or older) Maternity or parental leave 04 05 Other personal or family responsibilities Vacation 06 Labour dispute (strike or lockout) (Employees only) 07 08 Temporary layoff due to business conditions (Employees only) Seasonal layoff (Employees only) 09 10 Casual job, no work available (Employees only) Work schedule (e.g., shift work) (Employees only) 11 12 Self-employed, no work available (Self-employed only) 13 Seasonal business (Excluding employees) 14 Other DK, RF Universe: All respondents who did not work at a job or business in the reference week, but had a job or business from which they were absent.

Source: Harmonized content

LMAM_END

Labour Force Status (LMA2)

lma2_beg	
LMA2_Q04	In the 4 weeks ending Saturday, did you do anything to find work?
	1 Yes 2 No DK, RF
Universe:	All respondents who did not have a job in the reference week or were absent from a job due to seasonal layoff or casual job.
Source:	Harmonized content
LMA2_Q05	Last week, did you have a job to start at a definite date in the future?
	1 Yes 2 No DK, RF
Universe:	All respondents aged 15 to 64 who did not have a job in the reference week or were absent from a job due to seasonal layoff or casual job, and did not look for work in the 4 weeks preceding the interview.
Source:	Harmonized content
LMA2_Q06	Will you start that job before or after (four weeks after the reference week)?
	1 Before the date above 2 On or after the date above On or after the date
Universe:	All respondents aged 15 to 64 who indicated having a job to start at a definite date in the future.
Source:	Harmonized content
LMA2_Q07	Did you want a job with more or less than 30 hours per week?
	30 or more hours per week
MF	2 Less than 30 hours per week DK, RF
Universe:	All respondents aged 15 to 64 who did not have a job in the reference week or were absent from a job due to seasonal layoff or casual job, and looked for work in the 4 weeks preceding the interview.
Source:	Harmonized content

Could you have worked last week [if you had been recalled/if a suitable job had been offered]?
1 Yes 2 No DK, RF
All respondents aged 15 to 64 who did not have a job in the reference week or were absent from a job due to temporary layoff, seasonal layoff or casual job, and looked for work in the 4 weeks preceding the interview. Also includes respondents who indicated having a job to start in the 4 weeks following the end of the reference week.
Harmonized content
What was the main reason you were not available to work last week?
 01 Own illness or disability 02 Caring for own children 03 Caring for elder relative (60 years of age or older) 04 Other personal or family responsibilities 05 Going to school 06 Vacation 07 Already has a job 08 Other DK, RF
All respondents aged 15 to 64 who did not have a job in the reference week or were absent from a job due to temporary layoff, seasonal layoff or cosual job, and looked for work in the 4 weeks preceding the interview but could not have worked in the reference week. Includes also respondents who indicated having a job to start in the 4 weeks following the end of the reference week but who could not have worked in the reference week.
Harmonized content
RMATION

Not in Labour Force (LMNL)

LMNL_BEG LMNL_Q05 Did you want to work at a job last week? 1 Yes ETO REPOR 2 No DK, RF Universe: Respondents aged 18 through 64 who did not work during the reference week, nor searched for work in the last 4 weeks or had a job with a future start date. Source: Labour Force Survey (2012), LFI_Q176 - modified LMNL_Q10 How many hours did you want to work per week? 1 30 or more 2 Less than 30 DK, RF Universe: Respondents aged 18 through 64 who did not work during the reference week, nor searched for work in the last 4 weeks or had a job with a future start date, and who wanted to work during the reference week. Labour Force Survey (2012), LFI_Q177- modified Source: What was the main reason you did not look for work last week? LMNL Q15 01 Own illness or disability 02 Caring for own children 03 Caring for an elder relative Other personal or family responsibilities 04 05 Going to school 06 Waiting for recall to former job 07 Waiting for replies from employers 08 Believed no work was available (in area, or suited to skills/ Other 09 DK, RF Universe: Respondents aged 18 through 64 who did not work during the reference week, nor searched for work in the last 4 weeks or had a job with a future start date, and who wanted to work during the reference week. Select "Other personal or family responsibilities" if he/she was in bereavement, was Help tex caring for his/her spouse, etc. Source: Labour Force Survey (2012), LFI_Q178

LMNL_Q20	Last week, could you have worked if [you had been recalled to work/a suitable job had been offered]?				
	1 Yes 2 No DK, RF				
Universe:	Respondents aged 18 through 64 who did not work during the reference week, nor searched for work in the last 4 weeks or had a job with a future start date, and who wanted to work during the reference week.				
Source:	Labour Force Survey (2012), LFI_Q190 - modified				
LMNL_Q25	What was the main reason you were not available to work last week?				
	 01 Own illness or disability 02 Caring for own children 03 Caring for an elder relative 04 Other personal or family responsibilities 05 Going to school 06 Vacation 07 Already had a job 08 Other DK, RF 				
Universe:	Respondents aged 18 through 64 who did not work during the reference week, nor searched for work in the last 4 weeks or had a job with a future start date, and who wanted to work during the reference week.				
Help text:	Select "Other personal or family responsibilities" in he/she was in bereavement, was caring for his/her spouse, etc.				
Source:	Labour Force Survey (2012), LFI_Q121				
LMNL_END	RMATION				

Job Search - Not working (LSUS)

LSUS_BEG

LSUS_Q01 How many months in total have you been looking for paid work?

INTERVIEWER: If the respondent answers in years this must be recorded as the equivalent number of months. The respondent should be prompted to report the exact number of months if the time spent looking for work is less than two years. Replies of less than a month should be entered as 0.

|_|_| Months (MIN: 0) (MAX: 99)

DK, RF

Respondents aged 18 and older who did not work during the reference week and did look for work in the last Universe: four weeks.

LISA (2012), LSUS_Q01 Source:

LSUS Q05 During the last 4 weeks, about how many hours did you spend on activities related to looking for work?

INTERVIEWER: Please Include time spent looking at job ads, making telephone calls, writing letters, filling deplications, taking job search seminars, attending interviews, etc.

|_|_| Hours (MIN: 0) (MAX: 240)

DK, RF

Universe: Respondents aged 18 and older who did not work during the reference week and did look for work in the last four weeks.

Employment Insurance Coverage Survey (2010), JS_Q03 - modified

LSUS Q10

Source:

Did you look for work outside your community (city, town or village)? (More than 60 km)

1	Yes
2	No
DK, RF	

Universe: Respondents aged 18 and older who did not work during the reference week and did look for work in the last four weeks.

Employment Insurance Coverage Survey (2010), JS_Q05A Source:

1 2 D	
lo	Respondents aged 18 and older who did not work during the reference week, ooked for work in the last four weeks, and who looked for work outside their community.
Source: Er	Employment Insurance Coverage Survey (2010), JS_Q05B
	What is the most important thing that you did in the last four weeks to find work or ind a new job?
<u>11</u>	NTERVIEWER: Show card #09c to respondent.
	 Employment agency (public or private) Contacted employers directly (résumé, visit, call, interview) Looked at job ads Contacted union Internet access or kiosk Organization / networking community Checked with friends or relatives Placed or answered job ads Other OK, RF
	Respondents aged 18 and older who did not work during the reference week and did look for work in the last four weeks.
Source: Er	Employment Insurance Coverage Survey (2010), JS_Q02 - modified
LSUS_END	MATIONCOP

Unemployed and Discouraged Workers (LSUP)

LSUP_BEG

LSUP_Q05 On a scale from 0 to 100, where "0" means that you think there is absolutely no chance and "100" means that you think it is absolutely certain it will happen, what do you think is the percent chance that you will:

Find an acceptable job in the next three months?

REPO INTERVIEWER: Show card #09a for scale. Enter the selected level number.

|_|_| Percentage (MIN: 0) (MAX: 100)

DK, RF

- Respondents aged 18 and older who were unemployed in the reference week and searched for work in Universe: the last four weeks or who are discouraged, marginal workers.
- Employment Insurance Coverage Survey (2010), JS_Q09 modified Source:
- LSUP_Q10 Imagine that you found a job like the one you're looking for at this time. What is the lowest amount of pay, before taxes, that you would be prepared to accept?

INTERVIEWER: Select appropriate time unit.

If necessary, ask: (What is the time	unit	of th	e amount you just reported?)
If necessary, read categories to read	spor	Iden	t.

- 01 Per hour
- 02 Per day
- 03 Per week
- 04 Per two week
- 05 Per month
- 06 Per year
- 07 Minimum wage
- 80 Other
- DK, RF

Universe:

Respondents aged 18 and older who were unemployed in the reference week and searched for work in the last four weeks or who are discouraged, marginal workers.

Help text

 $\mathcal D$ By "before taxes", we mean before deductions for tax, social assistance contributions, and the like. 2. Assume full-time employment (30 hours of work or more per week).

3. For amounts of pay expressed in annual amount, assume full-year, full-time employment (an average of 30 hours of work per week for at least 49 weeks of the year).

4. If the occupation is not full-year or full-time (i.e. teaching, seasonal, consulting), then ask the respondent what he or she would expect to earn for the typical number of hours and/or weeks worked.

Source: New content

LSUP_N11	<u>INTERVIEWER</u> : (Imagine that you found a job like the one you're looking for at this time. What is the lowest amount of pay, before taxes, that you would be prepared to accept?)
	Enter amount.
	_ _ _ _ _ Dollars (MIN: 0) (MAX: 999,999)
	DK, RF
Universe:	Respondents aged 18 and older who were unemployed in the reference week and searched for work in the last four weeks or who are discouraged, marginal workers.
Help text:	 By "before taxes", we mean before deductions for tax, social assistance contributions, and the like. Assume full-time employment (30 hours or more). For amounts of pay expressed in annual amount, assume full-year, full-time employment (an average of 30 hours of work per week for at least 49 weeks of the year). If the occupation is not full-year or full-time (i.e. teaching, seasonal, consulting), then ask the respondent what he or she would expect to earn for the typical number of hours and/or weeks worked.
Source:	New content
LSUP_Q15	Would you move to another location in the province if a suitable job were offered?
	2 No DK, RF
Universe:	Respondents aged 18 and older who were unemployed in the reference week and searched for work in the last four weeks or who are discouraged, marginal workers.
Source:	Survey of Job Opportunities (1994), #20 - modified
LSUP_Q20	Would you move to another province if a suitable job were offered?
	1 Yes 2 No DK, RF
Universe:	Respondents aged 18 and older who were unemployed in the reference week and searched for work in the last four weeks or who are discouraged, marginal workers and who would be willing to move to another location in the province to find work.
Source:	Survey of Job Opportunities (1994), #21

LSUP_Q25	Would you accept a job if it involved a different type of work than what you are currently looking for?
	1 Yes 2 No DK, RF
Universe:	Respondents aged 18 and older who were unemployed in the reference week and searched for work in the last four weeks or who are discouraged, marginal workers.
Source:	New content
LSUP_Q30	Would you accept a job that you felt you were overqualified for?
	 <u>INTERVIEWER</u>: Being "overqualified" is to have a level of education, amount of experience, and/or set of skills or competencies that are beyond what is required in the job's primary tasks. 1 Yes 2 No
	DK, RF
Universe:	Respondents aged 18 and older who were unemployed in the reference week and searched for work in the last four weeks or who are discouraged, marginal workers.
Source:	New content
LSUP_Q35	Would you be willing to retrain to learn new skills or update old ones?
	1 Yes 2 No DK, RF
Universe:	Respondents aged 18 and older who were unemployed in the reference week and searched for work in the last four weeks or who are discouraged, marginal workers.
Source:	Survey of Older Workers (2008), DW_Q09
LSUP_Q40	Why are you unable to retrain?
	INTERVIEWER: Read categories to respondent. Mark all that apply.
NF	Cost Too old to learn new skills Not interested No work nearby 5 Travel, commute 6 Other DK, RF
Universe:	Respondents aged 18 and older who were unemployed in the reference week and searched for work in the last four weeks or who are discouraged, marginal workers and who are unable to retrain or update their skills.
Source:	Survey of Older Workers (2008), DW_Q10

LSUP_Q45 At this time, what would help you most to find a job?

- 01 Skills training (i.e. Computer, language, writing, skilled trades etc.)
- 02 More education (academic)
- 03 Child care assistance
- 04 Work experience
- 05 Job finding clubs
- 06 Resume writing skills
- 07 Moving to another city / region
- 80 Help in starting a business / entrepreneurship training
- 09 Transportation
- 10 Contacts or networking
- Better health / younger / older 11
- 12 More jobs / work available
- 13 Other
- DK, RF
- Respondents aged 18 and older who were unemployed in the reference week and searched for work in the last four weeks or who Universe: discouraged, marginal workers.
- Employment Insurance Coverage Survey (2010), JS_Q10 (answer categories modified, #12 added) Source:

How many job offers have you had since you became unemployed? LSUP_Q50

INTERVIEWER: Enter number of job offers.

Only include serious job offers that would have resulted in employment if the respondent had accepted them. If the respondent has experienced multiple unemployment spells, ask for offers received only during the current spell,

|_|_| Job Offers (MIN: 0) (MAX: 20)

DK, RF

New content

Respondents aged 18 and older who were unemployed in the reference week and searched for Universe: work in the last four weeks or who are discouraged, marginal workers.

Source:

yforme LSUP END

Labour Force Status Vector (LDV1)

LDV1_BEG

LDV1_R20	Now I would like to ask you about your work activity since January 2012.
Universe:	Respondents aged 18 years and older.
Source:	New content
LDV1_Q20	Did you work at a job or business in January 2012?
	New content Did you work at a job or business in January 2012? 1 Yes 2 No DK, RF
Universe:	Respondents aged 18 years and older.
Help text:	 Select "Yes" if the respondent worked at least one day during January of reference year: for pay (i.e., wages, salary, tips or commissions); in self-employment (e.g., business owner-operator, independent contractor, babysitter); without pay for a business or farm owned by a family member living in the same household. Select "No" if in January of reference year the respondent: had a job or business, but was absent for the entire month (on vacation, sick, etc.); did not have a job or business; exclusively did volunteer work, unpaid housework, or unpaid child or senior care.
Source:	Survey of Labour and Income Dynamics (2011), DA_Q015
LDV1_END	RMATION

Labour Force Status Vector Sub-Block (LDV2)

LDV2_BEG

LDV2_Q05	Did you work at a job or business since [month of last unemployment spell]?
	1 Yes 2 No DK, RF
Universe:	Respondents aged 18 and older who were not employed during the interview month and ale reporting an unemployment spell.
Help text:	Select "Yes" if the respondent worked at least one day during the period: - for pay (i.e., wages, salary, tips or commissions); - in self-employment (e.g., business owner-operator, independent contractor, babysitter); - without pay for a business or farm owned by a family member living in the same household.
	Select "No" if the respondent: - had a job or business, but was absent for the entire period (on vacation, sick, etc.); - did not have a job or business; - exclusively did volunteer work, unpaid housework, or unpaid child of senior care.
WFC	RMATION COPY DONOT

LDV2_Q10 What was the first month since [month of last unemployment spell] that you worked?

INTERVIEWER: Show card #20 to respondent.

	02	February 2012
	03	March 2012
	04	April 2012
	05	May 2012
	06	June 2012
	07	July 2012
	08 09	August 2012 September 2012
	10	October 2012
	11	July 2012 August 2012 September 2012 October 2012 November 2012 December 2012 January 2013
	12	December 2012
	13	January 2013
	14	February 2013
	15	March 2013
	16	April 2013
	17	May 2013
	18	June 2013
	19	July 2013
	20	January 2013 February 2013 March 2013 April 2013 June 2013 July 2013 August 2013 Soptember 2013
	21	
	22	October 2013
	23	November 2013
	24	December 2013
	25	January 2014 February 2014
	26 27	March 2014
	27 28	April 2014
	20 29	May 2014
	30	June 2014
	31	July 2014
	32	August 2014
	33	September 2014
	34	October 2014
	35	November 2014
	36	December 2014
	DK, RF	
1.1		
Universe:		lents aged 18 and older who are reporting an unemployment spell but who east one employment spell during the reference period.
Help text:	Select th day.	e first month for which the respondent worked, even if it was only for one
	,	
	For exam	nple: on started working April 28, then the first month worked would be April.
	ii a peisc	
Source:	New cor	ntent

LDV2_Q15	Have you worked every month since [month of last employment spell]?		
	1 Yes 2 No DK, RF		
Universe:	Respondents aged 18 and older who were employed during the interview month and are reporting an employment spell.		
Source:	New content		
LDV2_Q20	What was the first month since [month of last employment spell] that you did not work?		
INTERVIEWER: Show card #20 to respondent.			
wr	WHE: Show Card #20 to respondent. 02 February 2012 03 March 2012 04 April 2012 05 May 2012 06 June 2012 07 July 2012 08 August 2012 09 September 2012 10 October 2012 11 November 2012 13 January 2013 14 February 2013 15 March 2013 16 April 2013 17 May 2013 18 June 2013 19 July 2013 20 August 2013 22 October 2013 23 November 2013 24 February 2014 25 January 2014 26 February 2014 27 March 2014 28 April 2014 29 May 2014 20 July 2014 21 September 2014 22 August 2014 <		
Universe:	Respondents aged 18 and older who were employed during the interview month but who had at least one unemployment spell during the reference period.		
Source:	New content		

LDV2_Q30	Did you have a job that you were absent from in [month of unemployment spell]?	
	1 Yes 2 No DK, RF	
Universe:	Respondents aged 18 and older who had an unemployment spell that lasted one month.	
Source:	New content	
LDV2_Q31	New content Did you have a job that you were absent from between [months of unemployment spell]? 1 Yes 2 No DK P5	
	1 Yes 2 No DK, RF	
Universe:	Respondents aged 18 and older who had an unemployment spell that lasted more than one month.	
Source:	New content	
LDV2_Q35	What was the main reason you were absent from work during that period?	
	 01 Own illness or disability 02 Caring for own children 03 Caring for elder relative (60 years of age or older) 04 Maternity or parental leave 05 Other personal or family responsibilities 06 Vacation 07 Labour dispute (shike or lockout) (Employees only) 08 Temporary layoff due to business conditions (Employees only) 09 Seasonal layoff (Employees only) 10 Casual job no work available (Employees only) 11 Work schedule (e.g., shift work) (Employees only) 12 Self employed, no work available (Self-employed only) 13 Seasonal business (Excluding employees) 14 Other DK, RF 	
Universe:	Respondents aged 18 and older who were absent from a job in an unemployment spell.	
Source:	LISA (2012), LMAM_Q03 - modified	
LDV2_Q40	Did you look for work in [month of unemployment spell]?	
	1 Yes 2 No DK, RF	
Universe:	Respondents aged 18 and older who had an unemployment spell that lasted one month.	
Source:	New content	

LDV2_Q41	Did you look for work at any time between [months of unemployment spell]?
	1 Yes 2 No DK, RF
Universe:	Respondents aged 18 and older who had an unemployment spell that lasted more than one month.
Source:	New content
LDV2_Q45	During which months did you look for work?
	INTERVIEWER: Show card #20 to respondent. Mark all that apply.
wror	01 January 2012 02 February 2012 03 March 2012 04 April 2012 05 May 2012 06 June 2012 07 July 2012 08 August 2012 09 September 2012 10 October 2012 11 November 2012 12 December 2012 13 January 2013 14 February 2013 15 March 2013 16 April 2013 17 May 2013 18 June 2013 19 July 2013 20 August 2013 21 September 2013 22 October 2013 23 November 2013 24 December 2013 25 January 2014 26 February 2014 27 March 2014 28 April 2014 29 May 2014 30 June 2014 31 July 2014 32 August 2014
Universe:	Respondents aged 18 and older who looked for work in an unemployment spell that lasted more than one month.
Source:	New content

LDV2_Q50	What were your usual number of hours worked per week at all jobs in [month of employment spell]?
	INTERVIEWER: Enter number of hours.
	(MIN: 0.0) (MAX: 168.0)
	DK, RF
Universe:	Respondents aged 18 and older who had an employment spell that lasted one month.
Source:	New content
LDV2_Q51	What were your usual number of hours worked per week at all job between [months of employment spell]?
	INTERVIEWER: Enter the number of hours.
	(MIN: 0.0) (MAX: 168.0)
	DK, RF
Universe:	Respondents aged 18 and older who had an employment spell that lasted more than one month.
Source:	New content
LDV2_Q53	Did you usually work more or less than 30 hours per week?
	1 30 hours or more 2 Less than 30 hours DK, RF
Universe:	Respondents aged 18 and older who had an employment spell and did not know or refused to provide the usual number of hours worked per week in that spell.
Source:	New content
LDV2_END	2MA.
LDV2_END	

Last Interview's Job - Update (LMLU)

LMLU_BEG

- LMLU_Q05 Last time we interviewed you (that is, in [month/year of last interview]), you were working for [employer name from last interview]. Is that correct? SETOREPORT
 - 1 Yes 2 No DK, RF
- Universe: Respondents who were employed in the previous interview.

New content Source:

Are you still working for this [business/employer]? LMLU_Q10

- 1 Yes 2 No DK, RF
- Respondents who were employed in the previous interview, and who are currently Universe: employed.

Source: New content

- Is this still your main job? By main job, I mean the job or business at LMLU_Q15 which you worked the most hours last week.
 - 1 Yes 2 No DK, RF

New content

Universe: Respondents who were employed in the previous interview, and who are currently working for the same employer/business.

Source: AFORMA

LMLU Q20 When did you stop working for this [business/employer]? INTERVIEWER: Enter year. If necessary, ask: (In what year?) |_|_| Year (MIN: 2,011) (MAX: 2,014) bow of the second DK, RF Universe: Respondents who were employed in the previous interview, and are not working for the previous employer/business or are currently unemployed. Source: New content LMLU_N21 INTERVIEWER: (When did you stop working for this [business/employer]?) Select month. If necessary, ask: (In what month?) 01 January 02 February 03 March 04 April 05 May 06 June 07 July 80 August 09 September 10 October 11 November 12 December DK, RF Respondents who were employed in the previous interview, and are not working for Universe: the previous employer/business or are currently unemployed. nt-opport New content Source:

LMLU_Q25 Could you tell me the main reason you stopped working at this job? INTERVIEWER: Show card #10 to the respondent. 01 I was dismissed I was laid-off 02 03 It was a temporary job that came to an end 04 I resigned 05 I gave up work for health reasons I took early retirement 06 07 I retired (at, or after, age 60) 80 I gave up work because of family responsibilities or child care 09 I gave up work in order to study 10 I left for some other reason DK, RF Universe: Respondents who were employed in the previous interview and no longer work at that job/business. Source: LISA (2012), LMLJ_Q05 - modified Did you work at a job or business since [month/year job ceased]? LMLU_Q30 1 Yes 2 No DK, RF Respondents who were employed in the previous interview, and who no longer work Universe: for that job/business and are currently unemployed. MFORMATION Source: LMLU_END

Main Job Introduction (LMMI)

LMMI_BEG

LMMI_Q01	In the last week, did you have one job or one business or was there more than one?
	INTERVIEWER: This includes work from which the respondent was temporarily away. If the respondent had one job and one business, this should be marked as "More than one job or business". If the respondent is currently working in a family business without pay, please select "One job or business".
	 One job or business More than one job or
	business DK, RF
Universe:	Respondents who were employed in the reference week.
Source:	LISA (2012), LMMI_Q01
LMMI_R10	The next questions are about the job or business where you worked the most hours last week. If you had two jobs or businesses, where you worked the same amount of time, choose the job or business where you earned the most. We will refer to this as "your current job" or "your current business".
	INTERVIEWER: If the respondent did not work last week, this refers to the job or business he or she usually works in. If the respondent worked for a temporary employment agency, the questions refer to the firm or organization where he or she actually carried out the work.
Universe:	Respondents who had more than one job or business in the reference week, but not due to a change in employers.
Source:	LISA (2012), LMML RIO
LMMI_R15	The next questions are about the job or business where you worked during the last week. We will refer to this as "your current job" or "your current business".
	INTERVIEWER: If the respondent did not work last week, this refers to the job or business he of she usually works in.
, C	The respondent worked for a temporary employment agency, the questions refer to the firm or organization where he or she actually carried out the work.
Universe:	Respondents who had only one job or business in the reference week.
Source:	LISA (2012), LMMI_R15
LMMI_END	

Last Job - Introduction (LMLI)

LMLI_BEG

LMLI_R05 The next questions are about the last job or business you had. This is the job or business you had before you last stopped working.

INTERVIEWER: If the respondent worked for a temporary employment agency, the questions refer to the firm or organization where he or she actually carried out the work.

- Universe: Respondents who did not work during the reference week but who did work during the reference period.
- rep interest For external consultants brought in to advise a firm or organization on specific aspects of its operations, Help text: the questions refer to the firm providing the consultancy services (including the respondent if he or she
- Source:

LMLI_END

Characteristics of Work - General (LMCW)

LMCW_BEG

LMCW_Q10	Were you an employee or self-employed?
	1 Employee 2 Self-employed 3 Working in a family business without pay DK, RF
Universe:	Respondents who worked during the reference week or during the reference period
Source:	LMA3_Q10 (Harmonized content)
LMCW_Q11	Did you have an incorporated business?
	1 Yes 2 No DK, RF
Universe:	Respondents who worked during the reference week or during the reference period, and who are/were self-employed in their job.
Source:	Survey of Labour and Income Dynamics (2010), CH_Q020
LMCW_Q15	What was the name of your business?
	<u>INTERVIEWER</u> : Enter the full name of the business. If there is no business name, enter the respondent's full name.
	(50 spaces)
	DK, RF
Universe:	Respondents who were self-employed during the reference week or during the reference period.
Source:	LMA4 Q11 (Harmonized content)
LMCW_Q20	For whom did you work?
WFC	<u>INTERVIEWER</u> : Enter the full name of the company, business, government department or agency, or person.
	(50 spaces)
	DK, RF
Universe:	Respondents who worked as a paid worker or family worker without pay during the reference week or during the reference period.
Source:	LMA4_Q12 (Harmonized content)

LMCW_Q25 What kind of business, industry or service was this?

INTERVIEWER: Enter a detailed description.

For example: new home construction primary school municipal police wheat farm retail shoe store REPOR food wholesale car parts factory federal government (50 spaces) DK, RF Respondents who worked during the reference week or during the reference period. Universe: LMA4_Q13 (Harmonized content) Source: LMCW_Q30 What was your work or occupation? INTERVIEWER: Enter a detailed description For example: legal secretary plumber fishing guide wood furniture assemble secondary school teache computer programmer (50 spaces DK, RF Universe: Respondents who worked during the reference week or during the reference period. LMA5_Q14 (Harmonized content) Source:

LMCW_Q35	In this work, what were your main activities?
	INTERVIEWER: Enter a detailed description.
	For example: prepared legal documents installed residential plumbing guided fishing parties made wood furniture products taught mathematics developed software
	(50 spaces)
	DK, RF
Universe:	Respondents who worked during the reference week or during the reference period.
Source:	LMA5_Q15 (Harmonized content)
LMCW_Q40	[Excluding overtime, on average, how many paid hours do you usually work per week?/On average, how many hours do you usually work per week?/Excluding overtime, on average, how many paid hours did you usually work per week?/On average, how many hours did you usually work per week?]
	(MIN: 0.0) (MAX: 168.0)
	DK, RF
Universe:	Respondents who worked during the reference week or during the reference period.
Source:	LMA6_Q16 (Harmonized content - modified)
LMCW_END	ANATION

Overtime and hours without pay per week (LMOT)

LMOT_BEG	
LMOT_Q05	How many hours of <u>paid</u> overtime [do/did] you <u>usually</u> work at this job per week?
	<u>INTERVIEWER</u> : This question asks for paid overtime hours worked in a usual week. These are hours worked above their standard paid hours, for remuneration. This remuneration can be at the same rate of their regular hours, or at a higher rate.
	If the respondent works/worked paid overtime in some weeks and not others, then he may report an average of these weeks.
	Non-remunerated overtime hours, such as where time-off-in-lieu of extra pay is received, should be included under extra hours without pay (LMOT_Q10).
	(MIN: 0.0) (MAX: 168.0)
	DK, RF
Universe:	Respondents aged 18 and older who worked during the reference week or during the reference period. Employees only.
Source:	Canadian Household Panel Survey (2008), CEM_Q22 - modified
LMOT_Q10	How many extra hours <u>without bay</u> [do/did] you <u>usually</u> work at this job per week?
	(MIN: 0.0) (MAX: 168.0)
	DK, RF
Universe:	Respondents aged 18 and older who worked during the reference week or during the reference period. Employees only.
Source:	Canadian Household Panel Survey (2008), CEM_Q29 - modified
LMOT_END	K

Job Characteristics - Employee (LMEC)

lmec_beg	
LMEC_Q05	In which year did you start working for your [current/last] employer?
	INTERVIEWER: Enter year.
	_ _ Year (MIN: 1,900) (MAX: 2,014)
	DK, RF
Universe:	Respondents aged 18 and older who worked during the reference week or during the reference period and the employer is different from the last interview. Excludes the self employed.
Help text:	 In the case that the respondent returned to working for an employer after a period in which he/she did not work for that employer, only the most recent episode should be counted, except in the following cases: * When people were temporarily away from their job because of holiday, sickness, maternity leave, sabbatical etc. * When people were temporarily laid off, but received at least 50% of their wage or salary from their employer. In these latter two cases the start of the episode before the temporary break should be indicated. In the case that the formal status of the organisation changed since the respondent started working there, for example as a result of a merger or reorganisation, respondents should report the full period of time he/she has (had) been working for the organisation or part thereof.
Source:	LISA (2012), LMEC_Q05
LMEC_Q10	And in which month? INTERVIEWER: Enter month 01 January 02 February 03 March 04 April 05 May 06 June 07 July 08 August 09 September 10 October 11 November 12 December DK, RF
Universe:	Respondents aged 18 and older who worked during the reference week or during the reference period and the employer is different from the last interview. Excludes the self-employed.

LISA (2012), LMEC_Q10 Source:

LMEC_Q15 How many people [work/worked] for your employer at your place of work? Would that be...?

	<u>INTERVIEWER</u> : Read categories to respondent. This question refers to the geographical location where the job is mainly carried out or based.
	If the respondent works/worked for a temporary employment agency the questions refer to the firm or organization where he or she actually carried out the work.
	11 to 10 people211 to 50 people351 to 250 people4251 to 1,000 people5More than 1,000 peopleDK, RF
Universe:	Respondents aged 18 and older who worked during the reference week or during the reference period. Excludes those who started working in their current job two or more years ago. Excludes the self-employed.
Help text:	For external consultants brought in to advise a firm or organization on specific aspects of its operations, the questions refer to the firm providing the consultancy services (including the respondent if he/she is a freelance consultant).
Source:	LISA(2012), LMEC_Q15
LMEC_Q20	Over the last 12 months, has the number of people working at the place where you work?
	INTERVIEWER: Read categories to respondent.
	1 Increased 2 Decreased 3 Stayed more or less the same DK, RF
Universe:	Respondents aged 18 and older who had a job in the reference week. Excludes the self-employed.
Source:	LISA (2012), LMEC_Q20
LMEC_Q25	Is the place where you work part of a larger firm or organisation? Yes 2 No DK, RF
Universe:	Respondents aged 18 and older who had a job in the reference week. Excludes the self-employed.
Help text:	This can refer to a parent company or to other branches, agencies etc. of a firm that is not related to a single location, e.g. a chain of stores, a university with separate departments or faculties.
Source:	LISA (2012), LMEC_Q25

LMEC_Q30 Do you manage or supervise other employees? Yes 1 2 No DK, RF Universe: Respondents aged 18 and older who had a job in the reference week. Excludes the self-employed. Help text: 1. By "managing or supervising other employees", we mean that a person is in some way responsible for how other employees do their work. 2. This may be either direct, for example overseeing subordinates, assigning tasks or evaluating performance, or indirect, for example designing work schedules or directing the work of lower level managers Source: LISA (2012), LMEC_Q30 How many employees do you supervise or manage directly or indirectly? Would that be...? LMEC_Q35 INTERVIEWER: Read categories to respondent. USET 1 1 to 5 people 2 6 to 10 people 3 11 to 24 people 4 25 to 99 people 5 100 or more people DK, RF Universe: Respondents aged 18 and older who had a job in the reference week and supervised other employees. Excludes the self-employed. Help text: 1. "Directly" refers to a situation in which employees are directly accountable to the respondent. For example, a general manager of a firm may supervise thee managers directly, giving them orders or instructions, and checking to see whether these have been followed. 2. "Indirectly" refers to a situation in which employees are not directly accountable to the respondent, but are accountable to another person who falls under the chain of command of the respondent. For example, if each of the three managers directly opervised by the general manager supervises 10 people, the general manager will supervise 3 people directly plus 30 people indirectly. In this case, the correct answer would be 33 people (25 to 99 people). If the 10 people supervised by the managers each supervise 10 people, 300 people would be added to the total, which would become 333 (100 or more people). Source: LISA (2012), LMEC_Q35 NFORMAT

LMEC_Q40	What kind of employment contract [do/did] you have? [Is/Was] that?
	INTERVIEWER: Read categories to respondent.
	01 A permanent contract 02 A seasonal job 03 A term or contract job 04 A casual job 05 Other temporary jobs 06 An apprenticeship or other training scheme 07 No contract 08 Other DK, RF
Universe:	Respondents aged 18 and older who worked during the reference week or during the reference period. Excludes the self-emplo Excludes unpaid family workers.
Source:	LISA (2012), LMEC_Q40
LMEC_Q45	In your job with your current employer, are you covered by a union contract or collective agreement?
	1 Yes 2 No DK, RF
Universe:	Respondents aged 18 and older who worked during the reference week. Excludes the self-employed. Excludes unpaid family workers.
Source:	Canadian Household Panel Survey (2008), CEM_Q32
LMEC_Q50	How did you find this job?
	INTERVIEWER: If necessary, read categories to respondent.
	 Employment agency (public or private) Contacted employers directly (resumé, visit, call, interview) Looked at job ads Contacted union Internet access or kiosk Organization / networking community Checked with friends or relatives Placed or answered job ads Other DK, RF
Universe:	Respondents aged 18 and older who worked during the reference week, who started working for their current employer within the reference period. Excludes the self-employed. Excludes unpaid family workers.
C	

Source:

Survey on Labour and Income Dynamics, CH_Q030 (modified - response categories from Employee Insurance Coverage Survey, JS_Q02)

LMEC_Q55 [Compared to two years ago/Since you started working for this employer],...

INTERVIEWER: Read categories to respondent. Mark all that apply. An "increase in the complexity of a job" could refer, but is not limited, to: an increase in the overall difficulty of daily tasks, an increase in the level of precision or quality required in outputs, an increase in the level of expertise or depth of understanding needed to do the job.

- 1 has the overall complexity of your job increased?
- 2 have your responsibilities at work increased?
- 3 has the pace of work increased?
- 4 has your pay increased?

5 none of the above DK, RF

wer. Er. Respondents aged 18 and older who worked during the reference week. Excludes the self-employed. Universe:

Source:

LMEC_END

2016-04-14

Job Characteristics - Self-Employed (LMSC)

LMSC_BEG

LMSC_Q05 In which year did you start working in your [current/last] business?

INTERVIEWER: Enter year.

|_|_|_| Year (MIN: 1,900) (MAX: 2,014)

DK, RF

- Respondents aged 18 and older who worked during the reference week or during the reference period and the Universe: business is different from the last interview. Self-employed only.
- 1. In the case that the respondent returned to running a business after a period in which he/she did not run that Help text: business, only the current episode should be counted, except when beeple were temporarily away from their business because of holiday, sickness, maternity leave, sabbatical etc. 2. In the case that the formal status of the business has changed since the respondent started running it, for example as a result of a merger or reorganisation, the respondent should report the full period of time he/she has/had been working in this business or part thereof.

LISA (2012), LMSC_Q05 Source:

LMSC_Q10 And in which month was that?

INTERVIEWER: Enter month.

- 01 January
- 02 February 03
- March 04
- April 05 May
- 06
 - June
- 07 July 08
- August 09 September
- October 10
 - November
 - December
- DK, RF



Source:

Respondents aged 18 and older who were self-employed during the reference week or during the reference period and the business is different from the last interview, and who started working at their business within the reference period.

LISA (2012), LMSC_Q10

LMSC_Q15	[Do/Did] you have employees working for you? Please include family members [working/who worked] paid or unpaid in the business.
	1 Yes 2 No DK, RF
Universe:	Respondents aged 18 and older who were self-employed during the reference week or during the reference period.
Source:	LISA (2012), LMSC_Q15
LMSC_Q20	How many people [do/did] you employ? Would that be?
	INTERVIEWER: Read categories to respondent. This question refers to the geographical location where the work is mainly carried out or based. 1 1 to 10 people 2 11 to 50 people 3 51 to 250 people 4 251 to 1,000 people 5 More than 1,000 people DK, RF
Universe:	Respondents aged 18 and older who were self-employed during the reference week or during the reference period, with employees.
Source:	PIAAC D_Q07b, E_Q07b
LMSC_END	RMATIONCOPYE

Last Job - Not Currently Working (LMLJ)

LMLJ_BEG

LMLJ_Q05 Could you tell me the main reason you stopped working at this job?

INTERVIEWER: Show card #10 to the respondent.

- 01 I was dismissed
- 02 I was laid-off
- 03 It was a temporary job that came to an end
- 04 I resigned
- I gave up work for health reasons 05
- 06 I took early retirement
- 07 I retired (at, or after, age 60)
- 2EPOR I gave up work because of family responsibilities or child care 80
- 09 I gave up work in order to study
- 10 I left for some other reason
- DK, RF

Respondents aged 18 and older who were not working during the reference week but worked as employees or unpaid family workers during the reference period. refere without the second sec Universe:

Source:

LMLJ_END

Amount of Job Flexibility (LMJF)

LMJF_BEG

- LMJF_R05 The next few questions are about the amount of flexibility you have in deciding how you do your job.
- Universe: Respondents aged 18 and older who were employed during the reference week. REPOR
- Source: LISA (2012), LMJF_R01 - modified
- LMJF_Q05 To what extent can you choose or change:

the sequence of your tasks?

INTERVIEWER: Read categories to respondent and show card #07.

ct.

- Not at all 1
- 2 Very little
- 3 To some extent
- 4 To a high extent
- 5 To a very high extent
- DK, RF

Universe: Respondents aged 18 and older who were employed during the reference week.

Source: LISA (2012), LMJF_Q05

1

(To what extent can you choose or change:) LMJF_Q10

how you do your work?

INTERVIEWER: Show card #07 to respondent. If necessary, read categories to respondent.

- Not at all
- 2 Verylittle
- 3 Jo some extent
- 4 Io a high extent 5
- To a very high extent DK, RF



Source:

Respondents aged 18 and older who were employed during the reference week.

LISA (2012), LMJF_Q10

LMJF_Q15 (To what extent can you choose or change:)

the speed or rate at which you work?

INTERVIEWER: Show card #07 to respondent. If necessary, read categories to respondent.

- 1 Not at all
- 2 Very little
- 3

Respondents aged 18 and older who were employed during the reference week. LISA (2012), LMJF_Q15 'o what extent can you choose or change:) .veek. Universe:

Source:

LMJF_Q20 (To what extent can you choose or change:)

your working hours?

INTERVIEWER: Show card #07 to respondent. If necessary, read categories to respondent.

- 1 Not at all
- 2 Very little
- 3 To some extent
- 4 To a high extent
- 5 To a very high extent
- DK, RF

Respondents aged 18 and older who were employed during the reference week. Universe:

J2L NFORMATION LISA (2012), LMJF_Q20 Source:

LMJF_END

Job Educational Requirements (LMJE)

LMJE_BEG

LMJE_Q05 Again referring to your current job: If applying today, what would be the usual educational qualification required, if any, to qualify for your position?

INTERVIEWER: Show card # 08 to respondent.

- 01 No formal education or below grade 6
- 02 Grade 6
- 03 Less than high school diploma
- 04 High school diploma or equivalent
- 05 Trade/vocational certificate
- 06 Apprenticeship certificate
- 07 Non-university certificate or diploma from a college, school of nursing, technical institute
- 08 University certificate or diploma below bachelor's degree
- 09 Bachelor's degree
- 10 University certificate above the bachelor's
- 11 First professional degree (degree in law (LL.B.), medicine (M.D.), dentistry (D.D.S., D.M.D), veterinary medicine (D.V.M.), optometry (O.D.), divinity
- 12 Master's
- 13 Ph.D
- DK, RF
- Universe: Respondents aged 18 and older who were employees or unpaid family workers during the reference week.
- Source: LISA (2012), LMJE_Q05
- LMJE_Q10 Thinking about whether this qualification is necessary for doing your job satisfactorily, which of the following statements would be most true?

INTERVIEWER: Read categories to respondent.

- 1 This level is necessary
- 2 A lower level would be sufficient
- 3 A higher level would be needed
- DK, RF 🧳

Universe:

Respondents aged 18 and older who were employees or unpaid family workers during the reference week.

Source:

LISA (2012), LMJE_Q10

LMJE_Q15 Supposing that someone with this level of qualification were applying today, how much related work experience would they need to get this job? Would that be...?

INTERVIEWER: Read categories to respondent. Exclude internships or work placements that are considered part of formal education. 1 None 2 Less than 1 month 3 1 to 6 months 4 7 to 11 months 5 1 or 2 years 3 years or more 6 where the DK, RF Respondents aged 18 and older who were employees or unpaid family workers during the reference week. Universe: Source: LMJE_END

Self-assessment of skills increase (LMSI)

LMSI_BEG

LMSI_Q01 Thinking about the skills you use on your current job, would you say that your skills have changed over the last two years?

INTERVIEWER: If the respondent has more than one job, ask about the one where he/she works the most hours.

A skill is a combination of knowledge, abilities and personal traits needed to successfully perform a job. It is being expressed in terms of demonstrable, observable, visible, measurable, repeatable behaviours.

We are looking to evaluate the general change in the level of skills used at work, and not one skill in particular.

1 Yes 2 No DK, RF

- Universe: Respondents aged 18 and older who were employed during the reference week.
- Source: New Content

LMSI_Q05 Has your skill level...?

ew content

<u>INTERVIEWER</u>: Read categories to respondent. We are looking to evaluate the general change in the level of skills used at work, and not one skill in particular.

1 **Decreased** (for example, memory is worse so tasks take longer; manual dexterity is not as good as before; generally find it harder to achieve as much as I did before) 2 **Increased somewhat** (for example, I do things a little more quickly; I can do things at a little higher level than I could before; I can do new things)

3 **Increased a lot** (for example, I am much better at my job; I have learned a lot more; I can do many more things, or some new things at a high level) DK, RF

Universe:

Respondents aged 18 and older who were employed during the reference week and who indicated a change in their skill level.

Source:

LMSI_Q10 How did your skill level increase?

INTERVIEWER: Show card #14 to respondent. Mark all that apply.

- 01 Workshops, tutorials and seminars [made available by your employer]
- 02 Computer assisted, correspondence or online training [made available by your employer]
- 03 Self study
- 04 Practice
- 05 Being shown how to perform a task
- 06 Being assigned to work with someone for instruction or guidance
- 07 Reading manuals, training notes or other materials
- Acquiring knowledge or skills relevant to a job through discussions or meetings. 08
- 09 Other training you received outside of your employer
- 10 Formal education
- Other 11
- DK, RF
- , the reference of the second se Respondents aged 18 and older who were employed during the reference week and who indicated an increase in Universe:
- Source:

LMSI_Q15 Which of those activities increased your skill level the most?

INTERVIEWER: Show card #14 to respondent. If necessary, read chosen answer categories in the preceding question.

01 Workshops, tutorials and seminars [made available by your employer]

02 Computer assisted, correspondence or online training [made available by your employer]

- 03 Self study
- 04 Practice
- 05 Being shown how to perform a task
- Being assigned to work with someone for instruction or guidance 06
- Reading manuals, training notes or other materials 07
- 80 Acquiring knowledge or skills relevant to a job through discussions or meetings.
- 09 Other training you received outside of your employer
- Formal education 10
- Other 11
- DK, RF
- ngi Respondents aged 18 and older who were employed during the reference, week and who indicated an increase in Universe: their skill level for more than one reason (at LMSI_Q10).
- Source:

LMSI END

Structured Job-Related Training (LMTR)

LMTR_BEG Over the last two years, have you taken any workshops, tutorials or seminars made LMTR_Q05 available by your employer? 1 Yes 2 No DK, RF Universe: Respondents aged 18 and older who were paid employees during the reference week and who did not indicate a skill level increase from workshops, tutorials and seminars (at LMSI_Q10) over the past two years. Source: New Content LMTR_Q10 Were you offered any? INTERVIEWER: Refers to taking any workshops, tutorials or seminars made available by the employer. 1 Yes 2 No DK, RF Universe: Respondents aged 18 and older who were paid employees during the reference week and who did not take workshops, tutorials, seminars over the past two years. Source: New Content Over the last two years, have you taken any computer assisted, correspondence or LMTR_Q15 online training made available by your employer? 1 Yes 2 No DK, RF Universe: Respondents aged 18 and older who were paid employees during the reference week and who did not indicate a skill evel increase from computer assisted, correspondence or online training made available by their employer (at LMSI_Q10) over the past two years. Source: Content

LMTR_Q20 Were you offered any?

<u>INTERVIEWER</u>: Refers to taking computer assisted, correspondence or online training made available by the employer.

1 Yes 2 No DK, RF

- Universe: Respondents aged 18 and older who were paid employees during the reference week and who did not take computer, correspondence, or an online training over the past two years.
- Source: New Content
- LMTR_Q25 Among the workshops, tutorials or seminars you took, was the most important one a university or college degree course?

<u>INTERVIEWER</u>: Please remind the respondent that we are referring to vorkshops, tutorials or seminars taken during the last two years. If the respondent is having difficulty selecting a training, ask him/her to think of mandatory

trainings, accreditation-required trainings, etc. The most important training could be the one most relevant to the respondent's daily work activities.

1 Yes 2 No DK, RF

- Universe: Respondents aged 18 and older who were poid employees during the reference week and who took workshops, tutorials or seminars, and did not take computer-assisted, correspondence, or online training, over the past two years.
- Source: New Content
- LMTR_Q30 Among the computer assisted, correspondence or online training you took, was the most important one a university or college degree course?

<u>INTERVIEWER</u>: Please remind the respondent that we are referring to computer assisted, correspondence or online training taken during the last two years. If the respondent is having difficulty selecting a training, ask him/her to think of mandatory trainings, accreditation-required trainings, etc. The most important training could be the one most relevant to the respondent's daily work activities.

1 Yes 2 No DK, RF

Universe:

Respondents aged 18 and older who were paid employees during the reference week and who took computer-assisted, correspondence, or online training, and did not take workshops, tutorials or seminars, over the past two years.

Source: New Content

LMTR_Q35 Among the training you took, was the most important one a university or college degree course?

<u>INTERVIEWER</u>: Please remind the respondent that we are referring to workshops, tutorials and seminars and computer assisted, correspondence or online training taken during the last two years.

If the respondent is having difficulty selecting a training, ask him/her to think of mandatory trainings, accreditation-required trainings, etc.

The most important training could be the one most relevant to the respondent's daily work activities.

1 Yes 2 No DK, RF

- Universe: Respondents aged 18 and older who were paid employees during the reference week and who took computer-assisted, correspondence, or online training, and took workshops, tutorials or seminars, over the past two years.
- Source: New Content

LMTR_Q40 Did you take this training during or outside work hours or both?

<u>INTERVIEWER</u>: Please remind the respondent that we are referring to the most important training taken during the last two years.

- 1 During working hours
- 2 Outside working hours

3 During and outside working hours

DK, RF

AFORMATI

- Universe: Respondents aged 18 and older who were paid employees during the reference week and who attended a workshop, a tutorial or seminal and/or a computer-assisted, a correspondence or an online training over the last two years.
- Source: Access and Support to Education and Training Survey (2008), CO_Q07

LMTR_Q45 What were your objectives in taking this training? Was it to...?

INTERVIEWER: Read categories to respondent. Mark all that apply.

	01 Increase your income 02 Avoid losing your job 03 Meet requirements 04 Start your own business 05 Perform better at your job or increase your knowledge 06 Prepare for your first career or find a job 07 Change careers or get a promotion 08 Other DK, RF
Universe:	Respondents aged 18 and older who were paid employees during the reference week and who attended a workshop, a tutorial or seminar and/or a computer-assisted, a correspondence or an online training over the last two years.
Source:	Access and Support to Education and Training Survey (2008), CR2_Q08
LMTR_Q50	How long was the training? (Include only the time actually spent in training sessions.)
	1 Days 2 Hours DK, RF
Universe:	Respondents aged 18 and older who attended a workshop, a tutorial or seminar and/or a computer assisted or a correspondence or an online training over the last two years.
Source:	Workplace and Employee Survey (redesign), 8-36 - modified
LMTR_N51	INTERVIEWER: (How long was the training? (Include only the time actually spent in training sessions.))
	Enter the total number of days.
	(MIN: 0) (MAX: 730)
	DK, RF
Universe:	Respondents aged 18 and older who attended a workshop, a tutorial or seminar and/or a computer assisted or a correspondence or an online training over the last two years.
Source:	Workplace and Employee Survey (redesign), 8_3b
INF	

LMTR_N52	INTERVIEWER: (How long was the training? (Include only the time actually spent in training sessions.))
	Enter the total number of hours.
	(MIN: 0) (MAX: 1,000)
	DK, RF
Universe:	Respondents aged 18 and older who attended a workshop, a tutorial or seminar and/or a computer assisted or a correspondence or an online training over the last two years.
Source:	Workplace and Employee Survey (redesign), 8_3b - modified
LMTR_Q55	Was this training focused on procedures, products, software or equipment unique to your employer?
	1 Yes 2 No DK, RF
Universe:	Respondents aged 18 and older who attended a workshop, a tutorial or seminar and/or a computer assisted or a correspondence or an online training over the fast two years.
Source:	Workplace and Employee Survey (redesign), 8_3c - modified
LMTR_Q60	How useful do you think this training would be if you were to work for another employer in the same industry?
	INTERVIEWER: Read categories to respondent.
	1 Very useful 2 Fairly useful 3 Of little use 4 No use DK, RF
Universe:	Respondents aged 18 and older who attended a workshop, a tutorial or seminar and/or a computer assisted or a correspondence or an online training over the last two years.
Source:	Workplace and Employee Survey (redesign), 8_3d - modified
	SRIV

Employee Pay (LMEP)

LMEP_BEG

LMEP_Q05 What is the easiest way for you to report your usual gross wage or salary for your current job? Would it be ...?

INTERVIEWER: Read answer categories to respondent. Make sure that this is expressed in time units. When people get paid per piece, ask them how long it takes on average to finish a piece of work and specify this in hours. Code 8 "I get no salary or wage at all" could e.g. refer to apprentices where only receive TUSETOR training.

- 01 Per hour
- 02 Per day
- 03 Per week
- 04 Per two weeks
- 05 Per month
- 06 Per year
- 07 **Piece** rate
- 80 I get no salary or wage at
- all
- DK, RF

All respondents who had a job in the reference week. Includes employees only. Excludes unpaid work for family Universe: business.

Source: LISA (2012), LMEP_Q05

LMEP_Q10 Could you please specify how many hours on average it takes to produce one piece?

INTERVIEWER: If finishing a piece takes less than 2 hours, you may enter decimals to specify the minutes as well.

For easy reference: 0.5 is half hour; 0.25 is 15 minutes; 0.10 is approximately 5 minutes; and 0.02 is approximately one minute.

If necessary you can enter 2 decimals. Please use "." as a decimal separator (e.g. 4.50).

(MIN: 0) (MAX: 9,999.99) DK.



4 respondents who had a job in the reference week and reported their wage or salary as piece rate. Includes employees only. Excludes unpaid work for family business.

LISA (2012), LMEP_Q10

LMEP_Q15	What is your usual gross pay [per hour/per day/per week/per two weeks/per month/per year/per piece]? Please give as good an approximation as you can. By gross, we mean before deductions for tax, social assistance contributions, and the like. Please include any regular overtime pay, regular bonuses, tips and commissions. Don't include annual bonuses such as a 13th month or holiday pay.
	INTERVIEWER: If necessary you can enter 2 decimals. Please use "." as a decimal separator (e.g. 4.50).
	(MIN: 0.00) (MAX: 999,999.99)
	DK, RF
Universe:	All respondents who had a job in the reference week and reported wages or salary. Includes employees only. Excludes unpaid work for family business.
Help text:	Holiday pay refers to any pay that is received for annual holidays in addition to usual earnings received when working.
Source:	LISA (2012), LMEP_Q15
LMEP_Q25	Would you be prepared to answer this question if we ask it in broad categories?
	1 Yes 2 No DK, RF
Universe:	All respondents who had a job in the reference week and refused to report wages or salary. Includes employees only. Excludes unpaid work for family business.
Source:	LISA (2012), LMEP_Q25
LMEP_Q30	How much would you estimate your usual gross pay per hour is?
	INTERVIEWER: Show card #05a to the respondent.
	1 Less than \$9 2 \$9 to less than \$14
	3 \$14 to less than \$17 4 \$17 to less than \$25
	5 \$25 to less than \$35
	6 \$35 or more DK, RF
Universe:	All respondents who had a job in the reference week and reported receiving an hourly wage or salary, but did not know or refused to give exact amounts. Includes employees only. Excludes unpaid work for family business. Excludes respondents who refused to report an approximation of their wages or salary.
Help text:	By gross, we mean before deductions for tax, social assistance contributions, and the like. Please include any regular overtime pay, regular bonuses, tips and commissions. Don't include annual bonuses such as a 13th month or holiday pay.
Source:	LISA (2012), LMEP_Q30

LMEP_Q31 How much would you estimate your usual gross pay per day is?

INTERVIEWER: Show card #05b to the respondent.

- 1 Less than \$70
- 2 \$70 to less than \$110
- 3 \$110 to less than \$135
- 4 \$135 to less than \$200 5
- \$200 to less than \$275 \$275 or more
- 6

DK, RF

- All respondents who had a job in the reference week and reported receiving a daily wood a lob in the reference week and reported receiving a daily wood in the reference week and receiving a daily wood in the reference week and receiving a daily wood in the reference week and receiving a daily wood in the reference week and receiving a daily wood in the reference week and receiving a daily wood in the reference week and receiving a daily wood in the reference week and receiving a daily wood in the reference week and receiving a daily wood in the reference week and receiving a daily wood in the reference week and receiving a daily wood in the reference week and receiving a daily wood in the reference week and receiving a daily wood in the reference week and receiving a daily wood in the reference week and receiving a d Universe: know or refused to give exact amounts. Includes employees only. Excludes unpaid work for family business. Excludes respondents who refused to report an approximation of their wages or salary
- By gross, we mean before deductions for tax, social assistance contributions, and the like. Please include any Help text: regular overtime pay, regular bonuses, tips and commissions. Don't include annual bonuses such as a 13th month or holiday pay.
- Source: LISA (2012), LMEP_Q31

LMEP_Q32 How much would you estimate your usual gross pay per week is?

INTERVIEWER: Show card #05c to the respondent

- 1 Less than \$200
- 2 \$200 to less than \$400
- 3 \$400 to less than \$700
- 4 \$700 to less than \$1,000
- 5 \$1,000 to less than \$1,350
- 6 \$1,350 or more
- DK, RF
- All respondents who had a job in the reference week and reported receiving a weekly wage or salary, but did Universe: not know or refused to give exact amounts. Includes employees only. Excludes unpaid work for family business. Excludes espondents who refused to report an approximation of their wages or salary.
- By gross, we mean before deductions for tax, social assistance contributions, and the like. Please include any Help text: regular overtime pay, regular bonuses, tips and commissions. Don't include annual bonuses such as a 13th month or boliday pay.

A (2012), LMEP_Q32 Source:

LMEP_Q33 How much would you estimate your usual gross pay per two weeks is?

INTERVIEWER: Show card #05d to the respondent.

- 1 Less than \$400
- 2 \$400 to less than \$800
- 3 \$800 to less than \$1,400
- 4 \$1,400 to less than \$2,000
- 5 \$2,000 to less than \$2,700
- 6 \$2,700 or more
- DK, RF
- Universe: All respondents who had a job in the reference week and reported receiving a biweekly wage or salary, but did not know or refused to give exact amounts. Includes employees only. Excludes unpaid work for family business. Excludes respondents who refused to report an approximation of their wages or salary.
- Help text: By gross, we mean before deductions for tax, social assistance contributions, and the like. Please include any regular overtime pay, regular bonuses, tips and commissions. Don't include annual bonuses such as a 13th month or holiday pay.
- Source: LISA (2012), LMEP_Q33

LMEP_Q34 How much would you estimate your usual gross pay per month is?

INTERVIEWER: Show card #05e to the respondent.

- 1 Less than \$900
- 2 \$900 to less than \$1,700
- 3 \$1,700 to less than \$2,900 🧹
- 4 \$2,900 to less than \$4,300
- 5 \$4,300 to less than \$5,800
- 6 \$5,800 or more
- DK, RF
- Universe: All respondents who had a job in the reference week and reported receiving a monthly wage or salary or piece rate, but did not know or refused to give exact amounts. Includes employees only. Excludes unpaid work for family business. Excludes respondents who refused to report an approximation of their wages or salary.
- Help text: By gross, we mean before deductions for tax, social assistance contributions, and the like. Please include any regular overfime pay, regular bonuses, tips and commissions. Don't include annual bonuses such as a 13th month or holiday pay.

Source: LISA (2012), LMEP_Q34

LMEP_Q35 How much would you estimate your usual gross pay per year is? INTERVIEWER: Show card #05f to the respondent. 1 Less than \$25,000 2 \$25,000 to less than \$50,000 3 \$50,000 to less than \$75,000 4 \$75,000 to less than \$100,000 5 \$100,000 to less than \$125,000 \$125,000 or more 6 DK, RF All respondents who had a job in the reference week and reported receiving a yearly wage or salary, but did not Universe: know or refused to give exact amounts. Includes employees only. Excludes unpaid work for family business. Excludes respondents who refused to report an approximation of their wages or salary By gross, we mean before deductions for tax, social assistance contributions, and the like. Please include any Help text: regular overtime pay, regular bonuses, tips and commissions. Don't include annual bonuses such as a 13th month or holiday pay. Source: LISA (2012), LMEP_Q35 LMEP_Q40 In addition to your usual pay, do you receive any other payments related to this job, such as annual bonuses, for example a 13th month or holiday pay? 1 Yes 2 No DK, RF All respondents who had a job in the reference week and reported wages or salary. Includes Universe: employees only. Excludes unpaid work for family business. Source: LISA (2012), LMEP_Q40 LMEP_Q45 In total, how much were these additional payments last year? Please think in terms of gross payments. INTERVIEWER If the respondent started the job this year, ask about the expected additional payments _|_| Dollars (MN)(MAX: 1,000,000) DK, RF All respondents who had a job in the reference week and reported wages or salary and other payments related to their job. Includes employees only. Excludes unpaid work for family business.

Source: LISA (2012), LMEP_Q45

LMEP_Q50	Would you be prepared to answer this question if we ask it in broad categories?
	1 Yes 2 No DK, RF
Universe:	All respondents who had a job in the reference week and reported wages or salary and other payments related to their job but refused to give exact amounts. Includes employees only. Excludes unpaid work for family business.
Source:	LISA (2012), LMEP_Q50
LMEP_Q55	How much would you estimate these additional payments were last year? Please think in terms of gross payments. Were they?
	INTERVIEWER: Read categories to respondent.
	1 Less than \$900 2 \$900 to less than \$3,000 3 \$3,000 or more DK, RF
Universe:	All respondents who had a job in the reference week and reported wages or salary and other payments related to their job but did not know or refused to give exact amounts. Includes employees only. Excludes unpaid work for family business. Excludes respondents who refused to report an approximation of their other payments related to their job.
Source:	LISA (2012), LMEP_Q55
LMEP_END	RMATION

Self Employed Pay (LMSP)

LMSP_BEG

LMSP_Q05 What were your total earnings last month from your current business after deducting all business expenses, but before deducting income taxes, social assistance contributions, and the like? INTERVIEWER: In the case of negative earnings, code 0. |_|_|_|_|_| Dollars (MIN: 0) (MAX: 25,000,000) DK, RF All respondents who were self-employed in the reference week. Excludes those ho started working in their Universe: current business more than 12 months ago. LISA (2012), LMSP_Q05 Source: What were your total earnings last year from your current business after deducting all business LMSP_Q10 expenses, but before deducting income taxes, social assistance contributions, and the like? INTERVIEWER: In the case of negative earnings, code 0. |_|_|_|_|_| Dollars (MIN: 0) (MAX: 25,000,000) DK, RF All respondents who were self-employed in the reference week. Excludes those who started working in their current Universe: business in the last twelve months. Source: LISA (2012), LMSP_Q10 LMSP_Q15 Would you be prepared to answer this question if we ask it in broad categories? DK, R Universe: A respondents who were self-employed in the reference week, but refused to give exact amounts of total earnings. LISA (2012), LMSP_Q15 Sou

LMSP_Q20 How much would you estimate your earnings last month were?

INTERVIEWER: Show card #06a to the respondent.

- 1 Less than \$900
- 2 \$900 to less than \$1,700
- 3 \$1,700 to less than \$2,900
- 4 \$2,900 to less than \$4,300
- 5 \$4,300 to less than \$5,800
- 6 \$5,800 or more
- DK, RF
- All respondents who were self-employed in the reference week, but did not know or refused by give exact Universe: amounts of total earnings. Excludes those who started working in their current business more than twelve months ago. Excludes respondents who refused to report an approximation of their total earnings.
- LISA (2012), LMSP_Q20 Source:

LMSP_Q25 How much would you estimate your earnings last year were?

INTERVIEWER: Show card #06b to the respondent.

- 1 Less than \$3,000
- 2 \$3,000 to less than \$10,000
- 3 \$10,000 to less than \$25,000
- 4 \$25,000 to less than \$50,000
- 5 \$50,000 to less than \$75,000
- \$75,000 or more 6
- DK, RF
- Universe: All respondents who were self-employed in the reference week, but did not know or refused to give exact amounts of total earnings. Excludes those who started working in their current business in the last twelve months. Excludes respondents who refused to report on approximation of their total earnings.

1154

Source: LISA (2012), LMSP_Q25 NFORMATION

LMSP_END

Extra Pay in the Last 12 Months (LMEE)

LMEE_BEG

LMEE_Q10 Did you receive any tips, commissions or piecework payments in the past twelve months?

INTERVIEWER: If the current job has lasted less than 12 months, then the question refers to the time since the job started.

1 Yes 2 No DK, RF

- Universe: All respondents aged 18 and older who had a job in the reference week. Includes employees only. Excludes unpaid work for family business.
- Source: Workplace and Employee Survey (2005), 36d

LMEE_Q15 Did you receive any productivity-related bonuses, profit-sharing or profit-related bonuses in the past twelve months?

INTERVIEWER: If the current job has lasted less than 12 months, then the question refers to the time since the job started.

1 Yes 2 No DK, RF

Universe: Respondents aged 18 and older who had a job in the reference week. Includes employees only. Excludes unpaid work for family business.

Source: Workplace and Employee Survey (2005), 36d

LMEE_END CRANATION

Employer or Union Sponsored Pension Plan (LMPP)

LMPP_BEG

LMPP_Q05 In this job, do you participate in: a group RRSP?

INTERVIEWER: A group Registered Retirement Savings Plan (group RRSP) is an arrangement established for employees or members of a professional or trade association. Individual RRSP contracts are registered for each participant and separate accounts are kept for each. Employer contributions are treated as employees' earned income for income tax purposes.

1 Yes 2 No DK, RF

- Universe: Respondents aged 18 and older who had a job in the reference week. Includes employees and self-employed (with an incorporated business) only. Excludes unpaid work for family business.
- Source: Survey of Financial Security (2012), EE_Q14A

LMPP_Q10 (In this job, do you participate in:) a Deferred Profit Sharing Plan (DPSP)?

<u>INTERVIEWER</u>: A DPSP is an arrangement where an employer may share with either all or a designated group of its employees the profits from the employer's business, or from the business of the employer and one or more corporations. Employees are not allowed to contribute.

1 Yes 2 No DK, RF

Universe: Respondents aged 18 and older who had a job in the reference week. Includes employees and self-employed (with an incorporated business) only. Excludes unpaid work for family business.

Source: Survey of Financial Security (2012), EE_Q14B

LMPP_Q15 (In this job, do you participate in:)

an employer or union sponsored pension plan, other than the Canada or Québec Pension Plan?



Respondents aged 18 and older who had a job in the reference week. Includes employees and self-employed (with an incorporated business) only. Excludes unpaid work for family business.

Source: Survey of Financial Security (2012), EE_Q14C

LMPP_Q20 For how many years and months have you been a member of that employer or union sponsored pension plan? Include all time in this plan, even if with a previous employer, any time that was bought back. Exclude periods not covered by the plan (e.g. maternity leave not bought back, temporary layoff, etc.). INTERVIEWER: Please note that this question refers to the employer-sponsored pension plan reported in the preceding question (LMPP_Q15). Enter the number of years. |_|_| Years (MIN: 0) (MAX: 70) DK, RF Universe: Respondents aged 18 and older who had a job in the reference week includes employees and self-employed (with an incorporated business) only who participate in an employer-sponsored pension plan. Excludes unpaid work for family business. Survey of Financial Security (2012), EE_Q15EY Source: LMPP_N21 INTERVIEWER: (For how many years and months have you been a member of that employer or union sponsored pension plan? Include all time in this plan, even if with a previous employer, any time that was bought back. Exclude periods not covered by the plan (e.g. maternity leave not bought back, temporary layoff, etc.).) Enter number of months. If necessary, ask: (And how many months?) |_|_| Months (MIN: 0) (MAX: 12) DK, RF Universe: Respondents aged 18 and older who had a job in the reference week. Includes employees and self-employed (with an incorporated business) only who participate in an employer-sponsored pension plan. Excludes unpaid work for family business. Survey of Financial Security (2012), EE_Q15EM Source

General Skills used at Work (SKSW)

SKSW_BEG

- SKSW_R05 The next questions are about the skills that you [use/used] at work.
- Universe: Respondents aged 18 and older who worked during the reference week or during the reference period.
- Source: Canadian Household Panel Survey (2008), SWK_R01
- How important [is/was] reading comprehension to the performance of your [currentiob/former SKSW_Q05 job]?

INTERVIEWER: Read categories to respondent.

[If the respondent has more than one job, ask about the one where [he/she] works the most hours./If the respondent held more than one job the last time [he/she] worked, ask about the one where [he/she] worked the most hours.]

15

- 1 Not important
- 2 Somewhat important
- 3 Important
- 4 Very important
- 5 **Extremely important**

DK, RF

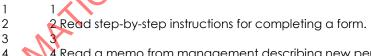
1

DK. RF

7

- Respondents aged 18 and older who worked during the reference week or during the reference period. Universe:
- Canadian Household Panel Survey (2008), SWK Q03 modified Source:
- SKSW_Q10 What level of reading comprehension [is/was] needed to perform your [current job/former job]? Please select a number from 1 to 7.

INTERVIEWER: Show card $\frac{429}{2}$ to the respondent. Enter the selected level number. If the respondent has more than one job, ask about the one where [he/she] works the most hours./If the respondent held more than one job the last time [he/she] worked, ask about the one where [he/she] worked the most hours.]



Read a memo from management describing new personnel policies. 5

6 Read a scientific journal article describing surgical procedures.

Respondents aged 18 and older who worked during the reference week or during the reference period and who indicated that reading comprehension is/was important at their job.

Source: Canadian Household Panel Survey (2008), SWK Q04 - modified

Univer

SKSW_Q15 How important [is/was] <u>writing</u> to the performance of your [current job/former job]?

	<u>INTERVIEWER</u> : Read categories to respondent. [If the respondent has more than one job, ask about the one where [he/she] works the most hours./If the respondent held more than one job the last time [he/she] worked, ask about the one where [he/she] worked the most hours.]
	 Not important Somewhat important Important Very important Extremely important
Universe:	Respondents aged 18 and older who worked during the reference week or during the reference period.
Source:	Canadian Household Panel Survey (2008), SWK_Q05 - modified
sksw_q20	What level of <u>writing</u> [is/was] needed to perform your [current job/former job]? Please select a number from 1 to 7.
	INTERVIEWER: Show card #30 to the respondent. Enter the selected level number. [If the respondent has more than one job, ask about the one where [he/she] works the most hours./If the respondent held more than one job the last time [he/she] worked, ask about the one where [he/she] worked the most hours.]
	 1 2 Take a telephone message. 3 3 4 Write a memo to staff outlining new directives. 5 5 6 Write a novel for publication. 7 7 DK, RF
Universe:	Respondents aged 18 and older who worked during the reference week or during the reference period and who indicated that writing is/was important at their job.
Source:	Canadian Household Panel Survey (2008), SWK_Q06 - modified

SKSW_Q25 How important [is/was] <u>communicating with supervisors, peers and/or subordinates</u> to the performance of your [current job/former job]?

INTERVIEWER: Read categories to respondent.

[If the respondent has more than one job, ask about the one where [he/she] works the most hours./If the respondent held more than one job the last time [he/she] worked, ask about the one where [he/she] worked the most hours.]

- Not important
- 2 Somewhat important
- 3 Important
- 4 Very important
- 5 Extremely important

DK, RF

- Universe: Respondents aged 18 and older who worked during the reference week or during the reference period.
- Source: Canadian Household Panel Survey (2008), SWK_Q07 modified
- SKSW_Q30 What level of <u>communicating with supervisors</u>, <u>peers</u>, <u>or subordinates</u> [is/was] needed to perform your [current job/former job]? Please select a number from 1 to 7.

<u>INTERVIEWER</u>: Show card #31 to the respondent, Enter the selected level number. [If the respondent has more than one job, ask about the one where [he/she] works the most hours./If the respondent held more than one job the last time [he/she] worked, ask about the one where [he/she] worked the most hours.]

- 1 1 2 2 Write brief notes to others
- 3 3
- 4 4 Report the results of a sales meeting to a supervisor.
- 5 5

7

6 6 Create videotoped presentation of a company's internal policies

7 DK, RF

Universe: Respondents aged 18 and older who worked during the reference week or during the reference period and who indicated that communicating is/was important at their job.

Source:

Canadian Household Panel Survey (2008), SWK_Q08 - modified

SKSW_Q35 How important [is/was] mathematics to the performance of your [current job/former job]?

INTERVIEWER: Read categories to respondent.

[If the respondent has more than one job, ask about the one where [he/she] works the most hours./If the respondent held more than one job the last time [he/she] worked, ask about the one where [he/she] worked the most hours.]

- 1 Not important
- 2 Somewhat important
- 3 Important
- 4 Very important
- 5 **Extremely important**

DK, RF

- Universe: Respondents aged 18 and older who worked during the reference week or during the reference period.
- Source: Canadian Household Panel Survey (2008), SWK_Q09 modified

SKSW_Q40 What level of <u>mathematics</u> [is/was] needed to perform your [current job/former job]? Please select a number from 1 to 7.

<u>INTERVIEWER</u>: Show card #32 to the respondent. Enter the selected level number. [If the respondent has more than one job, ask about the one where [he/she] works the most hours./If the respondent held more than one job the last time [he/she] worked, ask about the one where [he/she] worked the most hours.]

- 1
 2 Count the amount of change to be given to a customer
 3
 4 Calculate the square footage of a new home under construction
 5
 6 Develop a mathematical model to simulate and resolve an engineering problem
 7
 7
 DK, RF
- Universe: Respondents aged 18 and older who worked during the reference week or during the reference period and who indicated that mathematics are/were important at their job.

Source: Canadian Household Panel Survey (2008), SWK_Q10 - modified

SKSW_Q45 How important [is/was] manual dexterity to the performance of your [current job/former job]?

INTERVIEWER: Read categories to respondent.

[If the respondent has more than one job, ask about the one where [he/she] works the most hours./If the respondent held more than one job the last time [he/she] worked, ask about the one where [he/she] worked the most hours.]

- 1 Not important
- 2 Somewhat important
- 3 Important
- 4 Very important
- 5 **Extremely important**

DK, RF

where the second Respondents aged 18 and older who worked during the reference week or during the reference period. Universe:

Source:

SKSW_Q50 What level of <u>manual dexterity</u> [is/was] needed to perform your [current job/former job]? Please select a number from 1 to 7.

<u>INTERVIEWER</u>: Show card #33 to the respondent. Enter the selected level number. [If the respondent has more than one job, ask about the one where [he/she] works the most hours./If the respondent held more than one job the last time [he/she] worked, ask about the one where [he/she] worked the most hours.]

- 1 1 Screw a light bulb into a light socket 2 2
- 2 3
- 4 4 Pack oranges in crates as quickly as possible
- 5

3

5

6

6

7 7 Perform open heart surgery with surgical instruments DK, RF

- Universe: Respondents aged 18 and older who worked during the reference week or during the reference period and who indicated that manual dexterity is/was important at their job.
- Source: Canadian Household Panel Survey (2008), SWK_Q14 modified
- SKSW_Q55 How important [is/was] physical strength to the performance of your [current job/former job]?

INTERVIEWER: Read categories to respondent,

[If the respondent has more than one job, ask about the one where [he/she] works the most hours./If the respondent held more than one job the last time [he/she] worked, ask about the one where [he/she] worked the most hours.]

- Not important
- 2 Somewhat important
- 3 Important
- 4 Very important
- 5 Extremely important
- DK, RF

Universe: Respondents aged 18 and older who worked during the reference week or during the reference period.

Source: Canadian Household Panel Survey (2008), SWK_Q15 - modified

What level of physical strength [is/was] needed to perform your [current job/former job]? Please select SKSW_Q60 a number from 1 to 7.

INTERVIEWER: Show card #34 to the respondent. Enter the selected level number. [If the respondent has more than one job, ask about the one where [he/she] works the most hours./If the respondent held more than one job the last time [he/she] worked, ask about the one where [he/she] worked the most hours.] 1 Push an empty shopping cart 1

I	
2	2
3	3
4	4 Pull a 40-pound (18 kg) bag of fertilizer across the lawn
5	5
6	6
7	7 Lift 75-pound (35 kg) bags of cement onto a truck
DK, RF	

ce week o solified with the second se Respondents aged 18 and older who worked during the reference week or during the reference period and who indicated Universe:

Source:

SKSW_END

Job Search - Employed (LSES)

LSES_BEG	
LSES_Q05	At any time in the last 4 weeks have you looked for a new job?
	1 Yes 2 No DK, RF
Universe:	Respondents aged 18 and older who were employed in the reference week.
Source:	DK, RF Respondents aged 18 and older who were employed in the reference week. Canadian Household Panel Survey (2008), EPR_Q05 - modified How long have you been looking for a new job?
LSES_Q10	How long have you been looking for a new job?
	Less than one month 1 to 6 months 3 7 to 12 months 4 1 to 2 years 5 2+ years DK, RF
Universe:	Respondents aged 18 and older who were employed in the reference week and who looked for a new job in the last four weeks.
Source:	New content
LSES_Q15	Why have you been looking for a new job? NTERVIEWER: Show card #09p to respondent. Mark up to 4 answers. 01 Want more work hours 02 Want fewer work hours 03 Want job that better corresponds with qualifications/training 04 Want better paying job 05 Want job closer to home 06 Want better working conditions 07 Want job in another region 08 Worried about losing current job 09 Want to work in language of choice 01 Want a more culturally diverse workplace 12 End of job/contract 13 Dissatisfied with current job 14 Other
Universe:	Respondents aged 18 and older who had a job in the reference week and who looked for a new job in the last four weeks.

Source: National Graduates Survey (2013), LF_Q60 - modified

LSES_Q20	During the last 4 weeks, about how many hours did you spend on activities related to looking for a new job?
	<u>INTERVIEWER</u> : Please include time spent looking at job ads, making telephone calls, writing letters, filling applications, taking job search seminars, attending interviews, etc.
	_ _ Hours (MIN: 0) (MAX: 240)
	DK, RF
Universe:	Respondents aged 18 and older who had a job in the reference week and who looked for a new job in the last four weeks.
Source:	Employment Insurance Coverage Survey (2010), JS_Q03 - modified
LSES_Q25	Did you look for a new job outside your community (city, town or village)? (More than 60 km)
	1 Yes 2 No DK, RF
Universe:	Respondents aged 18 and older who had a job in the reference week and who looked for a new job in the last four weeks.
Source:	Employment Insurance Coverage Survey (2010), JS_005A - modified
LSES_Q30	Did you look for a new job outside your province?
	1 Yes 2 No DK, RF
Universe:	Respondents aged 18 and older who had a job in the reference week, who looked for a new job in the last four weeks, and who looked for a new job outside their community.
Source:	Employment Insurance Coverage Survey (2010), JS_Q05B - modified

LSES_Q35 What is the most important thing that you did in the last four weeks to find a new job?

<u>INTERVIEWER</u>: Show card #09c to respondent.

- 01 Employment agency (public or private)
- 02 Contacted employers directly (résumé, visit, call, interview)
- 03 Looked at job ads
- 04 Contacted union
- 05 Internet access or kiosk
- 06 Organization / networking community
- 07 Checked with friends or relatives
- 08 Placed or answered job ads
- 09 Other
- DK, RF
- Universe: Respondents aged 18 and older who had a job in the reference week and who looked for a new job in the last four weeks.
- Source: Employment Insurance Coverage Survey (2010), JS_Q02 modified
- LSES_Q40 Imagine that you found a job like the one you're looking for at this time. What is the lowest amount of pay, before taxes, that you would be prepared to accept?

INTERVIEWER: Select appropriate time unit.

If necessary, ask: (What is the time unit of the amount you just reported?) If necessary, read categories to respondent:

- 01 Per hour
- 02 Per day
- 03 Per week
- 04 Per two weeks
- 05 Per month
- 06 Per year
- 07 Minimum wage
- 08 Other DK, RF
- Universe:

e: Respondents aged 18 and older who had a job in the reference week and who looked for a new job in the last four weeks.

Help text:

1. By "before taxes", we mean before deductions for tax, social assistance contributions, and the like. 2. Assume full-time employment (30 hours of work or more per week).

3. For amounts of pay expressed in annual amount, assume full-year, full-time employment (an average of 30 hours of work per week for at least 49 weeks of the year).

4. The occupation is not full-year or full-time (i.e. teaching, seasonal, consulting), then ask the respondent what s/he would expect to earn for the typical number of hours and/or weeks worked.

:-----Ne'

New content

LSES_N41	<u>INTERVIEWER</u> : (Imagine that you found a job like the one you're looking for at this time. What is the lowest amount of pay, before taxes, that you would be prepared to accept?)
	Enter amount.
	_ _ _ _ Dollars (MIN: 0) (MAX: 999,999)
	DK, RF
Universe:	Respondents aged 18 and older who had a job in the reference week and who looked for a new job in the last four weeks.
Help text:	 By "before taxes", we mean before deductions for tax, social assistance contributions, and the like. Assume full-time employment (30 hours of work or more per week). For amounts of pay expressed in annual amount, assume full-year, full-time employment (an average of 30 hours of work per week for at least 49 weeks of the year). If the occupation is not full-year or full-time (i.e. teaching, seasonal, consulting), then ask the respondent what s/he would expect to earn for the typical number of hours and/or weeks worked.
Source:	New content
LSES_END	TION COPY DO NOT
MF	JRMATIC

Job Prospects - Employed (LSEP)

LSEP_BEG

LSEP_R05 I would like you to think about your employment prospects over the next 12 months.

Universe: Respondents aged 18 and older who were employed in the reference week.

- Source: Canadian Household Panel Survey (2008), EPR_Q01 modified
- LSEP_Q05 On a scale from 0 to 100, where "0" means that you think there is absolutely no chance and "100" means that you think it is absolutely certain it will happen, what do you think is the percent chance that you will...

leave your job voluntarily in the next year (that is, quit or retire)?

<u>INTERVIEWER</u>: Show card #09a for scale. Enter the selected level number. If the respondent has more than one job, he/she should answer these questions for the job at which he/she worked the most hours during the reference week (week before the interview). These questions are asked of all types of workers (employees, self-employed, and unpaid family workers). The wording of these questions may seem more relevant for employees. Please ask self-employed respondents and unpaid family workers to answer as best they can.

|_|_| Percent (MIN: 0) (MAX: 100)

DK, RF

- Universe: Respondents aged 18 and older who were employed in the reference week.
- Source: Canadian Household Panel Survey (2008), EPR_Q01 modified
- LSEP_Q10 What do you think is the percent chance that you will...

lose your job during the next year (that is, get laid off or fired or not have your contract renewed)?

INTERVIEWER. Show card #09a for scale. Enter the selected level number.

Percent (MIN: 0) (MAX: 100)



Respondents aged 18 and older who were employed in the reference week.

Source: Canadian Household Panel Survey (2008), EPR_Q02 - modified

LSEP_R15 Suppose you were to lose your job this week.

- Universe: Respondents aged 18 and older who were employed in the reference week.
- Source: Health Retirement Survey (2010), P015 modified

Univers

LSEP_Q15 On the same 0 to 100 scale, what do you think is the percent chance that you will...

> find and accept a job comparable to your current job, in terms of wages and benefits, within the next three months?

MFORMATION COPY DO NOT USE TO REPORT INTERVIEWER: Show card #09a for scale. Enter the selected level number.

Universe:

Source:

LSEP_END

2016-04-14

Classification of Retirement (RECR)

RECR_BEG	
RECR_Q01	At this time, do you consider yourself to be?
	INTERVIEWER: Read categories to respondent.
	 Completely retired Partly retired Not retired DK, RF Respondents aged 45 and older.
Universe:	Respondents aged 45 and older.
Source:	Canadian Community Health Survey - Healthy Aging (2008), RET_Q01 - modified
RECR_Q05	Have you ever retired from a job?
	1 Yes 2 No DK, RF
Universe:	Respondents aged 45 and older who are partly or not retired.
Source:	Canadian Community Health Survey - Healthy Aging (2008), RET_Q02
RECR_Q10	After retirement, some people return to work and later retire again. Have you retired more than one time?
	1 Yes 2 No DK, RF
Universe:	Respondents aged 45 and older who are currently retired or who have ever retired from a job.
Source:	Canadian Community Health Survey - Healthy Aging (2008), RET_Q03
RECR_Q20	In what year did you [last] retire?
	INTERVIEWER: Enter year.
, MARC	_ _ _ Year (MIN: 1,900) (MAX: 2,014)
	DK, RF
Universe:	Respondents aged 45 and older who are currently retired or who have ever retired from a job.
Source:	New content

Planned Retirement Age (REPA)

REPA BEG

At what age do you plan to [completely] retire? REPA_Q05

INTERVIEWER: Enter age. If the respondent has no intention to retire, OREPOR enter the number 131.

|_|_| Age (MIN: 45) (MAX: 131)

DK, RF

Universe: Respondents aged 45 and older who are partly or not retired.

Survey of Older Workers, CE_Q04 - modified Source:

Are you financially preparing for your retirement either on your own or REPA_Q10 through an employer pension plan?

1	Yes
2	No
DK. RF	

Universe: Respondents aged 45 and older who are partly on not retired and do intend to retire.

Canadian Financial Capability Survey (2008), PP_Q01 Source:

REPA Q15 Are there any particular reasons why you are not planning for your retirement?

INTERVIEWER: Mark up to three responses.

- 01 Don't have a job, haven't worked long enough
- Can't afford to, don't earn enough, income too low 02
- 03 Too many debts, bills, financial commitments
- Am relying on government pension (CPP/QPP/OAS/GIS) 04
- 05 Am relying on partner's pension (including ex-partner)
- 06 Am relying on a future inheritance
- Am relying on financial support from family 07
- Don't think about it, haven't got around to it 08
 - Don't think I'll live that long
 - Waiting to get a job with a pension plan
 - I'm young, lots of time
- Other reason 12

DK, RF

09

0 11

Universe: Respondents aged 45 and older who are partly or not retired, do intend to retire, and are not planning financially for their retirement.

Source: Canadian Financial Capability Survey (2008), RP_Q06

REPA_Q20 What do you think will be <u>your</u> primary source of income in retirement?

INTERVIEWER: Show card #10a to respondent.

This refers to the respondent's personal source of income, not for that of the household.

- 01 Canada Pension Plan / Quebec Pension Plan
- 02 Old Age Security (OAS)
- 03 Guaranteed Income Supplement (GIS)
- 04 Occupational or workplace pension plan benefits
- 05 Medical or disability pension
- 06 Personal retirement savings plan benefits (RRSP, RSP)
- 07 Retirement Income Funds (including RRIF, LRIF, and Life Income Funds)
- 08 Use an inheritance
- 09 Rely on financial support from my family
- 10 Draw an income from your own (or your partner's) business
- 11 Earnings from employment in retirement
- 12 Other source
- DK, RF

Universe: Respondents aged 45 and older who are partly or not retired and do intend to retire.

- Source: Canadian Financial Capability Survey (2008), RP_Q07 modified
- REPA_Q25 Taking all of the various sources of retirement income into account for <u>your household</u> (including government sources as well as personal and occupational pensions and provisions), how adequate do you think <u>your household income</u> in retirement will be to maintain your standard of living? Will it be...?

INTERVIEWER: Read answer categories to respondent.

- 1 More than adequate
- 2 Adequate
- 3 Barely adequate
- 4 Inadequate
- 5 Very inadequate
- DK, RF

Universe:

e: Respondents aged 45 and older who are partly or not retired and do intend to retire.

Source:

REPA EN

Canadian Financial Capability Survey (2008), RP_Q08 - modified (answer categories from Canadian Community Health Survey - Healthy Aging (2008), RPL_Q08)

Factors Affecting the Timing of Retirement (REFT)

REFT_BEG

REFT_Q05 Which of the following factors affected the timing of your retirement?

INTERVIEWER: Show card #10b to the respondent. Mark all that apply.

- 01 Layoff, plant or business closure, downsizing
- 02 Personal health or disability issues
- 03 Health or disability issues of partner or spouse
- 04 Financial readiness
- 05 Lack of job satisfaction
- 06 Mandatory retirement policy
- 07 Qualified for pension
- 08 Employer offered special incentives to retirement
- 09 Wished to pursue hobbies or other activities of personal interest
- 10 An agreement with spouse or partner
- 11 Other factor
- DK, RF
- Universe: Respondents aged 45 and older who are retired or who have ever retired from a job.
- Source: Survey of Older Workers (2008), question RR_Q01a-e, answers mixed sources

REFT_Q10 Which of those factors played the most important role?

INTERVIEWER: Show card #10b to the respondent. If necessary, read chosen answer categories in the preceding question

- 01 Layoff, plant or business closure, downsizing
- 02 Personal health or disability issues
- 03 Health or disability issues of partner or spouse
- 04 Financial readiness
- 05 Lack of job satisfaction
- 06 Mandatory retirement policy
- 07 Qualified for pension
- 08 Employer offered special incentives to retirement
- 09 Wished to pursue hobbies or other activities of personal interest
- 10 NAn agreement with spouse or partner
- 1) Other factor



Respondents aged 45 and older who are retired or who have ever retired from a job, and who indicated more than one factor affecting the timing of their retirement.

New content

DK,

REFT_Q15 Would you say your retirement was voluntary; that is, you retired when you wanted to?

1 Yes 2 No DK, RF

MFORMATION COPY DO NOT USE TO PERPORT Universe: Respondents aged 45 and older who are retired or who have ever retired from a job.

Source:

Factors Affecting Work After Retirement (REFW)

REFW_BEG

REFW_Q05	Did you work following your retirement?	
	1 Yes 2 No DK, RF	
Universe:	Respondents aged 45 and older who are retired or who have ever retired from a job.	
Source:	New content	
REFW_Q10	Did you search for work following your retirement?	
	1 Yes 2 No DK, RF	
Universe:	Respondents aged 45 and older who are retired or who have ever retired from a job.	
Source:	New content	
REFW_Q15	Which of the following factors contributed to your decision to continue [working/searching for work] after your retirement?	
	INTERVIEWER: Show card #10c to the respondent. Mark all that apply.	
	 Financial consideration Caregiving duties were no longer required Improvement in your health Liked working/being active Interesting work opportunity Preferred gradual retirement Wanted to make a contribution Wanted a challenge Did not like retirement or not ready to retire Other reason DK, RF 	
Universe:	Respondents aged 45 and older who are retired or who have ever retired from a lob, and who have worked or searched for work after their retirement.	
Source:	New content	

REFW_Q20 Which of those factors played the most important role?

INTERVIEWER: Show card #10c to the respondent. If necessary, read chosen answer categories in the preceding question.

- 01 Financial consideration
- 02 Caregiving duties were no longer required
- 03 Improvement in your health
- Liked working/being active 04
- 05 Interesting work opportunity
- Preferred gradual retirement 06
- 07 Wanted to make a contribution
- 80 Wanted a challenge
- 09 Did not like retirement or not ready to retire
- 10 Other reason

DK, RF

- were of continue. Respondents aged 45 and older who are retired or who have ever retired from a job, and who Universe: indicated more than one factor affecting their decision to continue working or searching for work
- Source:

REFW_END

REPOR

Evaluation of Retirement Standard of Living (RESL)

RESL_BEG

RESL_Q05 Compared to your expectations before you retired, how would you describe your financial standard of living in retirement?

INTERVIEWER: Read categories to respondent.

- Much better than expected 1
- 2 Better than expected
- 3 As expected
- Not as good as expected 4
- 5 Much worse than expected

DK, RF

- All respondents aged 45 and older who are partly or completely retired. Universe:
- Source: Canadian Financial Capability Survey (2008), RP_Q10
- Is your retirement income sufficient to comfortably cover your living RESL_Q10 expenses?
 - 1 Yes 2 No DK, RF
- Universe: All respondents aged 45 and older who are partly or completely retired.
- ok Jability Sur John Marine Ma Canadian Financial Capability Survey (2008), RP_Q11 Source:

RESL_END

REPOR

Pension-In-Pay (FIPP)

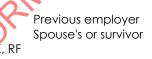
FIPP_BEG

- FIPP_Q05 Are you <u>currently</u> receiving benefits from an employer pension plan? (This does not include benefits of any kind from the Canada or Québec Pension Plan).
 - 1 Yes 2 No DK, RF

Universe: Respondents aged 45 and older.

- Help text: Employer or union sponsored pension plan (EPP): an EPP is a definite arrangement established as a continuing contract by an employer or group of employers or by a union with employers to provide a lifetime income to retired employees for the service they have provided. These are also referred to as registered pension plans (RPPs) because they are registered with the Canada Revenue Agency. Contribution from the employer is mandatory.
- Source: Survey of Financial Security (2012), IP_Q02
- FIPP_Q10 Are you receiving benefits from more than one employer pension plan?
- Yes 1 2 No DK, RF Universe: Respondents aged 45 and older and who are receiving benefits from an employer pension plan. Survey of Financial Security (2012), IP_Q03 Source: FIPP_R15 The following questions are about the largest pension you are receiving. Universe: Respondents aged 45 and older and who are receiving benefits from more than one employer pension plan. Source: Survey of Financial Security (2012), IP_R04
- FIPP_Q1 Is this pension benefit from a previous employer or is it a spouse's or survivor benefit?

Respondents aged 45 and older and who are receiving benefits from at least one employer pension plan.



Universe:

Source:

Survey of Financial Security (2012), IP_Q04

FIPP_Q20 What is the total monthly amount of this pension benefit? |_|_|_| Dollars (MIN: 0) (MAX: 99,995) DK, RF ro REPORT Universe: Respondents aged 45 and older who are receiving benefits from at least one employer pension plan. Source: Survey of Financial Security (2012), IP_Q08A FIPP_Q2 Is that gross or net? 5 1 Gross 2 Net DK, RF Respondents aged 45 and older and who are receiving benefits from at least one Universe: r. . social assis _Q08B CORMANION employer pension plan. By gross, we mean before deductions for tax, social assistance contributions, and the Help text: Source: FIPP_END

Deferred Pension Plans (FIDP)

FIDP_BEG

FIDP_Q05 Have you ever participated in an employer-sponsored pension plan? Do not consider the Canada or Québec Pension Plan, a group RRSP, or a Deferred Profit Sharing Plan.

1 Yes 2 No DK, RF

- Universe: Respondents aged 45 years and older who were not employed in the reference week and who are not currently receiving a pension.
- Help text: Tag: Employer pension plan (EPP) An EPP is a definite arrangement established as a continuing contract by an employer or group of employers or by a union with employers to provide a lifetime income to retired employees for the service they have provided. Contribution from the employer is mandatory.

Group RRSP

A group RRSP is an arrangement established for employees or members of a professional or trade association. Individual RRSP contracts are registered for each participant and separate accounts are kept for each. Employer contributions are treated as employees' earned income for income tax purposes.

Deferred Profit Sharing Plan (DPSP) A DPSP is an arrangement where an employer may share with either all or a designated group of its employees the profits from the employer's business, or from the business of the employer and one or more corporations. Employees are not allowed to contribute.

- Source: Survey of Financial Security (2012), HH_Q02 modified
- FIDP_Q10 Other than a pension plan you may have already mentioned, in the past did you belong to any other employer pension plans? Do not consider the Canada or Québec Pension Plan, a group RRSP, or a Deferred Profit Sharing Plan.

1 2	Yes No	~
DK, RF		

Universe:

Respondents aged 45 years and older who were employed during the reference week or who are currently receiving a pension.

Help text:

lag: Employer pension plan (EPP)

An EPP is a definite arrangement established as a continuing contract by an employer or group of employers or by a union with employers to provide a lifetime income to retired employees for the service they have provided. Contribution from the employer is mandatory.

Group RRSP

A group RRSP is an arrangement established for employees or members of a professional or trade association. Individual RRSP contracts are registered for each participant and separate accounts are kept for each. Employer contributions are treated as employees' earned income for income tax purposes.

Deferred Profit Sharing Plan (DPSP)

A DPSP is an arrangement where an employer may share with either all or a designated group of its employees the profits from the employer's business, or from the business of the employer and one or more corporations. Employees are not allowed to contribute.

Source: Survey of Financial Security (2012), HH_Q02

FIDP_Q15 To how many such employer pension plans did you previously belong?

<u>INTERVIEWER</u>: If the respondent is currently employed and participating in an employer-sponsored pension plan, please ask the respondent not to include it.

|_|_| Pension Plans (MIN: 1) (MAX: 10)

DK, RF

- Universe: Respondents aged 45 years and older who previously belonged to an employer pension plan
- Source: Survey of Financial Security (2012), HH_Q03

FIDP_R20 The next questions refer to the plan to which you belonged the longest,

- Universe: Respondents aged 45 years and older who previously belonged to more than one employer pension plan and who are not currently receiving a pension.
- Source: Survey of Financial Security (2012), HH_R04

FIDP_Q20 Are you currently receiving benefits from this plan?

- 1 Yes 2 No DK, RF
- Universe: All respondents aged 45 years and older who previously belonged to an employer pension plan.
- Source: Survey of Financial Security (2012), HH_Q04
- FIDP_Q25 When you left this plan, what happened to the funds that had accumulated in it? Were they...?

INTERVIEWER: Read categories to respondent. Mark all that apply.

- Left in the plan
- 2 Transferred to a new employer pension plan
- 3 Transferred to an RRSP (including LIRA)
- 4 **Returned in a lump sum**
- 5 Other DK.RF

1

Universe:

Help

Respondents aged 45 years and older who previously belonged to an employer pension plan and are not currently receiving benefits from the plan to which they belonged the longest.

Tag: Registered Retirement Saving Plan (RRSP)

The Registered Retirement Savings Plan (RRSP) is one of the most common form of retirement saving accounts held by Canadians.

LIRAs (Locked-in Retirement Accounts). LIRAs are similar to RRSPs except that the money originates from a registered pension plan (RPP) and it cannot generally be accessed until retirement.

Source: Survey of Financial Security (2012), HH_Q05 - modified

FIDP_END

Family Origins (FOLA)

FOLA_BEG	
FOLA_R05	The following questions ask about your family when you were growing up.
Universe:	Respondents aged 18 years old and older.
Source:	General Social Survey - Family (2011), GU_R110
FOLA_Q05	When you were born, were you living with either both of your birth parents or both of your adoptive parents in the same household?
	INTERVIEWER: If the respondent was living with same sex parents, enter "Yes". An adoptive parent is someone who completed the legal adoption process for the respondent.
	DK, RF
Universe:	Respondents aged 18 years old and older.
Source:	New content
FOLA_Q10	Were you living in a shared living arrangement between your birth parents or adoptive parents at birth?
Universe:	2 No DK, RF Respondents aged 18 years old and older who were not living with both parents in the same household at birth.
Source:	New content
FOLA_Q15	With whom were you living at birth?
MF	INTERVIEWER: If necessary, read categories to respondent.1Birth or adoptive mother and her partner/spouse2Birth or adoptive father and his partner/spouse3Birth or adoptive mother only / no partner/spouse4Birth or adoptive father only / no partner/spouse5Another family member(s) or relative(s) (such as grand-parents, uncle/aunt, etc.)6Crown ward / Ward of the state / foster home7OtherDK, RF
Universe:	Respondents aged 18 years old and older who were not living with both parents at birth in the same household nor in a shared living arrangement.
Source:	New content

FOLA_Q20 Why were you not living with both of your parents? Was it because...?

INTERVIEWER: Read categories to respondent.

	1 Your parents never lived together 2 Your parents separated or divorced before your birth 3 One or both parents died before your birth 4 You did not know who your parents were at that time 5 Of any other reason DK, RF Volume
Universe:	Respondents aged 18 years old and older who were not living with both parents at birth in the same household nor in a shared living arrangement.
Source:	New content
FOLA_Q25	What kind of relationship did your parents have? Were they?
	INTERVIEWER: Read categories to respondent.
	Married Living together in a common-law relationship Neither DK, RF
Universe:	Respondents aged 18 years old and older who were living with both parents at birth.
Source:	General Social Survey - Family (2011), GU_Q190-modified
FOLA_Q30	Were you living with both your parents in the same household around the time you were 15 years old?
	1 Yes 2 No DK, RF
Universe:	Respondents aged 18 years old and older who were living with both parents at birth.
Source:	New content
MF	SRMM

FOLA_Q35 At 15 years old, with whom were you living?

	INTERVIEWER: A "shared living arrangement" can be formal between parents, informal between parents, court ordered or court ordered in progress. Someone in a shared living arrangement can also be living with the parents' new spouses/partners. If the respondent is having difficulty choosing a response, ask him/her to select the answer s/he believes best represents his/her life at that time.
	 Both birth or adoptive parents Both birth or adoptive parents in a shared living arrangement Birth or adoptive mother and her partner/spouse Birth or adoptive father and his partner/spouse Birth or adoptive mother only / no partner/spouse Birth or adoptive father only / no partner/spouse Birth or adoptive father only / no partner/spouse Birth or adoptive father only / no partner/spouse Crown ward / Ward of the state / foster home Lived at an institution (e.g., boarding school, youth detention centre, group home) Other
Universe:	All respondents aged 18 years old and older who were not living with both parents at birth or who were but not at age 15.
Source:	New content
FOLA_Q40	Why were you not living with both your parents at 15 years old? Was it because?
	INTERVIEWER: Read categories to respondent.
	1Your parents separated or divorced2One or both parents died3Of any other reasonDK, RF
Universe:	Respondents aged 18 years old and older who were living with both parents at birth but not at age 15.
Source:	New content
FOLA_Q45	In what year did this occur?
	<u>INTERVIEWER</u> : Enter year of divorce or separation. If separated more than once, use last time separated. If divorced, use the date of the divorce.
17th	_ _ _ Year (MIN: 1,900) (MAX: 2,014)
	DK, RF
Universe:	Respondents aged 18 years old and older who were living with both parents at birth but not at age 15 due to the parents' separation or divorce.
Source:	General Social Survey - Family (2011), PA_Q240 and Q340 combined

FOLA_Q50 In what year did this occur?

INTERVIEWER: Enter year of parent's death. If both parents died, use year of first parent's death.

|_|_| Year (MIN: 1,900) (MAX: 2,014)

DK, RF

DK. RF Respondents aged 18 years old and older who were living with both parents at birth but no rate is 15 urce: New content LA_END New content Universe:

Source:

FOLA_END

2016-04-14

Current marriage (FHM0)

FHM0 BEG FHM0_R05 The next questions are about marriages and common-law partnerships. Universe: Respondents aged 18 years and older. TUSE TOREPORT Source: General Social Survey - Family (2011), MA0_R102 FHM0_Q05 What is your current legal marital status? Are you : **INTERVIEWER:** Read categories to respondent. 1 Never legally married (single) 2 Legally married (and not separated) 3 Separated but still legally married 4 Divorced 5 Widowed DK, RF Universe: Respondents aged 18 years and older. General Social Survey - Family (2011), MA0_Q102 Source: Have you ever lived with a common-law partner, even if it was for less FHM0_Q10 than 1 year? 1 Yes 2 No DK. RF Universe: Respondents aged 18 years and older. Help text: "Common-law partners" refer to two people who live together as a couple but who are not legally married. There is no minimum time requirement for the co-habitation period. They must share the same usual residence, although there may be another residence elsewhere. Source: General Social Survey - Family (2011), MA0_Q108 FHM0 Q15 In what month and year did you separate (from the spouse you are still married to)? NTERVIEWER: Enter year. If necessary, ask: (In what year?) If respondent experienced more than one separation with current spouse, enter month when last separation happened. |_|_| Year (MIN: 1,900) (MAX: 2,014) DK, RF Universe: Respondents aged 18 years and older who are currently separated. Source: General Social Survey - Family (2011), MA0_Q109Y

FHM0_N16	INTERVIEWER: Enter month. If necessary, ask: (In what month?)
	01January02February03March04April05May06June07July08August09September10October11November12DecemberDK, RFE
Universe:	Respondents aged 18 years and older who are currently separated.
Source:	General Social Survey - Family (2011), MA0_Q109M
FHM0_Q18	How old were you when you separated from your current spouse?
	_ _ Age (MIN: 10) (MAX: 130) DK, RF
Universe:	Respondents aged 18 years and older who are currently separated and did not know or refused to provide the year when the separation occurred.
Source:	General Social Survey - Family (2011), MA0_Q110
FHM0_N19	INTERVIEWER: Does this respondent have a spouse in this household who already answered questions about the current marriage?
	DK, RF
Universe: Source:	Respondents aged 18 years and older who are currently married. New content
FHM0_Q20	In what month and year were you married?
	INTERVIEWER: Enter year. If necessary, ask: (In what year?)
	_ _ Year (MIN: 1,900) (MAX: 2,014)
	DK, RF
Universe:	Respondents aged 18 years and older who are currently married or separated.
Source:	General Social Survey - Family (2011), MA0_Q111Y

FHM0_N21	INTERVIEWER: Enter month. If necessary, ask: (In what month?)
	01 January 02 February 03 March 04 April 05 May 06 June 07 July 08 August 09 September 10 October 11 November 12 December DK, RF
Universe:	Respondents aged 18 years and older who are currently married or separated.
Source:	General Social Survey - Family (2011), MA0_Q111M
FHM0_Q23	How old were you when you were married?
	_ _ Age (MIN: 10) (MAX: 130) DK, RF
Universe:	Respondents aged 18 years and older who are currently married or separated and did not know or refused to provide the year when they married.
Source:	General Social Survey - Family (2011), MA0_Q112
FHM0_Q25	Did you and your spouse live in a common-law relationship before entering into this marriage?
	1 Yes 2 No DK, RF
Universe:	Respondents aged 18 years and older who are currently married or separated.
Source:	General Social Survey - Family (2011), MA0_Q150
source:)`

FHM0_Q30	In what month and year did you and that spouse begin to live together?
	INTERVIEWER: Enter year. If necessary, ask: (In what year?)
	_ _ _ Year (MIN: 1,900) (MAX: 2,014)
	DK, RF
Universe:	Respondents aged 18 years and older who are currently separated and lived common-law with their spouse prior to the marriage.
Source:	General Social Survey - Family (2011), MA0_Q160Y
FHM0_N31	INTERVIEWER: Enter month. If necessary, ask: (In what month?)
	01 January 02 February 03 March 04 April 05 May 06 June 07 July 08 August 09 September 10 October 11 November 12 December DK, RF
Universe:	Respondents aged 18 years and older who are currently separated and lived common-law with their spouse prior to the marriage.
Source:	General Social Survey - Family (2011), MA0_Q160M
FHM0_Q33	How old were you when you and that spouse began to live together?
	_ _ Age (MIN: 10) (MAX: 130) DK, RF
Universe:	Respondents aged 18 years and older who are currently separated and lived common-law with their spouse prior to the marriage but who did not know or refused to provide the year when they began to live common-law.
Source:	General Social Survey - Family (2011), MA0_Q161

FHM0_Q35	In what month and year did you and your current spouse begin to live together?
	INTERVIEWER: Enter year. If necessary, ask: (In what year?)
	_ _ _ Year (MIN: 1,900) (MAX: 2,014)
	DK, RF
Universe:	Respondents aged 18 years and older who are currently married and lived common-law with their spouse prior to the marriage. General Social Survey - Family (2011), MA0_Q162Y INTERVIEWER: Enter month. If necessary, ask: (In what month?)
Source:	General Social Survey - Family (2011), MA0_Q162Y
FHM0_N36	INTERVIEWER: Enter month. If necessary, ask: (In what month?)
Universe:	01 January 02 February 03 March 04 April 05 May 06 June 07 July 08 August 09 September 10 October 11 November 12 December DK, RF Respondents aged 18 years and older who are currently married and lived common-law with their spouse prior to the marriage.
Source:	General Social Survey - Family (2011), MA0_Q162M
FHM0_Q38	How old were you when you and your current spouse began to live together? _ _D Age (MIN: 10) (MAX: 130) DK, RF
Universe:	Respondents aged 18 years and older who are currently married and lived common-law with their spouse prior to the marriage but did not know or refused to provide the year when they began to live common-law.
Source:	General Social Survey - Family (2011), MA0_Q163

FHM0_Q40	Is this your first marriage?
	1 Yes 2 No DK, RF
Universe:	Respondents aged 18 years and older who are currently married or separated.
Source:	General Social Survey - Family (2011), MA0_Q220
FHMO_END	General Social Survey - Family (2011), MA0_0220

DON

First marriage (FHM1)

FHM1_BEG

FHM1_Q05 In what month and year was your first marriage?

INTERVIEWER: Enter year. If necessary, ask: (In what year?)

|_|_| Year (MIN: 1,900) (MAX: 2,014)

DK, RF

REPOR Respondents aged 18 years and older who are currently divorced, widowed, or Universe: have been married more than once.

General Social Survey - Family (2011), MA1_Q110Y Source:

INTERVIEWER: (In what month and year was your first marriage?) FHM1_N06

Select month. If necessary, ask: (In what month?)

- 01 January
- 02 February
- 03 March
- 04 April
- 05 May
- 06 June
- 07 July
- August 08
- 09 September
- 10 October
- 11 November
- 12 December
- DK, RF

Universe: Respondents aged 18 years and older who are currently divorced, widowed, or have been married more than once.

Source:

General Social Survey - Family (2011), MA1_Q110M

How old were you at your first marriage?

FHM1 Q08

|_|_| Age (MIN: 10) (MAX: 130)

DK, RF

Universe: Respondents aged 18 years and older who are currently divorced, widowed, or have been married more than once and who did not know or refused to provide the year of the first marriage.

Source: General Social Survey - Family (2011), MA1_Q111

FHM1_Q10	Did you and your first spouse live in a common-law relationship before entering into this marriage?
	1 Yes 2 No DK, RF
Universe:	Respondents aged 18 years and older who are currently divorced, widowed, or have been married more than once and reported that they lived in a common-law relationship in FHM0_Q10.
Source:	General Social Survey - Family (2011), MA1_Q150
FHM1_Q15	In what month and year did you and your first spouse begin to live together?
	INTERVIEWER: Enter year. If necessary, ask: (In what year?)
	_ _ Year (MIN: 1,900) (MAX: 2,014)
	DK, RF
Universe:	Respondents aged 18 years and older who are currently divorced, widowed, or have been married more than once and lived common-law with their first spouse prior to the marriage.
Source:	General Social Survey - Family (2011), MA1_Q160Y
FHM1_N16	INTERVIEWER: (In what month and year did you and your first spouse begin to live together?)
	Select month. If necessary, ask: (In what month?)
. " C	01 January 02 February 03 March 04 April 05 May 06 June 07 July 08 August 09 September 10 October 11 November 12 December DK, RF
Universe:	Respondents aged 18 years and older who are currently divorced, widowed, or have been married more than once and lived common-law with their first spouse prior to the marriage.

Source:

General Social Survey - Family (2011), MA1_Q160M

How old were you when you and your first spouse began to live together?

	_ _ Age (MIN: 10) (MAX: 130)
	DK, RF
Universe:	Respondents aged 18 years and older who are currently divorced, widowed, or have been married more than once and lived common-law with their first spouse prior to the marriage but did not know or refused to provide the year they began living common-law.
Source:	General Social Survey - Family (2011), MA1_Q161
FHM1_Q20	Did your first marriage end in?
	INTERVIEWER: Read categories to respondent.
	 Separation and then divorce or annulment Separation and then death of spouse Death of spouse Divorce or annulment without separation Other DK, RF
Universe:	Respondents aged 18 years and older who are currently divorced, widowed, or have been married more than once.
Source:	General Social Survey - Family (2011), MA Q170
FHM1_Q25	In what month and year did the <u>last</u> separation happen?
	INTERVIEWER: Enter year. If necessary, ask: (In what year?) _ _ Year (MIN: 1,900) (MAX: 2,014) DK, RF
Universe:	Respondents aged 18 years and older who are currently divorced, widowed, or have been married more than once whose first marriage ended in separation, followed by the divorce or death of the spouse.
Source:	General Social Survey - Family (2011), MA1_Q180Y

FHM1_Q18

FHM1_N26	INTERVIEWER: (In what month and year did the last separation happen?)
	Select month. If necessary, ask: (In what month?)
	01 January 02 February 03 March 04 April 05 May 06 June 07 July 08 August 09 September 10 October 11 November 12 December DK, RF
Universe:	Respondents aged 18 years and older who are currently divorced, widowed, or have been married more than once whose first marriage ended in separation, followed by the divorce or death of the spouse.
Source:	General Social Survey - Family (2011) , MA1_Q180M
FHM1_Q28	How old were you when the last separation happened?
	_ _ Age (MIN: 10) (MAX: 130) DK, RF
Universe:	Respondents aged 18 years and older who are currently divorced, widowed, or have been married more than once whose first marriage ended in separation, followed by the divorce or death of the spouse, but did not know or refused to provide the year of the last separation.
Source:	General Social Survey Family (2011), MA1_Q181
FHM1_Q30	In what month and year was the divorce or annulment final?
	INTERVIEWER: Enter year. If necessary, ask: (In what year?)
14,	DK, RF
Universe:	Respondents aged 18 years and older who are currently divorced, widowed, or have been married more than once who divorced their first spouses or had the first marriage annulled.
Source:	General Social Survey - Family (2011), MA1_Q190Y

FHM1_N31 INTERVIEWER: (In what month and year was the divorce or annulment final?) Select month. If necessary, ask: (In what month?) 01 January 02 February 03 March 04 April 05 May REPOR 06 June 07 July 08 August 09 September 10 October 11 November 12 December DK, RF Respondents aged 18 years and older who are currently divorced, widowed, or have been married more than Universe: once who divorced their first spouses or had the first marriage annulled. Source: General Social Survey - Family (2011), MA1_Q190M How old were you when the divorce or annulment was final? FHM1_Q3 3 |_|_| Age (MIN: 10) (MAX: 130) DK, RF Respondents aged 18 years and older who are currently divorced, widowed, or have been married Universe: more than once who divorced their first spouses or had the first marriage annulled, and who did not know or refused to provide the year of the divorce/annulment. Source: General Social Survey-Pamily (2011), MA1_Q191 FHM1_Q35 In what month and year did your first spouse pass away? INTERVIEWER: Enter year. If necessary, ask: (In what year?) http:/// Year (MIN: 1,900) (MAX: 2,014) DK, RF Univers Respondents aged 18 years and older who are currently divorced, widowed, or have been married more than once and whose first marriage ended by the death of the spouse. General Social Survey - Family (2011), MA1_Q210Y Source:

FHM1_N36	INTERVIEWER: (In what month and year did your first spouse pass away?)
	Select month. If necessary, ask: (In what month?)
	01 January 02 February 03 March 04 April 05 May 06 June 07 July 08 August 09 September 10 October 11 November 12 December DK, RF
Universe:	Respondents aged 18 years and older who are currently divorced, widowed, or have been married more than once and whose first marriage ended by the death of the spouse.
Source:	General Social Survey - Family (2011), MA1_Q210M
FHM1_Q38	How old were you when your first spouse passed away?
	_ _ Age (MIN: 10) (MAX: 130) DK, RF
Universe:	Respondents aged 18 years and older who are currently divorced, widowed, or have been married more than once, whose first marriage ended by the death of the spouse, and who did not know or refused to provide the year of death.
Source:	General Social Survey Family (2011), MA1_Q211
FHM1_Q40	Is your current marriage your second?
	1 Yes 2 No DK, RF
Universe:	Respondents aged 18 years and older who are currently married or separated and have been married more than once.
Source:	General Social Survey - Family (2011), MA1_Q220
FHM1_Q45	Have you been legally married a second time?
	1 Yes 2 No DK, RF
Universe:	Respondents aged 18 years and older who are currently divorced or widowed.
Source: FHM1_END	General Social Survey - Family (2011), MA1_Q230

Second marriage (FHM2)

FHM2_BEG

FHM2_Q05	In what month and year was your second marriage?
	INTERVIEWER: Enter year. If necessary, ask: (In what year?)
	_ _ Year (MIN: 1,900) (MAX: 2,014)
	DK, RF
Universe:	Respondents aged 18 years and older who have been married at least twice.
Source:	General Social Survey - Family (2011), MA2_Q110Y
FHM2_N06	INTERVIEWER: (In what month and year was your second marriage?)
	Select month. If necessary, ask: (In what month?)
	01 January 02 February 03 March 04 April 05 May 06 June 07 July 08 August 09 September 10 October 11 November 12 December DK, RF
Universe:	Respondents aged 18 years and older who have been married at least twice.
Source:	General Social Survey - Family (2011), MA2_Q110M
FHM2_Q08	How old were you at your second marriage? _ _ _ Age (MIN: 10) (MAX: 130) DK, RF
Universe:	Respondents aged 18 years and older who have been married at least twice and who did not know or refused to provide the year of the second marriage.
Source:	General Social Survey - Family (2011), MA2_Q111

FHM2_Q10	Did you and your second spouse live in a common-law relationship before entering into this marriage?
	1 Yes 2 No DK, RF
Universe:	Respondents aged 18 years and older who have been married at least twice and reported that they lived in a common-law relationship in FHM0_Q10.
Source:	General Social Survey - Family (2011), MA2_Q150
FHM2_Q15	In what month and year did you and your second spouse begin to live together?
	INTERVIEWER: Enter year. If necessary, ask: (In what year?)
	_ _ Year (MIN: 1,900) (MAX: 2,014)
	DK, RF
Universe:	Respondents aged 18 years and older who have been married at least twice and lived common-law with their second spouse prior to the marriage.
Source:	General Social Survey - Family (2011), MA2_Q160Y
FHM2_N16	INTERVIEWER: (In what month and year did you and your second spouse begin to live together?)
	Select month. If necessary, ask: (In what month?)
	01 January 02 February 03 March 04 April 05 May 06 June 07 July 08 August 09 September 10 October 11 November 12 December DK, RF
Universe:	Respondents aged 18 years and older who have been married at least twice and lived common-law with their second spouse prior to the marriage.
C	

Source: General Social Survey - Family (2011), MA2_Q160M

FHM2_Q18	How old were you when you and your second spouse began to live together?
	_ _ Age (MIN: 10) (MAX: 130)
	DK, RF
Universe:	Respondents aged 18 years and older who have been married at least twice and lived common-law with their second spouse prior to the marriage, but did not know or refused to provide the year they began living common-law with that spouse.
Source:	General Social Survey - Family (2011), MA2_Q161
FHM2_Q20	Did your second marriage end in?
	INTERVIEWER: Read categories to respondent.
	 Separation and then divorce or annulment Separation and then death of spouse Death of spouse Divorce or annulment without separation Other DK, RF
Universe:	Respondents aged 18 years and older who have been married at least twice.
Source:	General Social Survey - Family (2011), MA2_Q170
FHM2_Q25	In what month and year did the last separation happen?
	INTERVIEWER: Enter year. If necessary, ask: (In what year?) _ _ _ Year (MIN: 1,900) (MAX: 2,014) DK, RF
Universe:	Respondents aged 18 years and older who have been married at least twice whose second marriage ended in separation, followed by the divorce or death of the spouse.
Source:	General Social Survey - Family (2011), MA2_Q180Y

FHM2_N26	INTERVIEWER: (In what month and year did the last separation happen?)	
	Select month. If necessary, ask: (In what month?)	
	01 January 02 February 03 March 04 April 05 May 06 June 07 July 08 August 09 September 10 October 11 November 12 December DK, RF	
Universe:	Respondents aged 18 years and older who have been married at least twice whose second marriage ended in separation, followed by the divorce or death of the spouse.	
Source:	General Social Survey - Family (2011), MA2_Q180M	
FHM2_Q28	How old were you when the last separation happened?	
	_ _ Age (MIN: 10) (MAX: 130) DK, RF	
Universe:	Respondents aged 18 years and older who have been married at least twice whose second marriage ended in separation, followed by the divorce or death of the spouse, and who did not know or refused to provide the year of the last separation.	
Source:	General Social Survey - Family (2011), MA2_Q181	
FHM2_Q30	In what month and year was the divorce or annulment final?	
	INTERVIEWER: Enter year. If necessary, ask: (In what year?) h. I. I. I. I. Year (MIN: 1,900) (MAX: 2,014)	
14	DK, RF	
Universe:	Respondents aged 18 years and older who have been married at least twice and whose second marriage ended in divorce or annulment.	
Source:	General Social Survey - Family (2011), MA2_Q190Y	

FHM2_N31	INTERVIEWER: (In what month and year was the divorce or annulment final?)	
	Select month. If necessary, ask: (In what month?)	
	01January02February03March04April05May06June07July08August09September10October11November12DecemberDK, RFVerter	
Universe:	Respondents aged 18 years and older who have been married at least twice and whose second marriage ended in divorce or annulment.	
Source:	General Social Survey - Family (2011), MA2_Q190M	
FHM2_Q3 3	How old were you when the divorce or annulment was final?	
	_ _ Age (MIN: 10) (MAX: 130)	
	DK, RF	
Universe:	Respondents aged 18 years and older who have been married at least twice, whose second marriage ended in divorce or annulment, and did not know or refused to provide the year of the divorce/annulment.	
Source:	General Social Survey - Family (2011), MA2_Q191	
FHM2_Q35	In what month and year did your second spouse pass away?	
	INTERVIEWER: Enter year. If necessary, ask: (In what year?) (MIN: 1,900) (MAX: 2,014)	
R	DK, RF	
Universe:	Respondents aged 18 years and older who have been married at least twice and whose second marriage ended by the death of the spouse.	
Source:	General Social Survey - Family (2011), MA2_Q210Y	

FHM2_N36	<u>INTERVIEWER</u> : (In what month and year did your second spouse pass away?)	
	Select month. If necessary, ask: (In what month?)	
	01January02February03March04April05May06June07July08August09September10October11November12DecemberDK, RF	
Universe:	Respondents aged 18 years and older who have been married at least wice and whose second marriage ended by the death of the spouse.	
Source:	General Social Survey - Family (2011), MA2_Q210M	
FHM2_Q38	How old were you when your second spouse passed away?	
	_ _ Age (MIN: 10) (MAX: 130)	
	DK, RF	
Universe:	Respondents aged 18 years and older who have been married at least twice, whose second marriage ended by the death of the spouse, and who did not know or refused to provide the year of the death.	
Source:	General Social Survey Family (2011), MA2_Q211	
FHM2_Q40	Is your current marriage your third?	
FHM2_Q40	Is your current marriage your third?	

FHM2_Q4 5	Have you been legally married a third time?	
	1 Yes 2 No DK, RF	
Universe:	Respondents aged 18 years and older who have been married at least twice and are currently divorced or widowed.	
Source:	General Social Survey - Family (2011), MA2_Q230	
Source: General Social Survey - Family (2011), MA2_Q230 FHM2_END F		
MF	ORMATION CORY DU	

Third marriage (FHM3)

FHM3_BEG

FHM3_Q05	In what month and year was your third marriage?	
	INTERVIEWER: Enter year. If necessary, ask: (In what year?)	
	_ _ Year (MIN: 1,900) (MAX: 2,014)	
	DK, RF	
Universe:	Respondents aged 18 years and older who have been married at least three times.	
Source:	General Social Survey - Family (2011), MA3_Q110Y	
FHM3_N06	INTERVIEWER: (In what month and year was your third marriage?)	
	Select month. If necessary, ask: (In what month?)	
	01 January 02 February 03 March 04 April 05 May 06 June 07 July 08 August 09 September 10 October 11 November 12 December DK, RF	
Universe:	Respondents aged 18 years and older who have been married at least three times.	
Source:	General Social Survey - Family (2011), MA3_Q110M	
FHM3_Q08	How old were you at your third marriage?	
INFC	_ _ Age (MIN: 10) (MAX: 130) DK, RF	
Universe:	Respondents aged 18 years and older who have been married at least three times and who did not know or refused to provide the year of the third marriage.	
Source:	General Social Survey - Family (2011), MA3_Q111	

FHM3_Q10 Did you and your third spouse live in a common-law relationship before entering into this marriage?

1 Yes 2 No DK, RF

- Universe: Respondents aged 18 years and older who have been married at least three times and reported that they lived in a common-law relationship in FHM0_Q10.
- Source: General Social Survey Family (2011), MA3_Q150

FHM3_Q15 In what month and year did you and your third spouse begin to live together?

INTERVIEWER: Enter year. If necessary, ask: (In what year?)

|_|_|_| Year (MIN: 1,900) (MAX: 2,014)

DK, RF

Universe: Respondents aged 18 years and older who have been married at least three times and lived commonlaw with their third spouse prior to the marriage.

Source: General Social Survey - Family (2011), MA3_Q160

FHM3_N16 INTERVIEWER: (In what month and year did you and your third spouse begin to live together?)

Select month. If necessary, ask: (In what month?)

01 January 02 February 03 March 04 April 05 May 06 June 07 July 08 August 09 September 10 October 11 November December 12 DK, RF



Respondents aged 18 years and older who have been married at least three times and lived common-law with their third spouse prior to the marriage.

Source: General Social Survey - Family (2011), MA3_Q160M

FHM3_Q18	How old were you when you and your third spouse began to live together?		
	_ _ Age (MIN: 10) (MAX: 130)		
	DK, RF		
Universe:	Respondents aged 18 years and older who have been married at least three times and lived common- law with their third spouse prior to the marriage, but did not know or refused to provide the year they began living common-law with that spouse.		
Source:	General Social Survey - Family (2011), MA3_Q161		
FHM3_Q20	Did your third marriage end in?		
	INTERVIEWER: Read categories to respondent.		
	 Separation and then divorce or annulment Separation and then death of spouse Death of spouse Divorce or annulment without separation Other DK, RF 		
Universe:	Respondents aged 18 years and older who have been married at least three times.		
Source:	General Social Survey - Family (2011), MA3_Q170		
FHM3_Q25	In what month and year did the last separation happen?		
	INTERVIEWER: Enter year. If necessary, ask: (In what year?) _ _ Year (MIN: 1,900) (MAX: 2,014) DK, RF		
Universe:	Respondents aged 18 years and older who have been married at least three times whose third marriage ended in separation, followed by the divorce or death of the spouse.		
Source:	General Social Survey - Family (2011), MA3_Q180Y		

INTERVIEWER: (In what month and year did the last separation happen?) FHM3_N26

Select month. If necessary, ask: (In what month?)

01

January 02 February 03 March April 04 OREPOR 05 May 06 June 07 July 08 August 09 September 10 October 11 November 12 December DK, RF Respondents aged 18 years and older who have been married at least three times whose third marriage Universe: ended in separation, followed by the divorce or death of the spouse Source: General Social Survey - Family (2011), MA3_Q180M How old were you when the last separation happened? FHM3 Q28 |_|_| Age (MIN: 10) (MAX: 130) DK, RF Respondents aged 18 years and older who have been married at least three times whose third Universe: marriage ended in separation, followed by the divorce or death of the spouse, and who did not know or refused to provide the year of the last separation. Source: General Social Survey Family (2011), MA3_Q181 FHM3_Q30 In what month and year was the divorce or annulment final? INTERVIEWER: Enter year. If necessary, ask: (In what year?) Near (MIN: 1,900) (MAX: 2,014) DK, RF Univers Respondents aged 18 years and older who have been married at least three times and whose third marriage ended in divorce or annulment. Source: General Social Survey - Family (2011), MA3_Q190Y

FHM3_N31 INTERVIEWER: (In what month and year was the divorce or annulment final?)

Select month. If necessary, ask: (In what month?)

	01January02February03March04April05May06June07July08August09September10October11November12DecemberDK, RFVerter	
Universe:	Respondents aged 18 years and older who have been married at least three times and whose third marriage ended in divorce or annulment.	
Source:	General Social Survey - Family (2011), MA3_Q190M	
FHM3_Q33	How old were you when the divorce or annulment was final?	
	_ _ Age (MIN: 10) (MAX: 130)	
Universe:	DK, RF Respondents aged 18 years and older who have been married at least three times and whose third marriage ended in divorce or annulment, and did not know or refused to provide the year of the divorce/annulment.	
Source:	General Social Survey Family (2011), MA3_Q191	
FHM3_Q35	In what month and year did your third spouse pass away?	
	INTERVIEWER: Enter year. If necessary, ask: (In what year?) (MIN: 1,900) (MAX: 2,014)	
<i>'</i> , <i>'</i> , <i>'</i> ,	DK, RF	
Universe:	Respondents aged 18 years and older who have been married at least three times and whose third marriage ended by the death of the spouse.	
Source:	General Social Survey - Family (2011), MA3_Q210Y	

FHM3_N36	INTERVIEWER: (In what month and year did your third spouse pass away?)	
	Select month. If necessary, ask: (In what month?)	
	01 January 02 February 03 March 04 April 05 May 06 June 07 July 08 August 09 September 10 October 11 November 12 December DK, RF	
Universe:	Respondents aged 18 years and older who have been married at least three times and whose third marriage ended by the death of the spouse.	
Source:	General Social Survey - Family (2011), MA3_Q210M	
FHM3_Q38	How old were you when your third spouse passed away?	
	_ _ Age (MIN: 10) (MAX: 130) DK, RF	
Universe:	Respondents aged 18 years and older who have been married at least three times, whose third marriage ended by the death of the spouse, and did not know or refused to provide the year of the death.	
Source:	General Social Survey - Family (2011), MA3_Q211	
FHM3_Q40	In total, how many times have you been legally married?	
	_ _ Number of marriages (MIN: 3) (MAX: 20) DK, RF	
Universe:	Respondents aged 18 years and older who have been married at least three times.	
Source:	General Social Survey - Family (2011), MA3_Q300	
FHM3_END		

Current common-law union (FHC0)

FHC0_BEG

FHC0_Q05	Are you now living with a common-law partner?		
	1 Yes 2 No DK, RF		
Universe:	Respondents aged 18 or older, not currently married, and have lived with a common-law portner.		
Help text:	"Common-law partners" refers to two people who live together as a couple but who are not legally married. There is no minimum time requirement for the co-habitation period. They must share the same usual residence, although there may be another residence elsewhere.		
Source:	General Social Survey - Family (2011), CU0_Q102		
FHC0_N06	<u>INTERVIEWER</u> : Does this respondent have a common-law partner in this household who already answered questions about the current common-law relationship?		
	1 Yes 2 No DK, RF		
Help text:	Respondents aged 18 and older who are currently living with a common-law partner.		
Source:	New content		
FHC0_Q10	Have you ever been a partner in a common-law relationship that was not followed by marriage?		
	1 Yes 2 No DK, RF		
Universe:	Respondents aged 18 or older who are currently married.		
Help text:	"Common-law partners" refers to two people who live together as a couple but who are not legally married. There is no minimum time requirement for the co-habitation period. They must share the same usual residence, although there may be another residence elsewhere.		
Source:	General Social Survey - Family - (2011), CU0_Q107		

In what month and year did you and your current partner begin to FHC0_Q15 live together?

INTERVIEWER: Enter year. If necessary, ask: (In what year?)

|_|_| Year (MIN: 1,900) (MAX: 2,014)

DK, RF

Universe: Respondents aged 18 and older who are currently living common-law.

Help text: "Common-law partners" refers to two people who live together as a couple but who are not legally married. There is no minimum time requirement for the co-habitation period. They must share the same usual residence, although there may be another residence elsewhere.

Source: General Social Survey - Family (2011), CU0_Q110Y

INTERVIEWER: (In what month and year did you and your corrent partner begin to live together?) FHC0_N16

DON

Select month. If necessary, ask: (In what month?)

- 01 January 02
- February 03
- March 04 April
- 05 May
- 06
- June 07
- July 08 August
- 09 September
- 10 October
- 11 November
- 12 December
- DK, RF

Universe: 18 and older who are currently living common-law. Respondents age

Source:

General Social Survey - Family (2011), CU0_Q110M

FHC0_Q18



DK, RF

Respondents aged 18 and older who are currently living common-law and did not know or refused to provide Universe: the year they began living common-law with the current partner.

How old were you when you and your current partner began living together?

Source: General Social Survey - Family (2011), CU0_Q111

FHC0_Q20 Have you had a previous common-law relationship that was not followed by marriage?

1 Yes 2 No DK, RF

MFORMATION COPYDONOTUSETOPREPORT Universe:

Source:

FHC0_END

First common-law union (FHC1)

FHC1_BEG

FHC1_Q05 In what month and year did you begin your first common-law relationship that was not followed by marriage?

INTERVIEWER: Enter year. If necessary, ask: (In what year?)

|_|_| Year (MIN: 1,900) (MAX: 2,014)

DK, RF

- Universe: Respondents aged 18 and older who have had at least one common-law relationship in the past or prior to the current one.
- Source: General Social Survey - Family (2011), CU1_Q110Y
- INTERVIEWER: (In what month and year did you begin your first common-law relationship that FHC1_N06 was not followed by marriage?)

 \diamond^{O}

Select month. If necessary, ask: (In what month?)

- 01 January
- 02 February
- March 03
- 04 April
- 05 May
- 06 June
- 07 July
- 08 August 09
- September
- October 10 11 November
- December
- 12 DK, RF

Universe:

Respondents aged 18 and older who have had at least one common-law relationship in the past or prior to the current one.

Source:

General Social Survey - Family (2011), CU1_Q110M

FHC1_Q08	How old were you when you began your first common-law relationship that was not followed by marriage?		
	_ _ Age (MIN: 10) (MAX: 130)		
	DK, RF		
Universe:	Respondents aged 18 and older who have had at least one common-law relationship in the past or prior to the current one, and did not know or refused to provide the year when the first common-law relationship began.		
Source:	General Social Survey - Family (2011), CU1_Q111		
FHC1_Q10	Did this union end by separation or by the death of your partner?		
	1 Separation 2 Death of partner DK, RF		
Universe:	Respondents aged 18 and older who have had at least one common-law relationship in the past or prior to the current one.		
Source:	General Social Survey - Family (2011), CU1_Q170		
FHC1_Q15	In what month and year did this occur?		
	INTERVIEWER: Enter year. If necessary, ask: (In what year?)		
	_ _ _ Year (MIN: 1,900) (MAX: 2,014)		
	DK, RF		
Universe:	Respondents aged 18 and older who have had at least one common-law relationship in the past or prior to the current one.		
Source:	General Social Survey - Family (2011), CU1_Q180Y		
MF	JRNA.		

FHC1_N16 INTERVIEWER: (In what month and year did this occur?)

Select month. If necessary, ask: (In what month?)

	Select month. If necessary, ask: (in what month?)		
	01 January 02 February 03 March 04 April 05 May 06 June 07 July 08 August 09 September 10 October 11 November 12 December DK, RF		
Universe:	Respondents aged 18 and older who have had at least one common low relationship in the past or prior to the current one.		
Source:	General Social Survey - Family (2011), CU1_Q180M		
FHC1_Q18	How old were you when this occurred?		
	_ _ Age (MIN: 10) (MAX: 130) DK, RF		
Universe:	Respondents aged 18 and older who have had at least one common-law relationship in the past or prior to the current one, and who did not know or refused to provide the year when the first relationship ended.		
Source:	General Social Survey - Family (2011), CU1_Q181		
FHC1_Q20	Have you been a partner in any other common-law relationships that were not followed by marriage?		
Universe:	Respondents aged 18 and older who have had at least one common-law relationship in the past or prior to the current one.		
Source:	General Social Survey - Family (2011), CU1_Q230		

FHC1_END

Second common-law union (FHC2)

FHC2_BEG

FHC2_Q05 In what month and year did you begin your second common-law relationship that was not followed by marriage?

INTERVIEWER: Enter year. If necessary, ask: (In what year?)

|_|_| Year (MIN: 1,900) (MAX: 2,014)

DK, RF

- Universe: Respondents aged 18 and older who have had at least two common-law relationships.
- General Social Survey Family (2011), CU2_Q110Y Source:
- INTERVIEWER: (In what month and year did you begin your second common-law relationship FHC2_N06 that was not followed by marriage?)

Select month. If necessary, ask: (In what month?) 0014

- 01 January
- 02 February
- 03 March
- April 04
- 05 May
- 06 June
- 07 July
- 08 August 09
- September 10
- October 11
- November 12
- December
- DK, RF

Universe:

Respondents aged 18 and older who have had at least two common-law relationships.

Source:

General Social Survey - Family (2011), CU2_Q110M

FHC2 Q08 How old were you when you began your second common-law relationship that was not followed by marriage?

|_|_| Age (MIN: 10) (MAX: 130)

DK, RF

Universe: Respondents aged 18 and older who have had at least two common-law relationships and did not know or refused to provide the year when the second relationship began.

Source: General Social Survey - Family (2011), CU2_Q111

Did this union end by separation or by the death of your partner? FHC2_Q10

- 1 Separation
- 2 Death of partner

DK, RF

Universe: Respondents aged 18 an older who have had at least two common-law relationships. OREPOR

Source: General Social Survey - Family (2011), CU2_Q170

FHC2_Q15 In what month and year did this occur?

INTERVIEWER: Enter year. If necessary, ask: (In what year?)

|_|_| Year (MIN: 1,900) (MAX: 2,014)

DK, RF

- Respondents aged 18 and older who have had at least two common-law relationships. Universe:
- Source: General Social Survey - Family (2011), CU2_Q180Y

FHC2_N16 INTERVIEWER: (In what month and year did this occur?)

Select month. If necessary, ask: (In what month?)

- 01 January 02 February 03 March 04 April 05 May 06 June
- 07 July
- 08 August
- 09 Septembe
- October 10
- 11 November
- 12 December DK, RE

Respondents aged 18 and older who have had at least two common-law relationships.

Universe: Source:

General Social Survey - Family (2011), CU2_Q180M

FHC2_Q18 How old were you when this occurred?

|_|_| Age (MIN: 10) (MAX: 130)

DK, RF

- Respondents aged 18 and older who have had at least two common-law relationships and did not know or Universe: refused to provide the year when the second relationship ended.
- Source: General Social Survey - Family (2011), CU2 Q181
- Have you been a partner in any other common-law relationships that were not followed by FHC2_Q20 marriage?

1	Yes
2	No
DK, RF	

Respondents aged 18 and older who have had at least two common-law relationships. Universe:

MFORMATION Source:

FHC2_END

Third common-law union (FHC3)

FHC3 BEG

FHC3_Q05 In what month and year did you begin your third common-law relationship that was not followed by marriage?

INTERVIEWER: Enter year. If necessary, ask: (In what year?)

|_|_| Year (MIN: 1,900) (MAX: 2,014)

DK, RF

Universe: Respondents aged 18 and older who have had at least three common-law elationships.

General Social Survey - Family (2011), CU3_Q110Y Source:

INTERVIEWER: (In what month and year did you begin your third common-law relationship that FHC3_N06 was not followed by marriage?)

Select month. If necessary, ask: (In what month?) DON

- 01 January
- 02 February
- 03 March
- 04 April
- 05 May
- 06 June
- 07 July
- 80 August
- 09 September
- 10 October
- 11 November
- 12 December
- DK, RF

Universe:

Respondents aged 18 and older who have had at least three common-law relationships.

Source:

FHC3_Q08

General Social Survey - Family (2011), CU3_Q110M

How old were you when you began your third common-law relationship that was not followed by marriage?

||_| Age (MIN: 10) (MAX: 130)

DK, RF

Universe: Respondents aged 18 and older who have had at least three common-law relationships and who did not know or refused to provide the year when the third relationship began.

Source: General Social Survey - Family (2011), CU3_Q111

Did this union end by separation or by the death of your partner? FHC3_Q10

- 1 Separation
- 2 Death of partner

DK, RF

- Universe: Respondents aged 18 and older who have had at least three common-law relationships. 10 REPOR
- Source: General Social Survey - Family (2011), CU3_Q170

FHC3_Q15 In what month and year did this occur?

INTERVIEWER: Enter year. If necessary, ask: (In what year?)

|_|_| Year (MIN: 1,900) (MAX: 2,014)

DK, RF

- Respondents aged 18 and older who have had at least three common-law relationships. Universe:
- Source: General Social Survey - Family (2011), CU3_Q180Y

FHC3_N16 INTERVIEWER: (In what month and year did this occur?)

Select month. If necessary, ask: (In what month?)

- 01 January 02 February 03 March 04 April 05 May
- 06 June
- 07 July
- 08 August
- 09 Septembe
- October 10
- 11 November
- 12 December
- DK, RE

Respondents aged 18 and older who have had at least three common-law relationships.

Universe: Source:

General Social Survey - Family (2011), CU3_Q180M

FHC3_Q18	How old were you when this occurred?
	_ _ Age (MIN: 10) (MAX: 130)
	DK, RF
Universe:	Respondents aged 18 and older who have had at least three common-law relationships and did not know or refused to provide the year when the third relationship ended.
Source:	General Social Survey - Family (2011), CU3_Q181
FHC3_Q20	In total, how many times have you been a partner in common-law relationships that were not followed by marriage?
	_ _ Number of common-law unions (MIN: 1) (MAX: 20)
	DK, RF
Universe:	Respondents aged 18 and older who have had at least three common-law relationships.
Source:	General Social Survey - Family (2011), CU3_Q230
FHC3_END	RMATION
INF	RMA

Update on Parental History (FCUH)

FCUH_BEG	
FCUH_R05	The next few questions are about changes in your family situation since January [2012].
Universe:	Respondents aged 18 and older.
Source:	New content
FCUH_Q05	New content Since January [2012], did you [father/give birth to] a child, adopt a child, or begin to raise a step child?
	1 Yes 2 No DK, RF
Universe:	Respondents aged 18 and older.
Source:	New content
FCUH_Q10	Did you [father/give birth to] a child?
	<u>INTERVIEWER</u> : Please mention to the respondent that we are talking about biological children in this question.
	2 No DK, RF
Universe:	Respondents aged 18 and older who gave birth/fathered or adopted a child or began to raise a step-child during the reference period.
Source:	New content
FCUH_Q15	How many children did you [father/give birth to] since January [2012]?
	INTERVIEWER: Enter number of children. Please make sure that the number of children mentioned by the respondent is concerning biological children only.
4	(MIN: 1) (MAX: 20)
12,	DK, RF
Universe:	Respondents aged 18 and older who gave birth/fathered a biological child during the reference period.
Source:	General Social Survey - Family (2011), COR_Q032 and COR_Q042 - modified

FCUH_Q20	Since January [2012], did you begin to raise a step-child? By step children we mean children from a former union of your spouse or common-law partner.
	1 Yes 2 No DK, RF
Universe:	Respondents aged 18 and older who gave birth/fathered or adopted a child or began to raise a step-child during the reference period.
Source:	New content
FCUH_Q25	How many step-children did you begin to raise?
	INTERVIEWER: Enter number of step-children.
	_ _ Step-children (MIN: 1) (MAX: 20)
	DK, RF
Universe:	Respondents aged 18 and older who began to raise a step-child during the reference period.
Source:	General Social Survey - Family (2011), COR_Q011-modified
FCUH_Q30	Since January [2012], did you adopt a child? Please exclude any step-children mentioned in the previous questions.
FCUH_Q30	
FCUH_Q30 Universe:	in the previous questions.
	in the previous questions. 1 Yes 2 No DK, RF Respondents aged 18 and older who gave birth/fathered or adopted a child or began to raise a step-child
Universe:	in the previous questions. 1 Yes 2 No DK, RF Respondents aged 18 and older who gave birth/fathered or adopted a child or began to raise a step-child during the reference period.
Universe: Source:	in the previous questions. 1 Yes 2 No DK, RF Respondents aged 18 and older who gave birth/fathered or adopted a child or began to raise a step-child during the reference period. New content How many children did you adopt? Please exclude any step-children you may have
Universe: Source:	in the previous questions. 1 Yes 2 No DK, RF Respondents aged 18 and older who gave birth/fathered or adopted a child or began to raise a step-child during the reference period. New content How many children did you adopt? Please exclude any step-children you may have mentioned in the previous questions.
Universe: Source:	in the previous questions. 1 Yes 2 No DK, RF Respondents aged 18 and older who gave birth/fathered or adopted a child or began to raise a step-child during the reference period. New content How many children did you adopt? Please exclude any step-children you may have mentioned in the previous questions. INTERVIEWER: Enter number of adopted children. _ _ Adopted children (MIN: 1)
Universe: Source:	in the previous questions. 1 Yes 2 No DK, RF Respondents aged 18 and older who gave birth/fathered or adopted a child or began to raise a step-child during the reference period. New content How many children did you adopt? Please exclude any step-children you may have mentioned in the previous questions. INTERVIEWER: Enter number of adopted children. I Adopted children (MIN: 1) (MAX: 20)

FCUH_R40 The following questions are about [this child/these children].

Respondents aged 18 and older who birthed/fathered, adopted or began raising a Universe: step-child during the reference period. MFORMATION COPY DO NOT USE TO REPORT

Source: New content

2016-04-14

Parental Trajectory (FCPT)

FCPT_BEG

FCPT_Q05 What is [your child's/your youngest child's/your next youngest child's] first name?

INTERVIEWER: Enter name.

	(80 spaces)
	DK, RF
Universe:	Respondents aged 18 and older who birthed/fathered, adopted or began raising astep-child during the reference period.
Source:	Canadian Household Panel Survey (2008), CNH_Q01
FCPT_Q06	Is [this child/"child's name"] male or female?
	1 Male 2 Female DK, RF
Universe:	Respondents aged 18 and older who birthed/fathered, adopted or began raising a step-child during the reference period.
Source:	Canadian Household Panel Survey (2008), CNH_Q02
FCPT_Q10	Is [this child/"child's name"] a birth, step- or adopted child?
	1 Birth child 2 Step child 3 Adopted child 4 Knowledge of child is Unknown DK, RF
Universe:	Respondents aged 18 and older who birthed/fathered, adopted or began raising a step-child during the reference period.
Source:	General Social Survey - Family (2011), RCI_Q130

Χ

FCPT_Q15	What is the date of birth of [this child/"child's name"]?
	INTERVIEWER: Enter year. If necessary, ask: (In what year?)
	_ _ _ Year (MIN: 0) (MAX: 2,014)
	DK, RF
Universe:	Respondents aged 18 and older who birthed/fathered, adopted or began raising a step-child during the reference period.
Source:	New content
FCPT_N16	INTERVIEWER: (What is the date of birth of [this child/"child's name"]2)
	Select month. If necessary, ask: (In what month?)
	01 January 02 February 03 March 04 April 05 May 06 June 07 July 08 August 09 September 10 October 11 November 12 December DK, RF
Universe:	Respondents aged 18 and older who birthed/fathered, adopted or began raising a step-child during the reference period.
Source:	New content
FCPT_N17	INTERVIEWER: (What is the date of birth of [this child/"child's name"]?)
- AF	Enter day. If necessary, ask: (On what day?) (ALT Day (MIN: 1) (MAX: 31)
	DK, RF
Universe:	Respondents aged 18 and older who birthed/fathered, adopted or began raising a step-child during the reference period.
Source:	New content

FCPT_Q20	In what year and month did [this child/"child's name"] join your household?
	INTERVIEWER: Enter year. If necessary, ask: (In what year?)
	_ _ _ Year (MIN: 0) (MAX: 2,014)
	DK, RF
Universe:	Respondents aged 18 and older who adopted or began raising a step-child during the reference period.
Source:	Canadian Household Panel Survey (2008), CAH_Q02 - modified
FCPT_N21	INTERVIEWER: (In what year and month did [this child/"child's name"] join your household?)
	Select month. If necessary, ask: (In what month?)
Universe:	01 January 02 February 03 March 04 April 05 May 06 June 07 July 08 August 09 September 10 October 11 November 12 December DK, RF Respondents aged 18 and older who adopted or starting raising a step-child during the reference period.
Source:	Canadian House old Panel Survey (2008), CAH_Q02 - modified
FCPT_Q25	[At the beginning of the pregnancy/At the beginning of your pregnancy/When you were waiting to adopt [this child/"child's name"], was your main activity working at a paid job or business? 2 2 DK, RF
Universe:	Respondents aged 18 and older who birthed/fathered or adopted a child during the reference period.
Source:	General Social Survey - Family (2011), MPL_Q105 - modified

FCPT_Q30	Are you currently on a [paternity or parental/maternity or parental/parental] leave for [this child/"child's name"]?
	1 Yes 2 No DK, RF
Universe:	Respondents aged 18 and older who birthed/fathered or adopted a child during the reference period.
Source:	New content
FCPT_Q35	[Did you take a (paternity or parental/maternity or parental/parental) leave for the birth of (this child/"child's name")/When (this child/"child's name") joined your household, did you take a parental leave]?
	1 Yes 2 No DK, RF
Universe:	Respondents aged 18 and older who birthed/fathered or adopted a child during the reference period and who are not currently on a parental/maternity/paternity/eave.
Source:	Canadian Household Panel Survey (2008), CAH_Q07B and CNH_Q11 - modified
FCPT_Q40	Do you intend to take a [paternity or parental/maternity or parental/parental] leave for [this child/"child's name"]?
	1 Yes 2 No DK, RF
Universe:	Respondents aged 18 and older who birthed/fathered or adopted a child during the reference period and did not take a parental leave.
Source:	New content
FCPT_Q45	When do you expect this leave to begin?
	INTERVIEWER: Enter year. If necessary, ask: (In what year?)
A.	DK, RF
Universe:	Respondents aged 18 and older who did not take a parental/maternity/paternity leave but intend to do so.
Source:	New content

FCPT_N46 INTERVIEWER: (When do you expect this leave to begin?)

Select month. If necessary, ask: (In what month?)

01 January 02 February 03 March 04 April OREPOR 05 May 06 June 07 July 08 August 09 September 10 October 11 November 12 December DK, RF Respondents aged 18 and older who did not take a parental/maternity/paternity Universe: leave but intend to do so. Source: New content FCPT Q50 When did this leave begin? INTERVIEWER: Enter year. If necessary, ask: (In what year?) |_|_| Year (MIN: 0) (MAX: 2,014) DK, RF Respondents aged 18 and older who took a parental/maternity/paternity leave or Universe: are currently on parental/maternity/paternity leave. New content Source: NFORMATI

FCPT_N51	INTERVIEWER: (When did this leave begin?)
	Select month. If necessary, ask: (In what month?)
	01 January 02 February 03 March 04 April 05 May 06 June 07 July 08 August 09 September 10 October 11 November 12 December DK, RF
Universe:	Respondents aged 18 and older who took a parental/maternity/paternity leave or are currently on parental/maternity/paternity leave.
Source:	New content
FCPT_Q55	[Are you receiving/Did you receive/Do you expect to receive] any compensation from your employer during this leave?
	1 Yes 2 No DK, RF
Universe:	Respondents aged 18 and older who took/are currently taking or intending to take parental/maternity/paternity leave
Source:	Canadian Household Panel Survey (2008), CNH_Q13
FCPT_Q60	[Are you receiving/Did you receive/Do you expect to receive] any compensation from the government during this leave?
Universe:	1 Yes 2 No DK, RF Respondents aged 18 and older who took/currently taking/intend to take a
Source:	porental/maternity/paternity leave. Canadian Household Panel Survey (2008), CNH_Q14

FCPT_Q65	[Do you plan on returning/Did you go back] to work after your leave for the [birth/adoption] of [this child/" <i>child</i> 's <i>name</i> "]?
	1 Yes 2 No DK, RF
Universe:	Respondents aged 18 and older who took/currently taking/intend to take a parental/maternity/paternity leave.
Source:	General Social Survey - Family (2011), DSW_Q110
FCPT_Q70	General Social Survey - Family (2011), DSW_Q110 When [do you plan on returning/did you go back] to work? INTERVIEWER: Enter year. If necessary, ask: (In what year?)
	INTERVIEWER: Enter year. If necessary, ask: (In what year?)
	_ _ Year (MIN: 0) (MAX: 9,995)
	DK, RF
Universe:	Respondents aged 18 and older on parental/maternity/paternity leave who returned or plan on returning to work.
Source:	New content
FCPT_N71	INTERVIEWER: (When [do you plan on returning/did you go back] to work?)
	Select month. If necessary, ask: (In what month?)
J.	01 January 02 February 03 March 04 April 05 May 06 June 07 July 08 August 09 September 10 October 10 November 12 December DK, RF
Universe:	Respondents aged 18 and older who were/are on parental/maternity/paternity leave who returned or plan on returning to work.
Source:	New content

FCPT_END

Children not living at home (CHNH)

CHNH_BEG

CHNH_Q05	Do you have any children, aged 17 years old or less, who are not currently living with you?
	INTERVIEWER: This includes biological or adopted children and stepchildren.
	1 Yes 2 No DK, RF Respondents aged 18 years and older.
Universe:	Respondents aged 18 years and older.
Source:	New content
CHNH_Q10	New content How many do you have?
	_ _ Children (MIN: 1) (MAX: 20) DK, RF
Universe:	Respondents aged 18 years and older who have at least one child 17 years old or less who is not living at home.
Source:	Canadian Household Panel Survey (2008), CHX_Q04 - modified
CHNH_END	RMATION

Information on children not home (CHIH)

CHIH_BEG

CHIH_Q05 What is [this child's/the youngest child's/the next youngest child's] first name?

	(80 spaces)
	DK, RF
Universe:	Respondents aged 18 and older who have at least one child 17 years old or less who is not living at home.
Source:	Canadian Household Panel Survey (2008), CNH_Q01
CHIH_Q10	Is [this child/"child's name"] male or female?
	1 Male 2 Female DK, RF
Universe:	Respondents aged 18 and older who have at least one child 17 years old or less who is not living at home.
Source:	Canadian Household Panel Survey (2008), CNH_Q02
CHIH_Q15	What is the date of birth of [this child/"child's name"]?
	what is the date of birth of finits chind, chind s hame 1:
	INTERVIEWER: Enter year. If necessary, ask: (In what year?)
	INTERVIEWER: Enter year. If necessary, ask: (In what year?) _ _ _ _ Year (MIN: 1,996) (MAX: 2,014)
Universe:	INTERVIEWER: Enter year. If necessary, ask: (In what year?)
Universe: Source:	INTERVIEWER: Enter year. If necessary, ask: (In what year?) _ _ _ _ Year (MIN: 1,996) (MAX: 2,014) DK, RF Respondents aged 18 and older who have at least one child 17 years old or less who

CHIH_N20 INTERVIEWER: (What is the date of birth of [this child/"child's name"]?) Select month. If necessary, ask: (In what month?) 01 January 02 February 03 March 04 April OREPOR 05 May 06 June 07 July 08 August 09 September 10 October 11 November 12 December DK, RF Respondents aged 18 and older who have at least one child 17 years old or less who Universe: is not living at home. Source: New content INTERVIEWER: (What is the date of birth of [this child/"child's name"]?) CHIH N25 Enter day. If necessary, ask: (On what day?) |_|_| Day (MIN: 1) (MAX: 31) DK, RF Respondents aged 18 and older who have at least one child 17 years old or less who Universe: is not living at home. New content Source: NFORMATI

CHIH_Q30 With whom does [this child/"child's name"] usually live?

INTERVIEWER: Read categories to respondent. If child lives with other parent and other relatives, select "With other parent".

- 1 With other parent
- 2 With other relatives such as grandparent, sibling, aunt
- 3 With foster or adoptive parents
- 4 Independently (alone or with others)
- 5 Other
- DK, RF

Universe: Respondents aged 18 and older who have at least one child 17 years old or less who is not living at home.

Source: Canadian Household Panel Survey (2008), CNH_Q10

CHIH_Q35 In what year did [this child/"child's name"] last live with you?

INTERVIEWER: Enter year. If necessary, ask: (In what year?)

If child has NEVER lived with respondent, enter 0000. This refers to the last year in which the child lived with the respondent at least half of the time. That is, the child lived with the respondent full-time, or the respondent had primary custody of the child and the child spent less than half of the time living elsewhere. Do not include temporary living situations such as vacations, holidays, or weekend visits.

|_|_||| Year (MIN: 0) (MAX: 2,014)

DK, RF

Universe: Respondents aged 18 and older who have at least one child 17 years old or less who is not living at home.

Source: Canadian Household Panel Survey (2008), CNH_Q09 - modified

CHIH_END

Child Custody 2 - sub-block (CHCU)

CHCU_BEG	
CHCU_R05	The next questions are about [the child/the children] who [is/are] living with you.
Universe:	Primary respondents who are living in a household where at least one child aged 14 or less is living.
Source:	Canadian Household Panel Survey (2008), CAH_R01
CHCU_Q05	Does [this child/"child's name"] usually live with you all of the time, more than half of the time, half the time, or less than half the time?
	 All of the time More than half of the Half of the time Less than half of the time DK, RF
Universe:	Primary respondents of a child aged 14 years or less.
Source:	Canadian Household Panel Survey (2008), CAH_Q04
CHCU_Q10	Is this child in a joint custodial arrangement with another parent who lives elsewhere?
	INTERVIEWER: The joint custody arrangement can be formal between parents, informal between parents, court ordered or court ordered in progress.
Universe:	Primary respondents of a child aged 14 years or less who is not living full-time at home.
Source:	Canadian Household Panel Survey (2008), CAH_Q05
CHCU_Q15	Where does (this child/"child's name"] usually live the rest of the time?
<u>د</u> ر	INTERVIEWER: Read categories to respondent. If child lives with other parent and other relatives, select "With other parent". With other parent With other relatives such as grandparent, sibling, aunt With foster or adoptive parents
IL.	 4 Independently (alone or with others) 5 Other DK, RF
Universe:	Primary respondents of a child aged 14 years or less who is not living full-time at home and who is not living in a shared living arrangement with the other parent.
Source:	Canadian Household Panel Survey (2008), CAH_Q06
CHCU_END	

Child's Health Problems (CHHE)

CHHE_BEG	
CHHE_Q05	Does ["child's name"] currently need or use medicine prescribed by a doctor, other than vitamins?
	1 Yes 2 No DK, RF
Universe:	Primary respondents of a child aged 14 years or less.
Source:	Canadian Household Panel Survey (2008), CHP_Q01
CHHE_Q10	Is this because of any medical, behavioral or other health condition?
	1 Yes 2 No DK, RF
Universe:	Primary respondents of a child aged 14 years or less who needs prescribed drugs.
Source:	Canadian Household Panel Survey (2008), CHP_Q02
CHHE_Q15	Is this a condition that has lasted or is expected to last for at least 12 months?
	1 Yes 2 No DK, RF
Universe:	2 No
Universe: Source:	2 No DK, RF Primary respondents of a child aged 14 years or less who currently needs prescribed
	2 No DK, RF Primary respondents of a child aged 14 years or less who currently needs prescribed drugs due to a health condition.
Source:	 No DK, RF Primary respondents of a child aged 14 years or less who currently needs prescribed drugs due to a health condition. Canadian Household Panel Survey (2008), CHP_Q03 Does ["child's name"] need or use more medical care, mental health or educational services than is usual for most children of the same age? Yes No

CHHE_Q25	Is this because of any medical, behavioral or other health condition?
	1 Yes 2 No DK, RF
Universe:	Primary respondents of a child aged 14 years or less who has special needs in terms of care or services.
Source:	Canadian Household Panel Survey (2008), CHP_Q05
CHHE_Q30	Is this a condition that has lasted or is expected to last for at least 12 months?
	1 Yes 2 No DK, RF
Universe:	Primary respondents of a child aged 14 years or less who needs more care or services than other children of the same age due to a health condition.
Source:	Canadian Household Panel Survey (2008), CHP_Q06
CHHE_Q35	Is ["child's name"] limited or prevented in any way in his ability to do the things most children of the same age can do?
	1 Yes 2 No DK, RF
Universe:	Primary respondents of a child aged 14 years or less.
Source:	Canadian Household Panel Survey, (2008), CHP_Q07
CHHE_Q4 0	Is this because of any medical, behavioral or other health condition?
	1 Yes 2 No DK, RF
Universe:	Primary respondents of a child aged 14 years or less who has one or more ability limitations.
Source:	Canadian Household Panel Survey (2008), CHP_Q08
CHHE_Q45	Is this a condition that has lasted or is expected to last for at least 12 months?
	1 Yes 2 No DK, RF
Universe:	Primary respondents of a child aged 14 years or less who has one or more ability limitations due to a health condition.
Source:	Canadian Household Panel Survey (2008), CHP_Q09

CHHE_Q50	Does ["child's name"] need or use special therapy, such as physical, occupational or speech therapy?
	1 Yes 2 No DK, RF
Universe:	Primary respondents of a child aged 14 years or less.
Source:	Canadian Household Panel Survey (2008), CHP_Q10
CHHE_Q55	Is this because of any medical, behavioral or other health condition?
	1 Yes 2 No DK, RF
Universe:	Primary respondents of a child aged 14 years or less who has special therapy needs.
Source:	Canadian Household Panel Survey (2008), CHP_Q11
CHHE_Q60	Is this a condition that has lasted or is expected to last for at least 12 months?
	1 Yes 2 No DK, RF
Universe:	Primary respondents of a child aged 14 years or less who has special therapy needs due to a health condition.
Source:	Canadian Household Panel Survey (2008), CHP_Q12
CHHE_Q65	Does ["child's name"] have any kind of emotional, developmental or behavioral problem for which he needs or gets treatment or counselling?
	1 Yes 2 No DK, RF
Universe:	Primary respondents of a child aged 14 years or less.
Source:	Canadian Household Panel Survey (2008), CHP_Q13
CHHE_Q70	Has this problem lasted or is expected to last for at least 12 months?
IL,	1 Yes 2 No DK, RF
Universe:	Primary respondents of a child aged 14 years or less who has an emotional, developmental, or behavioural problem that needs treatment or counselling.
Source:	Canadian Household Panel Survey (2008), CHP_Q14

CHHE_Q75	Has ["child's name"]'s health condition caused financial problems for your family?
	1 Yes 2 No DK, RF
Universe:	Primary respondents of a child aged 14 years or less who has a health condition that has lasted or is expected to last for at least 12 months.
Source:	Canadian Household Panel Survey (2008), CHP_Q15
CHHE_Q80	Have you or other family members cut down on the hours you work in order to care for ["child's name"]?
	1 Yes 2 No DK, RF
Universe:	Primary respondents of a child aged 14 years or less who has a health condition that has lasted or is expected to last for at least 12 months.
Source:	Canadian Household Panel Survey (2008), CHP_Q16
CHHE_Q85	Have you or other family members stopped working because of ["child's name"]'s health conditions?
	1 Yes 2 No DK, RF
Universe:	Primary respondents of a child aged 14 years or less who has a health condition that has lasted or is expected to last for at least 12 months.
Source:	Canadian Household Panel Survey (2008), CHP_Q17
CHHE_END	RMATION

Child Care Paid (FICP)

FICP_BEG	
FICP_Q05	In [2013], did you pay for child care, such as day care or babysitting, so that you could work at your paid job(s)?
	INTERVIEWER: Ensure that the respondent is including payments made for child care during school holidays. Do not count any expenses paid for working at an unpaid job. Do not double-count any expenses paid by the household that were already reported for (or by) another household member. Exclude payments to family members living with you.
	1 Yes 2 No DK, RF
Universe:	All respondents aged 16 to 54 years who have children and were employed at the time of the interview or at any time during the reference period.
Source:	Survey of Labour and Income Dynamics (2011), SP_Q020
FICP_Q10	What was the total amount you paid for child care in [2013] so that you could work at your paid job(s)?
	<u>INTERVIEWER</u> : Do not double-count any expenses paid by the household that were already reported for (or by) another member.
	_ _ _ _ _ Dollars (MIN: 1) (MAX: 100,000)
	DK, RF
Universe:	All respondents aged 16 to 54 years who reported having paid for child care in question FICP_Q05.
Source:	Survey of Labour and Income Dynamics (2011), SP_Q025
FICP_END	ant
M),

Support Payments (FISP)

FISP_BEG

- FISP_R05 The next few questions are about support payments that you may have received from a former spouse or partner or paid to a former spouse or partner.
- Universe: All respondents aged 16 to 54 years who have children.

Source: New content

FISP_Q05 In [2013], did you receive any support payments from a former spouse or partner? That is, spousal support (alimony), separation allowance, or child support.

Include only support payments actually received. Exclude all other gifts or transfers of money.

<u>INTERVIEWER</u>: "Support payments" are covered by an agreement to pay a fixed amount on a regular basis.

- 1 Yes 2 No DK, RF
- Universe: All respondents aged 16 to 54 years who have children

Source: Survey of Labour and Income Dynamics (2011, SP, Q001

FISP_Q10 What was the total amount you received in support payments in [2013]?

	_ _ _ _ Dollars (MIN: 1)
	(MAX: 999,995)
	DK, RF
Universe:	Respondents aged 16 to 54 years who received support payments from a former spouse or partner.
Source:	Survey of Labour and Income Dynamics (2011), SP_Q005
FISP_Q15	In [2013], did you pay any support payments to a former spouse or partner?
	Include only support payments actually paid. Exclude all other gifts or transfers of money.
	1 Yes 2 No DK, RF
Universe:	All respondents aged 16 to 54 years who have children.
Source:	Survey of Labour and Income Dynamics (2011), SP_Q010

FISP_Q20 What was the total amount you paid in support payments in [2013]?

|_|_|_|_| Dollars (MIN: 1) (MAX: 999,995)

MFORMATION COPYDONOTUSE TO REPORT

Caregiving (CGSC)

CGSC_BEG

CGSC_R05 The next questions ask about help or care you may have given to family, friends or neighbours for a long-term illness, disability or aging. This help may include driving them, shopping with or for them, helping with housework, personal care or <u>anything else</u>. Please exclude paid help provided to clients or patients, or help provided on behalf of an organization.

INTERVIEWER: A long-term health condition is one that has lasted or is expected to last 6 months or longer.

Help or care includes: indoor household chores (cleaning, washing, troning, shopping, etc.); outdoor chores (cutting grass, shoveling, home repairs, etc.); driving care receiver to appointments or to do errands; banking, financing; coordinating care needs; administering medication; helping with personal care (bathing, cutting nails, etc.); or any other activity the respondent provided help with.

Excludes paid help the respondent provided to clients or patients, or help provided on behalf of an organization.

Universe: All respondents.

Source: General Social Survey - Caregiving and Care Receiving (2012), ICG_R110 - modified

CGSC_Q05 Since January [2012], have you helped or cared for someone who had a long-term health condition or a physical or mental disability?

	1 Yes
	2 No 🔷
	DK, RF
Universe:	All respondents.
Source:	General Social Survey - Caregiving and Care Receiving (2012), ICG_Q110 - modified
CGSC_Q10	Since January [2012], have you helped or cared for someone who had <u>problems related</u> to aging?



Universe:

Respondents who did not provide care to someone with a long-term health condition or a physical or mental disability during the reference period.

General Social Survey - Caregiving and Care Receiving (2012), ICG_Q115 - modified

CGSC_END

Source:

Months in which care was given (CGMP)

CGMP_BEG

CGMP_Q05 Since January [2012], in what months did you provide care?

INTERVIEWER: Show card #20 to respondent. Mark all that apply.

	00 01 02 03 04 05 06 07 08 09 10 11 12 13	Provided care in all months January 2012 February 2012 March 2012 April 2012 June 2012 July 2012 August 2012 September 2012 October 2012 November 2012 December 2012
	14	January 2013 February 2013
	15	March 2013
	16	April 2013
	17	May 2013
	18	June 2013
	19	July 2013
	20	August 2013
	21	September 2013
	22	October 2013
	23	November 2018
	24	December 2013
	25	January 2014
	26	February 2014
	27	March 2014
	28	April 2014
	29	May 2014
	30	June 2014
	31	July 2014
	32	August 2014
.C	33 34	September 2014 October 2014
\sim	35	November 2014
	36	December 2014
-	DK, RF	
	\mathcal{D} \mathbf{R} , \mathbf{R}	

Universe:

Respondents who provided care during the reference period.

Source: New Content

CGMP_END

Number of hours of help provided by respondent (CGHP)

CGHP_BEG

CGHP_Q10 In an average week, how many hours of care or help did you provide?

INTERVIEWER: This refers to a typical week in which care was given. If the number of hours of weekly care provided varied significantly over the reference period, this may be difficult to calculate. Please stress that we are looking for an "average" or what happened most of the time.

Refers to help given during the reference period for a long-term health condition, physical or mental disability or problems related to aging. Include help to family, friends, or neighbours. Excludes paid help to clients or patients, or help provided on behalf of an organization.

SET

|_|_| Hours (MIN: 0) (MAX: 168)

DK, RF

Respondents who provided care during the reference period. Universe:

General Social Survey - Caregiving and Care Receiving (2012), HAP_Q10 - modified Source:

CGHP_END

Number of people helped by the respondent (CGPP)

CGPP_BEG

CGPP_Q10 How many family members, friends or neighbours have you helped?

INTERVIEWER: Help includes all previously mentioned activities such as transportation, meal preparation, house maintenance, personal care, medical treatments, scheduling, panking or anything else.

Refers to help given during the reference period for a long-term health condition, physical or mental disability or problems related to aging.

Excludes paid help the respondent provided to clients or patients, or help provided on SETC behalf of an organization.

|_|_| (MIN: 1) (MAX: 60)

DK, RF

Respondents who provided care during the reference period. Universe:

care k General Social Survey - Caregiving and Care Receiving (2012), PAR_Q10 - modified Source:

CGPP_END

Relationship to the Primary Care Receiver (CGPR)

CGPR_BEG CGPR_R10 Now some questions about the person to whom, since January [2012], you have dedicated the most time and resources because of a long-term health condition, a physical or mental disability, or problems related to aging. INTERVIEWER: Refers to care or help given to family, friends or neighbours. Excludes paid help to clients or patients, or help provided on behalf of an organization. Universe: Respondents who provided care during the reference period to more than one person. General Social Survey - Caregiving and Care Receiving (2012), PRN_R10B - modified reference period Source: CGPR Q10 What is the first name of this person? (30 spaces) DK, RF Universe: Respondents who provided care during the reference period. General Social Survey - Caregiving and Care Receiving (2012), PRN_Q10 Source: CGPR_Q20 How old is [this person/"person's name"]? INTERVIEWER: If [person's name/this person] is deceased, please enter <995>. |_|_| Age (MIN: 0) (MAX: 995) DK, RF Universe: Respondents who provided care during the reference period. General Social Survey - Caregiving and Care Receiving (2012), PRN_Q20 Source: How old was [this person/"person's name"] at the time of his/her death? CGPR Q30 |_|_| Age (MIN: 0) (MAX: 130) DK, RF Universe: Respondents who provided care to someone during the reference period who is now deceased. Source: General Social Survey - Caregiving and Care Receiving (2012), PRN_Q30

CGPR_Q35 What [was/is] the relationship of [this person/"person's name"] to you?

INTERVIEWER: Please be mindful to the direction of the relationship - it is always to the respondent.

	 Husband Wife Partner of respondent Ex-husband Ex-wife Ex-wife Ex-partner of respondent Son of respondent Daughter of respondent Mother of respondent Mother of respondent Sister of respondent Grandson of respondent Granddaughter of respondent Grandfather of respondent Grandmother of respondent Son-in-law of respondent
	 16 Grandmother of respondent 17 Son-in-law of respondent 18 Daughter-in-law of respondent 19 Father-in-law of respondent 20 Mother-in-law of respondent 21 Brother-in-law of respondent
	 22 Sister-in-law of respondent 23 Nephew of respondent 24 Niece of respondent 25 Uncle of respondent 26 Aunt of respondent
	 27 Cousin of respondent 28 Close friend of espondent 29 Neighbour of respondent 30 Co-worker of respondent 31 Other
Universe:	DK, RF Respondents who provided care during the reference period.
Source:	General Social Survey - Caregiving and Care Receiving (2012), PRG_Q10
CGPR_Q40	What [was/is] [this person/"person's name"]'s sex?
M	1 Male 2 Female DK, RF
Universe:	Respondents who provided care during the reference period to someone whose sex is not indicated by their relationship.
Source:	General Social Survey - Caregiving and Care Receiving (2012), PRG_Q20
CGPR_END	

Distance to Care Receiver (CGDI)

CGDI_BEG

CGDI_Q05 [How close does [this person/"person's name"] live to you?/At the time you were providing help, how close did [this person/"person's name"] live to you?]

INTERVIEWER: Read categories to respondent.

- In the same household 1
- 2 In the same building
- 3 Less than 10 minutes by car
- 10 minutes to less than 30 minutes by car 4
- 5 30 minutes to less than 1 hour by car
- 6 1 hour to less than 3 hours by car
- 7 3 hours or more by car
- DK, RF

Respondents who provided care during the reference period. Universe:

SF-TOREPOR ,eri eving (20, convolution) General Social Survey - Caregiving and Care Receiving (2012), PRD_Q10 Source:

CGDI_END

Care Giving Impact on Finances and Work (CGIW)

CGIW_BEG	
CGIW_Q05	Did providing this care cause financial problems for you?
	1 Yes 2 No DK, RF
Universe:	Respondents who provided care during the reference period.
Source:	Respondents who provided care during the reference period. Canadian Household Panel Survey (2008), CHP_Q15 - modified
CGIW_Q10	Did you cut down on the hours you work in order to provide this care?
	1 Yes 2 No DK, RF
Universe:	Respondents who provided care during the reference period.
Source:	Canadian Household Panel Survey (2008), CHP_Q16 - modified
CGIW_Q15	Did you stop working altogether in order to provide this care?
	1 Yes 2 No DK, RF
Universe:	Respondents who provided care during the reference period.
Source:	Canadian Household Panel Survey (2008), CHP_Q17 - modified
CGIW_END	RMATION

Disability (DSDS)

DSDS_BEG

DSDS_R05 The following questions are about difficulties you may have doing certain activities. Please tell me only about difficulties or conditions that have lasted or are expected to last for six months or more.

Universe: All respondents.

Source: Canadian Survey on Disability (2012), XDSQ_R01B

DSDS_Q05 **Do you have any difficulty seeing or hearing?**

INTERVIEWER: Read categories to respondent.

If respondent indicates that he/she uses glasses, contact lenses, a hearing aid or a cochlear implant ask for a response based on their ability to see or hear when using their seeing or hearing aid.

1No2Sometimes3Often4AlwaysDK, RF

All respondents.

Universe:

Source: Canadian Survey on Disability (2012), XQSQ_Q01

DSDS_Q10 Do you have any difficulty walking, using stairs, using your hands or fingers, or doing other physical activities?

INTERVIEWER: Read categories to respondent.

1No2Sometimes3Often4Always

Universe: Source:

DSDS

Canadian Survey on Disability (2012), XDSQ_Q02

Again, please answer for difficulties or conditions that have lasted or are expected to last for six months or more.

Universe: All respondents.

DK

All respondents.

Source: Canadian Survey on Disability (2012), XDSQ_R03

DSDS_Q15 Do you have any difficulty learning, remembering or concentrating?

INTERVIEWER: Read categories to respondent.

- 1 No
- 2 Sometimes
- 3 Often
- Always 4
- DK, RF
- Universe: All respondents.
- Source: Canadian Survey on Disability (2012), XDSQ_Q03

FRÓ Please remember that your answers will be kept strictly confidential! DSDS_Q20

Do you have any emotional, psychological or mental health conditions? These may include anxiety, depression, bipolar disorder, substance abuse, anorexia, as well as other conditions.

INTERVIEWER: Read categories to respondent.

- 1 No
- 2 **Sometimes**
- 3 Often
- 4 Always
- DK, RF

Universe: All respondents.

- Canadian Survey on Disability (2012), XDSQ_Q04 Source:
- Do you have any other bealth problem or condition that has lasted or is expected to last DSDS_Q25 for six months or more?
 - 1 Yes 2 No DK, RF

Universe:

All respondents who did not report a health problem or condition in DSDS_Q05, DSDS_Q10, DSDS_Q15 and DSDS_Q20

Source:

anadian Survey on Disability (2012), XDSQ_Q05

DSDS_Q30 How often does this health problem or condition limit your daily activities?

INTERVIEWER: Read categories to respondent.

If respondent indicated more than one health problem or condition in DSDS_S25, ask for a response based on the health problem or condition that most limits his/her daily activities.

1 Never 2 Rarely LEPOF 3 Sometimes 4 Often 5 Always DK, RF Universe: All respondents who reported another health problem or condition in DSDS_Q25. Source: Canadian Survey on Disability (2012), XDSQ_Q06 Do you wear glasses or contact lenses to improve your vision? DSDS_Q35 Yes 1 2 No DK, RF Universe: All respondents who reported at least one health problem or condition (in DSDS_Q05 or DSDS_Q10 or DSDS_Q15 or DSDS_Q20 or DSDS_Q30). Source: Canadian Survey on Disability (2012), XDSQ_Q07 DSDS_Q40 [With your glasses or contact lenses, which/Which] of the following best describes your ability to see? You... INTERVIEWER: Read categories to respondent. Have no difficulty seeing 1 2 Have some difficulty (seeing) 3 Have a lot of difficulty (seeing) 4 Are blind or legally blind DK, RF All respondents who reported at least one health problem or condition (in DSDS_Q05 or DSDS_Q10 or DSDS_Q15 or Universe: DSDS_Q20 or DSDS_Q30). Conadian Survey on Disability (2012), XDSQ_Q08 Source:

DSDS_Q41	How often does this [difficulty/condition] limit your daily activities?
	INTERVIEWER: Read categories to respondent.
	 Never Rarely Sometimes Often Always Alk ays DK, RF All respondents who have difficulty seeing. Canadian Survey on Disability (2012), XDSQ_Q09 Do you use a hearing aid or cochlear implant?
Universe:	All respondents who have difficulty seeing.
Source:	Canadian Survey on Disability (2012), XDSQ_Q09
DSDS_Q45	Do you use a hearing aid or cochlear implant?
	1 Yes 2 No DK, RF
Universe:	All respondents who reported at least one health problem or condition (in DSDS_Q05 or DSDS_Q10 or DSDS_Q10 or DSDS_Q10 or DSDS_Q30).
Source:	Canadian Survey on Disability (2012), XDSQ_Q10
DSDS_Q50	[With your hearing aid or cochlear implant, which/Which] of the following best describes your ability to hear? You
	INTERVIEWER: Read categories to respondent.
	 Deaf - refers to individuals with a severe to profound hearing loss, with little or no residual hearing. Have no difficulty hearing Have some difficulty (hearing) Have a lot of difficulty (hearing)
	4 Cannot hear at all 5 Are deaf DK, RF
Universe:	All respondents who reported at least one health problem or condition (in DSDS_Q05 or DSDS_Q10 or DSDS_Q15 or DSDS_Q20 or DSDS_Q30).
Source:	Canadian Survey on Disability (2012), XDSQ_Q11

DSDS_Q55 How often does this [difficulty/condition] limit your daily activities?

INTERVIEWER: Read categories to respondent.

- 2 Rarely
- 3 Sometimes
- 4 Often
- 5 Always
- DK, RF
- Universe: All respondents who reported having difficulty hearing.
- Source: Canadian Survey on Disability (2012), XDSQ_Q12
- DSDS_R65 The next questions are about your ability to move around, even when using an aid such as a cane. Again, please answer for any difficulties or conditions that have lasted or are expected to last for six months or more.
- Universe: All respondents who reported at least one health problem or condition (in DSDS_Q05 or DSDS_Q10 or DSDS_Q15 or DSDS_Q20 or DSDS_Q30).
- Source: Canadian Survey on Disability (2012), XDSQ_R13
- DSDS_Q65 How much difficulty do you have walking on a flat surface for 15 minutes without resting?

INTERVIEWER: Read categories to respondent. This corresponds to the regular wolking pace of the respondent. Respondent should only consider dids that provide minimal support such as a cane, walking stick or crutches.

- 1No difficulty2Some difficulty
- 3 A lot of difficulty
- 4 You cannot do at all DK, RF

Universe:

All respondents who reported at least one health problem or condition (in DSDS_Q05 or DSDS_Q10 or DSDS_Q15 or DSDS_Q20 or DSDS_Q30).

Source:

anadian Survey on Disability (2012), XDSQ_Q13

DSDS_Q70 How much difficulty do you have walking up or down a flight of stairs, about 12 steps without resting?

<u>INTERVIEWER</u>: Read categories to respondent. This corresponds to the regular walking pace of the respondent. Respondent should only consider aids that provide minimal support such as a cane, walking stick or crutches.

- No difficulty
- 2 Some difficulty
- 3 A lot of difficulty
- 4 You cannot do at all

DK, RF

- Universe: All respondents who reported at least one health problem or condition (in DSDS_Q05 or DSDS_Q10 or DSDS_Q15 or DSDS_Q20 or DSDS_Q30).
- Source: Canadian Survey on Disability (2012), XDSQ_Q14
- DSDS_Q75 How often [does this difficulty walking limit/does this difficulty using stairs limit/do these difficulties limit] your daily activities?

INTERVIEWER: Read categories to respondent.

- 1 Never
- 2 Rarely
- 3 Sometimes
- 4 Often
- 5 Always
- DK, RF
- Universe: All respondents who reported having mobility difficulties.
- Source: Canadian Survey on Disability (2012), XDSQ_Q15
- DSDS_R80 The next questions deal with flexibility and dexterity. (Again, answer for difficulties or conditions that have lasted or are expected to last for 6 months or more.)
- Universe: All respondents who reported at least one health problem or condition (in DSDS_Q05 or DSDS_Q10 or DSDS_Q15 or DSDS_Q20 or DSDS_Q30).

Source:

Canadian Survey on Disability (2012), XDSQ_R16

How much difficulty do you have bending down and picking up an DSDS_Q80 object from the floor?

INTERVIEWER: Read categories to respondent.

- 1 No difficulty
- 2 Some difficulty
- 3 A lot of difficulty
- 4 You cannot do at all
- DK, RF
- REPOR All respondents who reported at least one health problem or condition (in DSDS_Q05 Universe: or DSDS_Q10 or DSDS_Q15 or DSDS_Q20 or DSDS_Q30).
- Canadian Survey on Disability (2012), XDSQ_Q16 Source:

How much difficulty do you have reaching in any direction, for DSDS_Q85 example above your head? ISF

INTERVIEWER: Read categories to respondent.

- No difficulty 1
- 2 Some difficulty
- 3 A lot of difficulty
- 4 You cannot do at all
- DK, RF
- All respondents who reported at least one health problem or condition (in DSDS_Q05 Universe: or DSDS_Q10 or DSDS_Q15 or DSDS_Q20 or DSDS_Q30).
- Canadian Survey on Disability (2012), XDSQ_Q17 Source:
- How often [does this difficulty bending and picking up an object DSDS_Q90 limit/does this difficulty reaching limit/do these difficulties limit] your daily activities?

INTERVIEWER: Read categories to respondent.

1 Never 2

3

Rarely Sometimes Often

Always DK. RF

Unive Source

All respondents who reported having agility difficulties.

Canadian Survey on Disability (2012), XDSQ_Q18

DSDS_Q95 How much difficulty do you have using your fingers to grasp small objects like a pencil or scissors?

INTERVIEWER: Read categories to respondent.

- 1 No difficulty
- 2 Some difficulty
- A lot of difficulty 3
- You cannot do at all 4
- DK, RF
- REPORT Universe: All respondents who reported at least one health problem or condition (in DSDS_Q05 or DSDS_Q10 or DSDS_Q15 or DSDS_Q20 or DSDS_Q30).
- Canadian Survey on Disability (2012), XDSQ_Q19 Source:
- How often does this difficulty using your fingers limit your daily DSDS_Q100 activities?

INTERVIEWER: Read categories to respondent.

	<u>11</u>	<u>NIERVIEWER</u> : Read categories to respondent.
	1 2 3 4 5 5	Sometimes Often
Unive	rse: A	Il respondents who reported having dexterity difficulties.
Sourc	e: C	Canadian Survey on Disability (2012), XDSQ_Q20
DSDS 5		e next questions are about pain due to a condition that has lasted or expected to last for 6 months or more.
Unive		respondents who reported at least one health problem or condition (in DSDS_Q05 DSDS_Q10 or DSDS_Q15 or DSDS_Q20 or DSDS_Q30).
Sourc	e: Ca	nadian Survey on Disability (2012), XDSQ_R21
DSDS 5	Q	You have pain that is always present? Yes No
Unive	\sim	respondents who reported at least one health problem or condition (in DSDS_Q05

or DSDS_Q10 or DSDS_Q15 or DSDS_Q20 or DSDS_Q30).

Source: Canadian Survey on Disability (2012), XDSQ_Q21

DSDS_Q110 Do you have periods of pain that reoccur from time to time?

- 1 Yes 2 No DK, RF
- All respondents who reported at least one health problem or condition (in DSDS_Q05 Universe: or DSDS_Q10 or DSDS_Q15 or DSDS_Q20 or DSDS_Q30). FROR
- Canadian Survey on Disability (2012), XDSQ_Q22 Source:

DSDS_Q115 How often does this pain limit your daily activities?

INTERVIEWER: Read categories to respondent.

If the respondent has both pain that is always present and pain that re-occurs from time to time, ask them about the pain that bothers them the most. If respondent indicates that pain is controlled by medication or therapy ask for a response based on when the respondent is using medication or therapy.

- 1 Never
- 2 Rarely
- 3 Sometimes
- 4 Often
- 5 Always
- DK, RF
- Universe: All respondents who reported having pain difficulties.
- Canadian Survey on Disability (2012), XDSQ Q23 Source:
- DSDS_Q120 When you are experiencing this pain, how much difficulty do you have with your daily activities?

INTERVIEWER: Read categories to respondent.

If the respondent has both pain that is always present and pain that re-occurs from time to time, ask them about the pain that bothers them the most. If respondent indicates that pain is controlled by medication or therapy ask for a response based on when the respondent is using medication or therapy.

3 Δ DK, RF

No difficulty Some difficulty A lot of difficulty You cannot do most activities

Universe: All respondents with pain difficulties that limit their activities.

Source: Canadian Survey on Disability (2012), XDSQ_Q24

DSDS_Q125	Do you think you have a condition that makes it difficult in general for you to learn? This may include learning disabilities such as dyslexia, hyperactivity, attention problems as well as other conditions.
	1 Yes 2 No DK, RF
Universe:	All respondents who reported at least one health problem or condition (in DSDS_Q05 or DSDS_Q10 or DSDS_Q15 or DSDS_Q20 or DSDS_Q30).
Source:	Canadian Survey on Disability (2012), XDSQ_Q25
DSDS_Q130	Has a teacher, doctor or other health care professional ever said that you had a learning disability?
	1 Yes 2 No DK, RF
Universe:	All respondents who reported at least one health problem or condition (in DSDS_Q05 or DSDS_Q15 or DSDS_Q20 or DSDS_Q30).
Source:	Canadian Survey on Disability (2012), XDSQ_Q26
DSDS_Q135	How often are your daily activities limited by this condition?
	INTERVIEWER: Read categories to respondent.
	1 Never 2 Rarely 3 Sometimes 4 Often 5 Always DK, RF
Universe:	All respondents who reported having learning difficulties.
Source:	Canadian Survey on Disability (2012), XDSQ_Q27
DSDS_Q140	 How much difficulty do you have with your daily activities because of this condition? INTERVIEWER: Read categories to respondent. 1 No difficulty 2 Some difficulty 3 A lot of difficulty 4 You cannot do most activities DK, RF
Universe:	All respondents with learning difficulties that limit their activities.
Source:	Canadian Survey on Disability (2012), XDSQ_Q28

DSDS_Q145	Has a doctor, psychologist or other health care professional ever said that you had a developmental disability or disorder? These may include Down syndrome, autism, Asperger syndrome, mental impairment due to lack of oxygen at birth, etc.
	1 Yes 2 No DK, RF
Universe:	All respondents who reported at least one health problem or condition (in DSDS_Q05 or DSDS_Q10 or DSDS_Q10 or DSDS_Q15 or DSDS_Q20 or DSDS_Q30).
Source:	Canadian Survey on Disability (2012), XDSQ_Q29
DSDS_Q150	How often are your daily activities limited by this condition?
	INTERVIEWER: Read categories to respondent.
	1 Never 2 Rarely 3 Sometimes 4 Often
	2 Rarely
	3 Sometimes 4 Often
	5 Always
	DK, RF
Universe:	All respondents who reported having a developmental disability or disorder.
Source:	Canadian Survey on Disability (2012), XDSQ_Q30
DSDS_Q155	How much difficulty do you have with your daily activities because of this condition?
	INTERVIEWER: Read categories to respondent.
	1 No difficulty
	2 Some difficulty
	 A lot of difficulty You cannot do most activities
	DK, RF
Universe:	All respondents with a developmental disability or disorder that limits their daily activities.
Source:	Canadian Survey on Disability (2012), XDSQ_Q31
DSDS_R160	Again, please answer for any conditions that have lasted or are expected to last for six months or more.
Universe:	All respondents who did not report an emotional, psychological or mental health condition in DSDS_Q20.
Source:	Canadian Survey on Disability (2012), XDSQ_R32

DSDS_Q160	Do you have an emotional, psychological or mental health condition? These may include anxiety disorder, depression, bipolar disorder, substance abuse, anorexia as well as other conditions.
	1 Yes 2 No DK, RF
Universe:	All respondents who did not report an emotional, psychological or mental health condition in DSDS_Q20.
Source:	Canadian Survey on Disability (2012), XDSQ_Q32
DSDS_Q165	[You mentioned earlier that you have an emotional, psychological or mental health condition. How/How] often are your daily activities limited by this condition? INTERVIEWER: Read categories to respondent.
	If respondent indicates that the condition is controlled by medication or therapy ask for a response based on when the respondent is using medication or therapy.
	1 Never 2 Rarely 3 Sometimes 4 Often 5 Always DK, RF
Universe:	All respondents who reported having emotional, psychological, or mental health difficulties.
Source:	Canadian Survey on Disability (2012), XDSQ_Q33
DSDS_Q170	When you are experiencing this condition, how much difficulty do you have with your daily activities? INTERVIEWER: Read categories to respondent. No difficulty Some difficulty A lot of difficulty You cannot do most activities DK, RF
Universe:	All respondents with emotional, psychological, or mental health difficulties that limit their activities.
Source:	Canadian Survey on Disability (2012), XDSQ_Q34

DSDS_Q175 Do you have any ongoing memory problems or periods of confusion? Exclude occasional forgetfulness such as not remembering where you put your keys.

<u>INTERVIEWER</u>: These difficulties are often associated with diseases such as Alzheimer's and other dementias or may be the result of a brain injury.

1 Yes 2 No DK, RF

- Universe: All respondents who reported at least one health problem or condition (in DSDS_Q05 or DSDS_Q10 or DSDS_Q15 or DSDS_Q20 or DSDS_Q30).
- Source: Canadian Survey on Disability (2012), XDSQ_Q35

DSDS_Q180 How often are your daily activities limited by this problem?

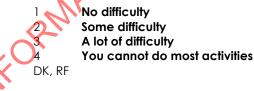
INTERVIEWER: Read categories to respondent.

If respondent indicates that problem is controlled by medication or therapy ask for a response based on when the respondent is using medication or therapy.

- 1 Never
- 2 Rarely
- 3 Sometimes
- 4 Often
- 5 Always
- DK, RF
- Universe: All respondents who reported having memory difficulties.
- Source: Canadian Survey on Disability (2012), XDSQ_Q36

DSDS_Q185 How much difficulty do you have with your daily activities because of this problem?

INTERVIEWER: Read categories to respondent.



All respondents with memory difficulties that limit their daily activities.

Source: Canadian Survey on Disability (2012), XDSQ_Q37

Unive

DSDS_Q190 Do you have any other health problem or condition that has lasted or is expected to last for six months or more?

INTERVIEWER: Ask respondent to specify new conditions only, not conditions already discussed.

1 Yes 2 No DK, RF

- REPOR All respondents who reported at least one health problem or condition (in DSDS_Q05 Universe: or DSDS_Q10 or DSDS_Q15 or DSDS_Q20 or DSDS_Q30).
- Source: Canadian Survey on Disability (2012), XDSQ_Q38

How often does this health problem or condition limit your daily DSDS_Q195 activities?

INTERVIEWER: Read categories to respondent.

If respondent indicated more than one health problem or condition in DSDS_S190, ask respondent for a response based on the health problem or condition that limits the most his/her daily activities.

- 1 Never
- 2 Rarely
- 3 Sometimes
- 4 Often
- 5 Always DK, RF
- Universe: All respondents who reported any other problem or condition in DSDS_Q190.
- Canadian Survey on Disability (2012), XDSQ_Q39 Source: NFORMATION

DSDS_END

Main Cause (DSMC)

DSMC_BEG

- DSMC_R05 You reported earlier that you have a condition or health problem that limits your daily activities.
- Universe: All respondents who reported a problem or condition in the DSDS block.

Source: Canadian Survey on Disability (2012), XMAC_R01

DSMC_Q10 At what age did you first start having any difficulty or activity limitation?

<u>INTERVIEWER</u>: Maximum is [age of respondent] (if age less than 1 year, enter 0). If respondent indicated more than one difficulty or activity limitation, enter age for first difficulty or activity limitation.

Encourage the respondent to give their best estimate - try not to accept "Don't Know" as a response as this is important information. Probe if necessary.

|_|_| Age (MIN: 0) (MAX: 130)

DK, RF

- Universe: All respondents who reported a problem or condition in the DSDS block.
- Source: Canadian Survey on Disability (2012), XMAC_Q01
- DSMC_R15 We've been discussing various limitations that people may face. Now, I'd like to ask you about the main condition that may contribute to the difficulties that you have mentioned.
- Universe: All respondents who reported a problem or condition in the DSDS block.

Source: Canadian Survey on Disability (2012), XMAC_R02

DSMC_Q15 What is the main medical condition which causes you the most difficulty or limits your activities?

NTERVIEWER: Please enter the condition(s) which cause the most difficulty, to a maximum of 2. Only one condition per text box. Enter "#" sign in text box if list is completed.

(50 spaces) DK, RF

Universe: All respondents who reported a problem or condition in the DSDS block.

Source: Canadian Survey on Disability (2012), XMAC_Q02

FROR

DSMC_Q20 Which of the following best describes the cause of [this condition, [name of condition]/the second condition you mentioned, [name of second condition]?

INTERVIEWER: Read categories to respondent. Mark all that apply.

- 1 Existed at birth
- 2 **Disease or illness**
- 3 Non-work related accident or injury
- ighter interestions of the second sec Work-related cause (e.g. accident, injury, exposure to toxins, high levels of stress)

4

Universe:

Source:

DSMC_END

2016-04-14

Health Module Introduction (HEIN)

HEIN_BEG

HEIN_R05 The next few questions are about your health.

MFORMATION

Self-Reported Health (HERH)

HERH_BEG

HERH_Q05 In general, would you say your health is excellent, very good, good, fair, or poor?

INTERVIEWER: Health can include both physical and mental health.

OREPOR 1 Excellent 2 Very good 3 Good 4 Fair 5 Poor DK, RF Universe: All respondents. Source: PIAAC I_Q08 Compared to one year ago, how would you say your health is now? Is it: HERH_Q10 INTERVIEWER: Read categories to respondent 1 Much better now than 1 year ago 2 Somewhat better now than 1 year ago 3 About the same as 1 year ago 4 Somewhat worse now than 1 year ago 5 Much worse now than 1 year ago DK, RF Universe: All respondents. Canadian Community Health Survey - Annual Component (2010), GEN_Q02 Source: HERH_Q15 In general, would you say your mental health is: INTERVIEWER. Read categories to respondent. Excellent Very good Good Fair Poor DK, RF Univers All respondents. Source: Canadian Community Health Survey - Annual Component (2010), GEN_Q02B

HERH_END

Mental Health (HEMH)

HEMH_BEG	
HEMH_R05	The following questions deal with feelings you may have had during the past month.
Universe:	All respondents.
Source:	Canadian Community Health Survey - Mental Health (2012), DIS_R01
HEMH_Q05	During the past month, that is from [date 30 days before interview] to yesterday, about how often did you feel:
	tired out for no good reason?
	INTERVIEWER: Read categories to respondent.
	1 All of the time 2 Most of the time 3 Some of the time 4 A little of the time 5 None of that time DK, RF
Universe:	All respondents.
Source:	Canadian Community Health Survey - Mental Health (2012), DIS_Q01A
HEMH_Q10	(During the past month, that is from [date 30 days before interview] to yesterday, about how often did you feel:)
R	nervous? INTERVIEWER: If necessary, read categories to respondent. All of the time Most of the time Some of the time A little of the time None of that time DK, RF
Universe:	All respondents.
Source:	Canadian Community Health Survey - Mental Health (2012), DIS_Q01B

HEMH_Q15 (During the past month, that is from [date 30 days before interview] to yesterday, about how often did you feel:)

so nervous that nothing could calm you down?

INTERVIEWER: If necessary, read categories to respondent.

- 1 All of the time
- 2 Most of the time
- 3 Some of the time
- 4 A little of the time
- 5 None of that time

DK, RF

- Universe: All respondents who reported feeling nervous in the last 30 days.
- Source: Canadian Community Health Survey Mental Health (2012), DIS_Q01C

HEMH_Q20 (During the past month, that is from [date 30 days before interview] to yesterday, about how often did you feel:)

hopeless?

INTERVIEWER: If necessary, read categories to respondent.

- 1 All of the time
- 2 Most of the time
- 3 Some of the time
- 4 A little of the time
- 5 None of that time
- DK, RF
- Universe: All respondents.

Source: Canadian Community Health Survey - Mental Health (2012), DIS_Q01D

HEMH_Q25 (During the past month, that is from [date 30 days before interview] to yesterday, about how often did you feel:)

restless or fidgety?

NIERVIEWER: If necessary, read categories to respondent.

All of the time
Most of the time
Some of the time

- Some of the time
- A little of the time None of that time
- 5 None DK, RF

Universe: All respondents.

3

4

Source: Canadian Community Health Survey - Mental Health (2012), DIS_Q01E

2480

HEMH_Q30 (During the past month, that is from [date 30 days before interview] to yesterday, about how often did you feel:)

	so restless that you could not sit still?	
	INTERVIEWER: If necessary, read categories to respondent.	
	 All of the time Most of the time Some of the time A little of the time None of that time 	
Universe:	All respondents who reported feeling restless in the last 30 days.	
Source:	Canadian Community Health Survey - Mental Health (2012), DIS_Q01F	
HEMH_Q35	(During the past month, that is from [date 30 days before interview] to yesterday, about how often did you feel:)	
	sad or depressed?	
	INTERVIEWER: If necessary, read categories to respondent.	
	1 All of the time 2 Most of the time 3 Some of the time 4 A little of the time 5 None of that time DK, RF	
Universe:	All respondents.	
Source:	Canadian Community Health Survey - Mental Health (2012), DIS_Q01G	
HEMH_Q40	(During the past month, that is from [date 30 days before interview] to yesterday, about how often did you feel:)	
	so depressed that nothing could cheer you up?	
INFO	INTERVIEWER: If necessary, read categories to respondent. All of the time 2 Most of the time 3 Some of the time 4 A little of the time 5 None of that time DK, RF	
Universe:	All respondents who reported feeling depressed in the last 30 days.	
Source:	Canadian Community Health Survey - Mental Health (2012), DIS_Q01H	

HEMH_Q45 (During the past month, that is from [date 30 days before interview] to yesterday, about how often did you feel:)

that everything was an effort?

INTERVIEWER: If necessary, read categories to respondent.

- 1 All of the time
- 2 Most of the time
- 3 Some of the time
- 4 A little of the time
- 5 None of that time

DK, RF

- Universe: All respondents.
- Source: Canadian Community Health Survey Mental Health (2012), DIS_Q011

HEMH_Q50 (During the past month, that is from [date 30 days before interview] to yesterday, about how often did you feel:)

worthless?

INTERVIEWER: If necessary, read categories to respondent.

- 1 All of the time
- 2 Most of the time
- 3 Some of the time
- 4 A little of the time
- 5 None of that time
- DK, RF
- Universe: All respondents.
- Source: Canadian Community Health Survey Mental Health (2012), DIS_Q01J

HEMH_END

REPOR

Intentions to Have Children (HEIC)

HEIC_BEG	
HEIC_R05	The next questions are about your intentions to have [another child/a child].
Universe:	Respondents aged 18 to 49 years old.
Source:	General Social Survey - Family (2011), FI_R100
HEIC_Q05	[Are you/Is your spouse or partner] currently pregnant?
	1 Yes 2 No DK, RF
Universe:	Respondents aged 18 to 49 years old who are female and/or are married or living common-law.
Source:	General Social Survey - Family (2011), FI_Q100
HEIC_Q10	Do you intend to have [another child/a child] cometime (biological or adopted)?
	1 Yes 2 No DK, RF
Universe:	Respondents aged 18 to 49 years old.
Source:	General Social Survey - Family (2011), Fl_Q110 - modified
HEIC_Q15	When you made this decision, what was/were the reason(s)?
MF	INTERVIEWER: Show card #16 to respondent. Mark all that apply.01Reached number of children desired02Reasons related to health03Reasons related to work (career, aspirations)04Financial reasons05My age (too old/too young)06Current relationship too recent/fragile07No spouse/partner08Sterile09Sterilization10Personal choice11OtherDK, RF
Universe:	Respondents aged 18 to 49 years old who do not want any or more children.
Source:	General Social Survey - Family (2011), NIC_Q100 - modified

HEIC_Q20 What is the total number of children that you intend to have [? Please include the child you are currently expecting and those you have now./? Please include the children you have now./?]

INTERVIEWER: Please exclude step-children.

|_|_| Children (MIN: 1) (MAX: 20)

DK, RF

USETOREPOR Universe: Respondents aged 18 to 49 years old who wish to have (more) children.

Source: General Social Survey - Family (2011), FI_Q120 - modified

HEIC_Q25 When do you expect to have [another child/a child]? Is it...?

INTERVIEWER: Read categories to respondent.

- 1 In the next year
- 2 In 2 years
- 3 In 3 or more years
- 4 Uncertain/not discussed

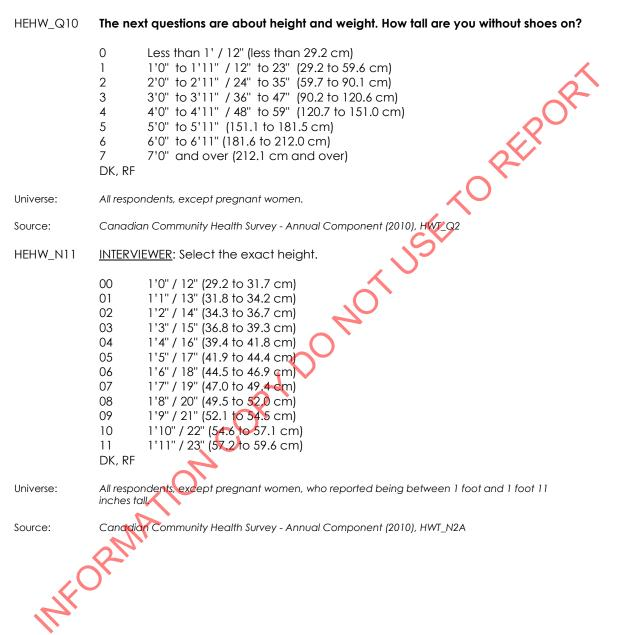
DK, RF

- Respondents aged 18 to 49 years old who wish to have (more) children. Universe:
- General Social Survey Family (2011), IAC_Q130 Source: MFORMATION

HEIC_END

Height and Weight (HEHW)

HEHW_BEG



HEHW_N12	INTERVIEWER: Select the exact height.	
	00 2'0" / 24" (59.7 to 62.1 cm) 01 2'1" / 25" (62.2 to 64.7 cm) 02 2'2" / 26" (64.8 to 67.2 cm) 03 2'3" / 27" (67.3 to 69.8 cm) 04 2'4" / 28" (69.9 to 72.3 cm) 05 2'5" / 29" (72.4 to 74.8 cm) 06 2'6" / 30" (74.9 to 77.4 cm) 07 2'7" / 31" (77.5 to 79.9 cm) 08 2'8" / 32" (80.0 to 82.5 cm) 09 2'9" / 33" (82.6 to 85.0 cm) 10 2'10" / 34" (85.1 to 87.5 cm) 11 2'11" / 35" (87.6 to 90.1 cm) DK, RF	
Universe:	All respondents, except pregnant women, who reported being between 2 feet and 2 feet 11 inches tall.	
Source:	Canadian Community Health Survey - Annual Component (2010) HWT_N2B	
HEHW_N13	INTERVIEWER: Select the exact height.	
	00 3'0" / 36" (90.2 to 92.6 cm) 01 3'1" / 37" (92.7 to 95.2 cm) 02 3'2" / 38" (95.3 to 97.7 cm) 03 3'3" / 39" (97.8 to 100.2 cm) 04 3'4" / 40" (100.3 to 102.8 cm) 05 3'5" / 41" (102.9 to 105.3 cm) 06 3'6" / 42" (105.4 to 107.9 cm) 07 3'7" / 43" (108.0 to 10.4 cm) 08 3'8" / 44" (110.5 to 112.9 cm) 09 3'9" / 45" (113.0 to 115.5 cm) 10 3'10" / 46" (115.6 to 118.0 cm) 11 3'11 / 47" (118.1 to 120.6 cm) DK, RF	
Universe:	All respondents, except pregnant women, who reported being between 3 feet and 3 feet 11 inches tall.	
Source:	Canadian Community Health Survey - Annual Component (2010), HWT_N2C	

HEHW_N14	INTERVIEWER: Select the exact height.
	00 4'0" / 48" (120.7 to 123.1 cm) 01 4'1" / 49" (123.2 to 125.6 cm) 02 4'2" / 50" (125.7 to 128.2 cm) 03 4'3" / 51" (128.3 to 130.7 cm) 04 4'4" / 52" (130.8 to 133.3 cm) 05 4'5" / 53" (133.4 to 135.8 cm) 06 4'6" / 54" (135.9 to 138.3 cm) 07 4'7" / 55" (138.4 to 140.9 cm) 08 4'8" / 56" (141.0 to 143.4 cm) 09 4'9" / 57" (143.5 to 146.0 cm) 10 4'10" / 58" (146.1 to 148.5 cm) 11 4'11" / 59" (148.6 to 151.0 cm) DK, RF F
Universe:	All respondents, except pregnant women, who reported being between 4 feet and 4 feet 11 inches tall.
Source:	Canadian Community Health Survey - Annual Component (2010), HWT_N2D
HEHW_N15	INTERVIEWER: Select the exact height.
	00 5'0" (151.1 to 153.6 cm) 01 5'1" (153.7 to 156.1 cm) 02 5'2" (156.2 to 158.7 cm) 03 5'3" (158.8 to 161.2 cm) 04 5'4" (161.3 to 163.7 cm) 05 5'5" (163.8 to 166.3 cm) 06 5'6" (166.4 to 168.8 cm) 07 5'7" (168.9 to 171.4 cm) 08 5'8" (171.5 to 173.9 cm) 09 5'9" (174.0 to 176.4 cm) 10 5'10" (176.5 to 179.0 cm) 11 5'11" (179.1 to 181.5 cm) DK, RF F
Universe:	All respondents, except pregnant women, who reported between 5 feet and 5 feet 11 inches tall.
Source:	Canadian Community Health Survey - Annual Component (2010), HWT_N2E
MFC	R

HEHW_N16	INTERVIEWER: Select the exact height.	
	00 6'0" (181.6 to 184.1 cm) 01 6'1" (184.2 to 186.6 cm) 02 6'2" (186.7 to 189.1 cm) 03 6'3" (189.2 to 191.7 cm) 04 6'4" (191.8 to 194.2 cm) 05 6'5" (194.3 to 196.8 cm) 06 6'6" (196.9 to 199.3 cm) 07 6'7" (199.4 to 201.8 cm) 08 6'8" (201.9 to 204.4 cm) 09 6'9" (204.5 to 206.9 cm) 10 6'10" (207.0 to 209.5 cm) 11 6'11" (209.6 to 212.0 cm) DK, RF E	
Universe:	All respondents, except pregnant women, who reported being between 6 feet and 6 feet 11 inches tall.	
Source:	Canadian Community Health Survey - Annual Component (2010), HWT, N2F	
HEHW_Q20	How much do you weigh?	
	INTERVIEWER: Enter amount only. _ _ Weight (MIN: 1) (MAX: 575) DK, RF	
Universe:	All respondents, except pregnant women.	
Source:	Canadian Community Health Survey - Annual Component (2010), HWT_Q3	
HEHW_N21	INTERVIEWER: Was that in pounds or kilograms? 1 Pounds 2 Kilograms (DK, RF not allowed)	
Universe:	All respondents, except pregnant women, who reported their weight.	
Source:	Canadian Community Health Survey - Annual Component (2010), HWT_N4	

HEHW_Q25 Do you consider yourself:

INTERVIEWER: Read categories to respondent.

- 1 Overweight
- 2 Underweight
- Just about right 3
- Universe:

Source:

HEHW_END

MFORMATION COPY DO NOT USE TO REPORT

Big Five Inventory - 15-Item Assessment (BFII)

BFII BEG

BFII_R01 The following questions are about how you see yourself as a person. Please choose the number which best describes how you see yourself, using a scale from 1 to 7 where 1 means "does not apply to me at all" and 7 means "applies to me perfectly".

Universe: All respondents.

REPOR New content - Lang, F.R., John, D., Lüdtke, O., Schupp, J., and Wagner, G.G. (2011). Source: "Short assessment of the Big Five: robust across survey methods except telephone interviewing." Behavior Research Methods, 43(2), pp. 548-567.

BFII_Q01 I see myself as someone who is sometimes rude to others.

INTERVIEWER: Show card #15 to respondent.

If the respondent is having difficulty understanding the term rude to others", please provide the following definition: It means a person who is not polite or who is coarse or hurtful in his speech or behaviour.

0

1	1 Does not apply to me
at all	
2	2
3	3
4	4
5	5
6	6
7	7 Applies to me perfectly
DK, RF	-OX
All respo	ndents.

Source: New content - Lang et al, 2011 (Short Assessment)

NFORMATI

Universe:

I see myself as someone who does a thorough job. BFII_Q05

INTERVIEWER: Show card #15 to respondent.

The question could apply to a paid job but also to any other types of work such as housework, volunteering, leisure activities, etc.

If the respondent is having difficulty understanding the term "does a thorough job", please provide the following definition: It means a person who pays attention to, and concerns himself with details. JUSETORER

- 1 1 Does not apply to me at all 2 2
- 3 3
- 4 4
- 5
- 5 6 6
- 7 7 Applies to me perfectly

DK, RF

- Universe: All respondents.
- Source: New content - Lang et al, 2011 (Short Assessment)

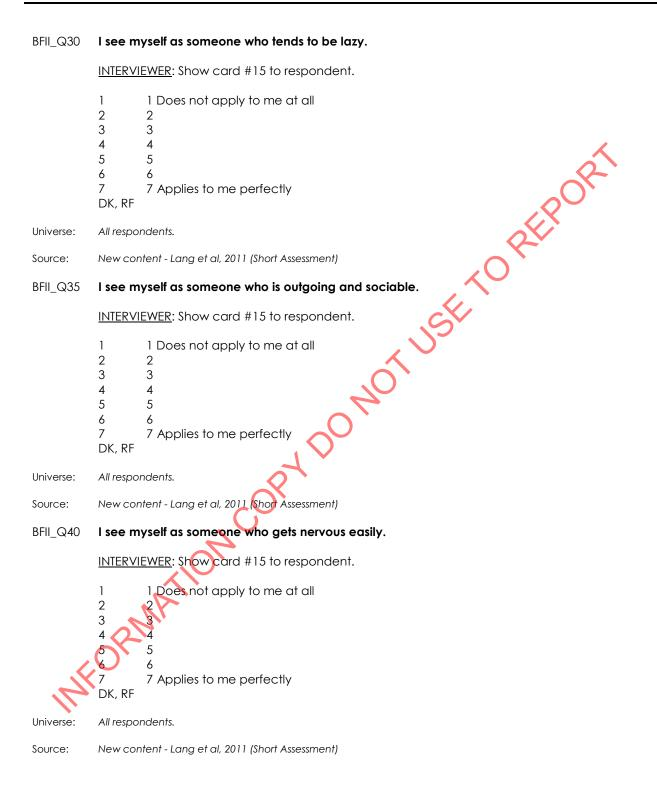
BFII Q10 I see myself as someone who is talkative.

INTERVIEWER: Show card #15 to respondent.

If the respondent is having difficulty understanding the term "talkative", please provide the following definition: If means a person who talks a lot or is unable to keep from talking or speaks abundantly and rapidly.

	1	1 Does not apply to me
	at all 2	2
	3	3
	4	4
	5	5
	6	
		7 Applies to me perfectly
	DK, RF	N
Universe:	All respo	ndents.
Source:	New cor	ntent - Lang et al, 2011 (Short Assessment)
4		

BFII_Q15	l see myself as someone who worries a lot.			
	INTERVIEWER: Show card #15 to respondent.			
	1 1 Does not apply to me at all 2 2 3 3 4 4 5 5 6 6 7 7 Applies to me perfectly DK, RF All respondents. New content - Lang et al, 2011 (Short Assessment)			
Universe:	All respondents.			
Source:	New content - Lang et al, 2011 (Short Assessment)			
BFII_Q20	I see myself as someone who is original, comes up with new ideas			
	INTERVIEWER: Show card #15 to respondent.			
	1 Does not apply to me at all 2 2 3 3 4 4 5 5 6 6 7 7 Applies to me perfectly DK, RF			
Universe:	All respondents.			
Source:	New content - Lang et al, 2011 (s hort Assessment)			
BFII_Q25	l see myself as someone who has a forgiving nature.			
	INTERVIEWER: Show card #15 to respondent.			
N	If the respondent has difficulty understanding "forgiving nature", please give the following definition: This is a person who is lenient, tolerant, who easily excuses others' faults. 1 Does not apply to me at all 2 3 3 4 4 5 5			
	6 6 7 7 Applies to me perfectly DK, RF			
Universe:	All respondents.			
Source:	New content - Lang et al, 2011 (Short Assessment)			



BFII_Q45	I see myself as someone who values artistic, aesthetic experiences.	
	INTERVIEWER: Show card #15 to respondent. A person who values "artistic, aesthetic experiences" is someone who values and/or appreciates the theatre, live music, museums, dance, or other types of cultural or artistic events.	
	1 1 Does not apply to me at all 2 2 3 3 4 4 5 5 6 6 7 7 Applies to me perfectly DK, RF Example 1	
Universe:	All respondents.	
Source:	New content - Lang et al, 2011 (Short Assessment)	
BFII_Q50	I see myself as someone who is considerate and kind to almost everyone.	
	INTERVIEWER: Show card #15 to respondent. 1 1 Does not apply to me at all 2 2 3 3 4 4 5 5 6 6 7 7 Applies to me perfectly	
	DK, RF	
Universe:	All respondents.	
Source:	New content - Lang et al, 2011 (Short Assessment)	
BFII_Q55	I see myself as someone who does things efficiently. INTERVIEWER: Show card #15 to respondent. 1 Does not apply to me at all 2 2 3 3 4 4 5 5 6 6 7 7 Applies to me perfectly DK, RF	
Universe:	All respondents.	
Source:	New content - Lang et al, 2011 (Short Assessment)	

BFII_Q60	l see myself as someone who is reserved.		
	INTERVIEWER: Show card #15 to respondent.		
	1 1 Does not apply to me at all 2 2 3 3 4 4 5 5 6 6 7 7 Applies to me perfectly DK, RF All respondents. New content - Lang et al, 2011 (Short Assessment)		
Universe:	All respondents.		
Source:	New content - Lang et al, 2011 (Short Assessment)		
BFII_Q65	I see myself as someone who is relaxed, who handles stress well.		
	INTERVIEWER: Show card #15 to respondent.		
	1 1 Does not apply to me at all 2 2 3 3 4 4 5 5 6 6 7 7 Applies to me perfectly DK, RF		
Universe:	All respondents.		
Source:	New content - Lang et al, 201 (Short Assessment)		
BFII_Q70	I see myself as someone who has an active imagination. INTERVIEWER: Show card #15 to respondent. 1 1 Does not apply to me at all 2 2 3 4 4 5 5 6 6 7 7 Applies to me perfectly DK, RF		
Universe:	All respondents.		
Source:	New content - Lang et al, 2011 (Short Assessment)		
BFII_END			

Satisfaction with Life (SASA)

SASA_BEG

- I am now going to ask about your satisfaction with certain areas of your life. Please rate SASA_R01 your feelings about them, using a scale of 0 to 10 where 0 means "Very dissatisfied" and 10 means "Very satisfied".
- Universe: All respondents.
- Canadian Household Panel Survey (2008), SSN_R01 Source:

20 NOT USE TO REPOR SASA_Q05 How do you feel about your life as a whole right now?

00 01 02 03 04 05 06 07	0 Very dissatisfied 1 2 3 4 5 6 7
	•
•.	•
	-
	•
0,	7
08	8
09	9
10	10 Very satisfied
DK, RF	

Universe: All respondents.

Source:

Harmonized content - modified

SASA_Q10 Using the same scale, how do you feel about your job?

INTERVIEWER: If the respondent has more than one job, ask for the main job. That is, the one where the respondent works the most hours.



Universe: All respondents who were employed during the reference week.

Source: Harmonized content - modified

SASA_Q15 Using the same scale, how do you feel about your <u>finances</u>?

INTERVIEWER: Refers to the respondent's satisfaction with their financial situation as a whole. This could include their personal and household income, savings and debts as well as their ability to purchase non-essential and/or luxury goods and services after essential purchases are made.

	00 01 02 03 04 05 06 07 08 09 10 DK, RF	0 Very dissatisfied 1 2 3 4 5 6 7 8 9 10 Very satisfied
Universe:	All respo	ndents.
Source:	Harmoni	zed content - modified
MF	oph	0 Very dissatisfied 10 Very satisfied Indents. zed content - modified MATION

Life Events (MELF)

MELF_BEG

- I would now like you to think about major events that may have happened in MELF_R05 your life since January [2012].
- Universe: All respondents.
- Source: Household, Income and Labour Dynamics in Australia - Self-Completion Questionnaire (2012), B23 - modified

Which of these life events have you experienced since January [2012]? MELF Q05

INTERVIEWER: Show card #24 to the respondent. Mark all that apply

- Lost a job (lay off, job loss due to a business closure or gradecline in business activities, 01
- etc.)
- 02 Major worsening in financial situation
- 03 Victim of a non-violent crime (i.e. theft, property damage)
- 04 Victim of physical violence (i.e. assault)
- 05 Serious personal injury or illness to close relative or friend (physical or mental)
- 06 Serious personal injury or illness to self (physical or mental)
- 07 Death of a close relative or friend
- 08 Death of a parent
- 09 Death of a spouse or partner
- 10 Death of a child
- 11 None of the above
- DK, RF
- Universe: All respondents.
- "Death of a parent" refers to the respondent's own parents or parents-in-law. The death of someone else's parent should Help text: be reported under "Death of a close relative or friend". "Death of a child" refers to the respondent's own biological, step, or adopted child. The death of someone else's child should be reported under "Death of a close relative or friend". "Lost a job" refers to allow job loss related to a lay off or a separation due to a business closure or decline in activities. Any separation that is voluntary should not be reported under "Lost a job". Source: New content JFORN'

MELF_END

Life Events Dates (MEED)

MEED_BEG

e e phy. iose a job MEED_Q05 In what year did [a child die/a spouse or a partner die/a parent die/a relative or friend die/you get injured or become ill/a person get injured or become ill/you experience physical

1	2012
2	2013
3	2014
DK, RF	

Universe:

Source:

MEED_END

Biography Introduction (DGBI)

DGBI_BEG

- DGBI_R05 This last section of the survey deals with your biography. That is, historical information about e newi .noid answ. .noid and .noid you. It may seem as though we touched on some of these areas earlier, but these questions refer to your whole life as opposed to the last two years[. Also, since you are new to this survey, I will need to ask you some questions that other members of your household answered in the
- Universe:

Source:

DGBI_END

Born in Canada (DGBC)

DGBC_BEG

- DGBC_Q01 Were you born in Canada?

Universe:

Source:

MFORMATION COPY DO NOT USE TO REPORT

Mother tongue (DGMT)

DGMT_BEG

DGMT_Q05 What is the language that you first learned at home in childhood and still understand?

INTERVIEWER: Mark only one.

If the respondent spontaneously mentions two languages, you can enter the second language in DGMT_Q10.

	01 English 02 French 03 Italian 04 Chinese 05 German 06 Portuguese 07 Polish 08 Ukrainian 09 Spanish 10 Dutch 11 Punjabi 12 Greek 13 Other DK, RF
Universe:	New respondents and respondents who did not respond in the last wave.
Source:	LISA (2012), DGMT_Q05
DGMT_N06	INTERVIEWER: Did the respondent mention more than 1 language?
	1 Yes 2 No (DK, RF not allowed)
Universe:	All new respondents and people who did not respond in the last wave who reported a second language first learned at home in childhood and still understood.
Source:	LISA (2012), DGMT_N06
INFO	

DGMT_Q10 What is the second language that you first learned at home in childhood and still understand?

INTERVIEWER: This question does not need to be asked unless you are not sure.

- 01 English
- French 02
- Italian 03
- 04 Chinese
- German 05
- 06 Portuguese
- 07 Polish
- Ukrainian 08
- 09 Spanish
- 10 Dutch
- 11 Punjabi
- 12 Greek
- 13 Other
- DK, RF

TO REPORT New respondents and respondents who did not respond in the lost wave who reported a second language first ndin sources Universe:

Source:

DGMT END

High School Completed (EHHS)

EHHS_BEG

- EHHS_Q05 Have you graduated from high school (secondary school) including high school equivalency?
 - 1 Yes 2 No DK, RF
- Universe: New respondents and respondents who did not respond in the last wave.

Source: LISA (2012), EHHS_Q05

EHHS_Q10 What is the highest grade of elementary, junior high, or high school that you have ever completed?

INTERVIEWER: Please read categories to respondent.

- Less than Grade 6
- 2 **Grade 6**
- 3 Grade 7-8 (Secondary 1 or 2 in Québec)
- 4 Grade 9 (Secondary 3 in Québec or Senior 1 in Manitoba)
- 5 Grade 10 13 (Secondary 4 or 5 in Québec, Senior 2, 3 or 4 in Manitoba, Level I, II or III

in Newfoundland and Labrador, OAC in Ontario) DK, RF

Universe: New respondents, respondents who did not respond in the last wave, and who did not graduate from high school.

Source: LISA (2012), EHHS_Q10

EHHS_Q15 In what province or territory were you last in high school or junior high school?

- 10 Newfoundland and Labrador
- 11 Prince Edward Island
- 12 Nova Scotia
- 13 New Brunswick
- 24 Quebec
- 35 Ontario
- 46 Manitoba
- 47 Saskatchewan
- 8 Alberta
- 8 British Columbia
- 60 Yukon 61 Northwe
- 61 Northwest Territories62 Nunavut
- 76 [U.S.A.]
- 70 [0.3.A.]77 [Outside of Canada and U.S.A.]

DK, RF

Universe: New respondents and respondents who did not respond in the last wave.

Source: LISA (2012), EHHS_Q15

EHHS_Q20 Was the high school or secondary school diploma you received a vocational diploma such as: an attestation of vocational training, diploma of vocational studies, or an attestation of vocational specialisation?

- 1 Yes 2 No DK, RF
- uted for New respondents and respondents who did not respond in the last wave and who graduated from highschool in Universe:

Source:

EHHS_END

2016-04-14

Highest Level of Education Attained (EHHL)

EHHL_BEG

EHHL_Q05 What is the highest level of schooling on this page that you have ever successfully completed?

INTERVIEWER: Show card # 17 to the respondent.

01 No formal education 02 Less than high school diploma High school diploma or equivalent 03 04 Trade/vocational certificate (includes an attestation of vocational training, diploma of vocational studies or attestation of vocational specialization offered in Quebec) Apprenticeship certificate 05 06 CEGEP diploma or certificate Non-university certificate or diploma from a college, school of nursing, technical institute 07 80 University transfer program University certificate or diploma below bachelor's degree 09 10 Bachelor's dearee University certificate above the bachelor's 11 12 First professional degree (degree in law (LL.B.), medicine (M.D.), dentistry (D.D.S., D.M.D), veterinary medicine (D.V.M.), optometry (O.D.), divinity Master's 13 14 Ph.D. 15 Education not definable by leve DK, RF New respondents and respondents who did not respond in the last wave. Universe: LISA (2012), EHHL Q05 Source: EHHL_Q10 What type of CEGEP diplome or certificate did you obtain? Was it...? INTERVIEWER: Please read categories to respondent. A pre-university college diploma usually takes 2 years to complete, if done full-time. A technical or career college diploma usually takes 3 years to complete, if done full-time. 1 A pre-university college diploma A technical or career college diploma 2 An Attestation of Collegial Studies (A.C.S.) 3 Öther Universe: New respondents and respondents who did not respond in the last wave with a CEGEP diploma or certificate as their highest level of schooling.

New content

Source

EHHL_Q15 What is the normal length of time required to complete this certificate or diploma when taken fulltime?

INTERVIEWER: Please read categories to respondent.

- 1 Less than 3 months
- 2 3 months to less than 12 months
- 3 One year
- 4 Greater than one year but less than two years
- 5 Two years
- 6 Greater than two years but less than three years
- 7 Three years or more
- DK, RF
- Universe: New respondents and respondents who did not respond in the last wave with an Apprenticeship certificate, a CEGEP diploma or certificate, or a Non-university certificate or diploma as their highest level of schooling.
- Source: LISA (2012), EHHL_Q15
- EHHL_Q20 Did you obtain this education in Canada?

1 Yes 2 No DK, RF

- Universe: New respondents and respondents who did not respond in the last wave with at least "Less than high school diploma" as the highest level of schooling.
- Source: LISA (2012), EHHL_Q20
- EHHL_Q25 What is the name of this level of education in the country in which you studied?

<u>INTERVIEWER</u>: Degrees can sometimes have different names in other countries. We wish to have the name of the degree in the country in which the respondent studied.

(250 spaces)

DK, RF

Universe:

New respondents and respondents who did not respond in the last wave who completed their highest level of education in another country.

Source: PIAAC B_S01a1

EHHL_Q30 In what country did you attain this level of education?

INTERVIEWER: In the case of "Other" country, please specify the <u>current</u> name of the country.

- 01 China (People's Republic of)
- 02 Germany
- 03 Hong Kong
- 04 India
- 05 Italy
- 06 Jamaica
- 07 Philippines
- 08 United Kingdom (e.g. England, Scotland, Wales, North Ireland)
- 09 United States
- 10 Other
- DK, RF

Universe: New respondents and respondents who did not respond in the last wave who obtained their highest level of education in another country.

Source: LISA (2012), EHHL_Q30

EHHL_Q35 Which of the following categories would best represent the field of study of this highest level of schooling? If there was more than one, please choose the one you consider most important.

INTERVIEWER: Show card # 02 to the respondent.

If there was more than one field of study associated with the one qualification, this refers to the most important.

If there was more than one qualification at this level, this refers to the most recent.

- 01 General programs
- 02 Teacher training and education science
- 03 Humanities, languages and arts
- 04 Social sciences) business and law
- 05 Science, mathematics and computing
- 06 Engineering, manufacturing and construction
- 07 Agriculture and veterinary
- 08 Health and welfare
- 09 Services

DK, RF

Universe:

New respondents and respondents who did not respond in the last wave with at least "High School diploma or equivalent" as highest level of schooling.

Source:

LISA (2012), EHHL_Q35

EHHL_Q40 More specifically, what was the main field of study or specialization of this highest level of schooling?

(250 spaces)

DK, RF

Universe: New respondents and respondents who did not respond in the last wave with at least "High School diploma or equivalent" as highest level of schooling.

Source: LISA (2012), EHHL_Q40

EHHL_Q45 What year was it when you completed your highest level of schooling?

INTERVIEWER: Enter year. If there was more than one qualification at this level, this referent to the most recent.

|_|_| Year (MIN: 1,900) (MAX: 2,014)

DK, RF

- Universe: New respondents and respondents who did not respond in the last wave excluding those with no formal education, and those with both "less than High School" as highest level of schooling and "less than grade 6" as highest grade.
- Source: LISA (2012), EHHL_Q45

EHHL_Q50 And in which month was that

01 January 02 February 03 March 04 April 05 May 06 June 07 JUly 08 August September 09 October 10

November

December

Universe:

New respondents and respondents who did not respond in the last wave, excluding those with no formal education, and those with both "less than High School" as highest level of schooling and "less than grade 6" as highest grade, and those who have completed their highest level of schooling two or more years ago.

Source: LISA (2012), EHHL_Q50

12

DK, RF

EHHL_END

Highest Level Attained Outside Canada (EHLC)

EHLC_BEG

EHLC_Q05 What is the highest level of education you attained outside of Canada?

	INTERV	IEWER: Show card #18 to respondent.
		κ.
	01	No formal education
	02	Some elementary school or elementary school
	03	Some high school
	04	High school diploma or equivalent
	05	Some trade/vocational, college, or university (no certificate/diploma or degree)
	06	Trade/vocational certificate
	07	Apprenticeship certificate
	08	Non-university certificate or diploma from a college, school of nursing, technical institute
	09	University transfer program
	10 11	University certificate or diploma below bachelor's degree
	12	Bachelor's degree
	12	University certificate above the bachelor's First professional degree (degree in law (LL.B.), medicine (M.D.), dentistry (D.D.S., D.M.D.),
		ary medicine (D.V.M.), optometry (O.D.), divinity)
	14	Master's
	15	Ph.D.
	16	Education not definable by level
	DK, RF	
	210,10	
Universe:	obtaine	pondents and respondents who aid not respond in the last wave, who were not born in Canada, and who d their highest level of education in Canada. Excludes those with no formal education, and those with both "less h School" as highest level of schooling and "less than grade 6" as highest grade.
Source:	LISA (20	12), EHLC_Q05
EHLC_Q10	In wha	t country did you attain this level of education?
	01	China (People's Republic of)
	02	Germany
	03	Hong Kong
	04	India
	05	Italy
	06	Jamaica
	07	Philippines
(08	United Kingdom (e.g. England, Scotland, Wales, North Ireland)
	09	United States
	10	Other
	DK, RF	
Universe:	and who	pondents and respondents who did not respond in the last wave, who were not born in Canada, o obtained their highest level of education in Canada. Excludes those with no formal education, and th both "less than high School" as highest level of schooling and "less than grade 6" as highest grade.

LISA (2012), EHLC_Q10 Source:

EHLC_Q15 What was the main field of study or specialization of this highest level of schooling? If there was more than one, please choose the one you consider most important.

<u>INTERVIEWER</u>: Write one response only. Respondents from a trade or journeyman program should list their area of specialization (e.g. Auto mechanics, plumbing, carpentry).

(250 spaces) averende dary ievel of the second sec DK, RF New respondents and respondents who did not respond in the last wave, who were not bemin canada, who Universe: obtained their highest level of education in Canada, and had a post secondary level of education completed Source: EHLC_END

Years of Education Completed (EHYE)

EHYE_BEG

EHYE_Q05 During your lifetime, how many years of formal education have you completed beginning with grade one and not counting repeated years at the same level?

> INTERVIEWER: If necessary, round answers off to the nearest full year. Convert any part time New respondents and respondents who did not respond in the last wave. schooling to its full time equivalent.

Hast ways Universe:

Source:

EHYE_END

Years of Work Experience (LHWX)

LHWX_BEG	
LHWX_R05	I would now like to ask you some questions about your work history.
Universe:	New respondents and respondents who did not respond in the last wave who did not have a job in the reference period or were working in a family business without pay.
Source:	New content
LHWX_Q05	Have you ever had paid work? Please include self-employment.
	INTERVIEWER: Unpaid work for family business should be excluded.
	1 Yes 2 No DK, RF
Universe:	New respondents and respondents who did not respond in the last wave who did not have a job in the reference period or were working in a family business without pay.
Help text:	- Paid work means any work for pay or profit, even for as little as one hour. Pay includes cash payments or "payment in kind" (payment in goods or services rather than money). Also counted as working for pay is anyone who receives wages for on-the-job training that involves the production of goods or services. - Self-employed: a person who works directly for himself/herself. A self-employed person may or may not have personnel.
Source:	LISA (2012), LHWX_Q05
LHWX_Q10	When you stopped working in your last paid job, what year was it?
	_ _ Years (MIN: 1,930) (MAX: 2,014) DK, RF
Universe:	New respondents and respondents who did not respond in the last wave who did not have a job in the reference period or were working in a family business without pay and who indicated having paid work in the past, but not during the reference period.
Source:	USA (2012), LHWX_Q10 - modified
LHWX_Q15	Considering all jobs you have held (both inside and outside Canada), how many years of full-time work experience do you have?
17.	_ _ Years (MIN: 0) (MAX: 95)
	DK, RF
Universe:	New respondents and respondents who did not respond in the last wave.
Source:	LISA (2012), LHWX_Q15
LHWX_END	

Aboriginal Status (DGAB)

DGAB_BEG

DGAB_Q05	Are you an aboriginal person, that is, First Nations, Métis or Inuit? First Nations includes status and non-status Indians.
	1 Yes 2 No DK, RF
Universe:	New respondents and respondents who did not respond in the last wave.
Source:	LISA (2012), DGAB_Q05
DGAB_Q10	INTERVIEWER: If the respondent has already specified the Aboriginal group(s), select the group(s) from the list below; if not, ask:
	Are you First Nations, Métis or Inuit?
	INTERVIEWER: Mark all that apply.
	The terms First Nations and North American Indian are interchangeable terms, as are Inuit and Inuk.
	1 First Nations (North American Indian) 2 Métis 3 Inuit (Inuk) DK, RF
Universe:	New respondents and respondents who did not respond in the last wave who are Aboriginal persons.
Source:	LISA (2012), DGAB_Q10
DGAB_Q15	Are you a Status Indian (Registered or Treaty) as defined by the Indian Act of Canada?
	1 Yes, Status Indian (Registered or Treaty) 2 No DK, RF
Universe:	New respondents and respondents who did not respond in the last wave who are Aboriginal persons.
Source:	LISA (2012), DGAB_Q15
DGAB_Q20	Are you a member of a First Nation/Indian Band?
	1 Yes 2 No DK, RF
Universe:	New respondents and respondents who did not respond in the last wave who are Aboriginal persons.
Source:	LISA (2012), DGAB_Q20
DGAB_END	

Population group (DGPG)

DGPG_BEG

DGPG_Q05 You may belong to one or more racial or cultural groups on the following list.

Are you ...?

INTERVIEWER: 1. Read categories to the respondent and mark up to 4 responses that apply.

2. If respondent answers "mixed" or "bi-racial", probe for specific groups and mark each one separately (e.g. White, Black, Chinese).

- 01 White
- 02 South Asian (e.g., East Indian, Pakistani, Sri Lankan)
- 03 Chinese
- 04 Black
- 05 Filipino
- 06 Latin American
- 07 Arab
- Southeast Asian (e.g., Vietnamese, Cambodian, Malaysian, Laotian) 80
- West Asian (e.g., Iranian, Afghan) 09
- 10 Korean
- 11 Japanese
- 12 Other
- DK, RF

Universe: All respondents excluding Aboriginals.

ant cor cor cor cor cor cor cor Source:

DGPG_END

Immigrant: Details (DGII)

DGII_BEG DGII_R01 Previously you told me that you were not born in Canada. Universe: New respondents and respondents who did not respond in the last wave who were not born in Canada. Source: LISA (2012), DGII_R01B DGII_Q01 In what country were you born? INTERVIEWER: Please specify the name of the country as it is currently called 01 China (People's Republic of) 02 Germany 03 Hong Kong 04 India 05 Italy 06 Jamaica 07 Philippines 80 United Kingdom (e.g. England, Scotland, Wales, North Ireland) 09 United States 10 Other DK, RF New respondents and respondents who did not respond in the last wave who were not born in Universe: Canada. LISA (2012), DGII_Q01 Source: DGII_Q05 Are you now, or have you ever been a landed immigrant in Canada? INTERVIEWER: A landed immigrant, or permanent resident, is a person who has been granted the right to live in Canada permanently by immigration authorities. 1 2 DK, RF Universe: New respondents and respondents who did not respond in the last wave who were not born in Canada. LISA (2012), DGII_Q05 Source

DGII_Q10 Under which of the following broad immigration programs did you become a landed immigrant in Canada?

INTERVIEWER: Read categories to respondent.

- 1 The refugee program
- 2 The program of re-unification with a family member already in Canada
- 3 The points system (skilled workers and professionals, investors, entrepreneurs, and
- self-employed persons) 4 Other

4 **O** DK, RF

Universe: New respondents and respondents who did not respond in the last wave who were not born in Canada and had been landed immigrants in Canada.

Source: LISA (2012), DGII_Q10

DGII_Q15 In what year did you first become a landed immigrant in Canada?

INTERVIEWER: If respondent cannot give exact year of immigration, ask for a best estimate of the year.

|_|_||| Year (MIN: 1,900) (MAX: 2,014)

DK, RF

- Universe: New respondents and respondents who did not respond in the last wave who were not born in Canada and had been landed immigrants in Canada.
- Source: LISA (2012), DGII_Q15

DGII_Q20 When you first came to Canada, were you a refugee?

1 Yes 2 No DK, RF

Universe:

New respondents and respondents who did not respond in the last wave who had ever been a landed immigrant, except those landing under "the refugee program".

Source:

LISA (2012), DGII_Q20

DGII_Q25 How old were you when you first came to Canada to live or in which year did you come? You may have first come to live in Canada on a work or study permit or as a refugee claimant.

INTERVIEWER: Select age or year.

1 Age 2 Year DK, RF

- Universe: New respondents and respondents who did not respond in the last wave who were not born in Cand
- Help text: The respondent may have first come to live in Canada on a work or study permit or by claiming refugee status. If the respondent moved to Canada more than once, enter the first year they arrived in Canada to live (excluding holiday time spent in Canada). If the respondent cannot give the exact year of arrival in Canada, ask for a best estimate of the year or age.
- Source: LISA (2012), DGII_Q25
- DGII_Q26 (How old were you when you first came to Canada to live or in which year did you come? You may have first come to live in Canada on a work or study permit or as a refugee claimant.)

INTERVIEWER: Enter age.

|_|_| Age (MIN: 0) (MAX: 95)

DK, RF

Universe: New respondents and respondents who did not respond in the last wave who were not born in Canada.

Source: LISA (2012), DGII_Q26

DGII_Q27 (How old were you when you first came to Canada to live or in which year did you come? You may have first come to live in Canada on a work or study permit or as a refugee claimant.)

INTERVIEWER: Enter year.

|_|_|_|Yeor (MIN: 1,900) (MAX: 2,014) DK, RF



wew respondents and respondents who did not respond in the last wave who were not born in Canada.

LISA (2012), DGII_Q27

DGII_Q30 In total how many years have you lived in Canada?

INTERVIEWER: If respondent has lived in Canada less than a year, then enter 1.

|_|_| Years (MIN: 1) (MAX: 95)

DK, RF

Universe: New respondents and respondents who did not respond in the last wave who were not born in Canada.

Source:

DGII_END

Background Information on the Mother (FOMB)

FOMB_BEG

FOMB_R05 The next questions are about your mother or female guardian.

Universe: New respondents and respondents who did not respond in the last wave.

Source: LISA (2012), FOMB_R05

FOMB_Q05 Was your mother or female guardian born in Canada?

<u>INTERVIEWER</u>: If there was more than one person, these questions refer to the one who was present for the longest time during childhood (0-16 years).

1 Yes 2 No DK, RF

Universe: New respondents and respondents who did not respond in the last wave

Source: LISA (2012), FOMB_Q05

FOMB_Q10 What was the highest level of education your mother or female guardian ever completed?

INTERVIEWER: Show card # 19 to the respondent.

- 1 No formal education
- 2 Less than high school
- 3 High school diploma or equivalent
- 4 Apprenticeship certificate or diploma
- 5 Trade/vocational certificate or diploma
- 6 Non-university certificate or diploma from a college, school of nursing, technical institute or other such educational institute
- 7 University certificate, diploma or degree
- DK, RF
- Universe: New respondents and respondents who did not respond in the last wave.

Source: LI

LISA (2012), FOMB_Q10

FOMB_END

Background Information on the Father (FOFB)

FOFB_BEG	
FOFB_R05	The next questions are about your father or male guardian.
Universe:	New respondents and respondents who did not respond in the last wave.
Source:	LISA (2012), FOFB_R05
FOFB_Q05	Was your father or male guardian born in Canada?
	<u>INTERVIEWER</u> : If there was more than one person, these questions refer to the one who was present for the longest time during childhood (0-16 years).
	1 Yes 2 No DK, RF
Universe:	New respondents and respondents who did not respond in the last wave.
Source:	LISA (2012), FOFB_Q05
FOFB_Q10	What was the highest level of education your father or male guardian ever completed?
	INTERVIEWER: Show card # 19 to the respondent.1No formal education2Less than high school3High school diploma or equivalent4Apprenticeship certificate or diploma5Trade/vocational certificate or diploma6Non-university certificate or diploma from a college, school of nursing,7University certificate, diploma or degreeDK, RF
Universe:	New respondents and respondents who did not respond in the last wave.
Source:	LISA (2012), FOFB_Q10
FOFB_END	SLr.

Background Information on Children (FHBI)

FHBI_BEG	
FHBI_Q05	Do you have children? Please include stepchildren and children not living in your household.
	1 Yes 2 No DK, RF
Universe:	New respondents and respondents who did not respond in the last wave.
Source:	LISA (2012), FHBI_Q05
FHBI_Q10	How many children do you have?
	_ _ Children (MIN: 1) (MAX: 25) DK, RF
Universe:	New respondents and respondents who did not respond in the last wave who have children, including stepchildren.
Source:	LISA (2012), FHBI_Q10
FHBI_Q15	How old is this child?
	_ _ Age (MIN: 0) (MAX: 100) DK, RF
Universe:	New respondents and respondents who did not respond in the last wave who have one child, including stepchildren.
Source:	LISA (2012), FHBI_Q15
FHBI_Q20	How old is your youngest child?
MFC	MIN: 0) (MAX: 100) DK, RF
Universe:	New respondents and respondents who did not respond in the last wave who have more than one child, including stepchildren.
Source:	LISA (2012), FHBI_Q20

FHBI_Q25 And how old is your oldest child?

|_|_| Age (MIN: 0) (MAX: 100)

MFORMATION COPYDONOTUSETO PERPORT

Source:

Record Linkage (ADRL)

ADRL_BEG

ADRL_R01 In order to reduce the length of the interview, and enhance the information you provided in will be use will b this study, Statistics Canada plans to combine your study information with other information we already have from the tax and pension plan systems. We may also add information from other surveys or administrative data sources. The information we obtain will be used for

Universe:

Help text:

Source:

ADRL_END

Permission to Trace (PT)

PT_BEG

- rec nouse he PT_Q01 We hope to contact you to update your information. In case there are difficulties reaching you, we would like your permission to use provincial drivers' licence files, for the sole purpose of finding your new address or telephone number. Do you give Statistics Canada permission to use these files?

Universe:

Source:

PT_END

Topical Index

Aboriginal Status (DGAB)	229
Amount of Job Flexibility (LMJF)	
Background Information on Children (FHBI)	237
Background Information on the Father (FOFB)	236
Background Information on the Mother (FOMB)	235
Big Five Inventory - 15-Item Assessment (BFII)	205
Biography Introduction (DGBI)	215
Born in Canada (DGBC)	216
Care Giving Impact on Finances and Work (CGIW)	175
Caregiving (CGSC)	168
Characteristics of Work - General (LMCW)	44
Child Care Paid (FICP)	165
Child Custody 2 - sub-block (CHCU)	160
Children not living at home (CHNH)	156
Child's Health Problems (CHHE)	161
Classification of Retirement (RECR)	92
Current common-law union (FHC0)	134
Classification of Retirement (RECR) Current common-law union (FHCO) Current Education (EDCE)	5
Current marriage (FHMU)	109
Deferred Pension Plans (FIDP) Degree Completed During the Reference Period (EDDC)	103
Degree Completed During the Reference Period (EDDC)	11
Disability (DSDS)	176
Disability (DSDS) Distance to Care Receiver (CGDI) Employee Pay (LMEP) Employer or Union Sponsored Pension Plan (LMPP)	174
Employee Pay (LMEP)	68
Employer or Union Sponsored Pension Plan (LMPP)	77
Evaluation of Retirement Standard of Living (RES)	100
Expectations about education (EDEX)	17
Extra Pay in the Last 12 Months (LMEE)	76
Factors Affecting the Timing of Retirement (REFT)	96
Factors Affecting Work After Retirement (REFW)	98
Family Origins (FOLA)	105
First common-law union (FHC1)	137
First marriage (FHM1)	115
General Skills used at Work (SKSW)	79
Health Module Introduction (HEIN)	192
Height and Weight (HEHW)	
High School Completed (EHHS)	
Highest Level Attained Outside Canada (EHLC)	
Highest Level of Education Attained (EHHL)	
Immigrant Details (DGII)	
Information on children not home (CHIH)	157
Information on Degree Completed (EDDI)	
Intentions to Have Children (HEIC)	
Job Characteristics - Employee (LMEC)	48
Job Characteristics - Self-Employed (LMSC)	
Job Educational Requirements (LMJE)	58
Job Prospects - Employed (LSEP)	
Job Search - Employed (LSES)	86
Job Search - Not working (LSUS)	26
Labour Force Status (LMA2)	
Labour Force Status Vector (LDV1)	
Labour Force Status Vector Sub-Block (LDV2)	
Labour Market Activities Minimal (LMAM)	21

Longitudinal and International Study of Adults (LISA) 2014 / LISA / CATI

Last Interview's Job - Update (LMLU)	
Last Job - Introduction (LMLI)	43
Last Job - Not Currently Working (LMLJ)	55
Life Events (MELF)	213
Life Events Dates (MEED)	214
Main Cause (DSMC)	
Main Job Introduction (LMMI)	
Mental Health (HEMH)	
Months in which care was given (CGMP)	
Mother tongue (DGMI)	
Not in Labour Force (LMNL)	
Number of hours of help provided by respondent (CGHP)	170
Number of people helped by the respondent (CGPP)	
Overtime and hours without pay per week (LMOT)	
Parental Trajectory (FCPT)	149
Pension-In-Pay (FIPP)	101
Permission to Trace (PT)	240
Planned Retirement Age (REPA)	9 <i>1</i>
Population group (DGPG)	230
Record Linkage (ADRL)	200 239
Relationship to the Primary Care Receiver (CGPP)	207
Relationship to the Primary Care Receiver (CGPR)	
School Attendence During the Beterence Beried (EDSA)	0
Second common law union (EHC2)	140
Second common-law union (FHC2) Second marriage (FHM2) Self Employed Pay (LMSP)	121
Self Employed Pay (IMSP)	121 71
Self-assessment of skills increase (LMSI)	
Self-Reported Health (HERH)	103
Sources of Funding for Postsecondary Education (EDFS)	173
Structured Job-Related Training (LMTR)	10
Support Paymonts (EISP)	144
Support Payments (FISP)	1/3
Third marriage (FHM3)	140
Unemployed and Discouraged Workers (LSUP)	120 28
Update on Parental History (FCUH)	
Years of Education Completed (EHYE)	
Years of Work Experience (LHWX)	
\sim	
N. State of the second s	
MFORMATIC	